


Sitting proudly between a premium integrated LED luminaire and a budget retrofit, the LUNA Series offers the housing, trim, and lamp look without the overhead and heat! That's right - We killed the can! Available in round, square, tilting and fixed options, LUNA offers space uniformity to best suit your building's or

The **LUNA Designer Series** offers a sleek, directional, and quiet alternative to further elevate your space. Contractors, builders, homeowners, and designers alike now have a LUNA regressed option for a more seamless design that offers a selectable CCT switch for on-site flexibility.









## TRIM COLORS\*

































## **LUNA 56 REFLECTOR COLORS**



GOLD (GL)





ROSE GOLD (RG)





GREEN (GR)

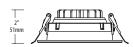




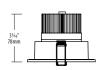


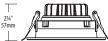


**CLASSIC** 



### **DESIGNER SERIES**









# **LUNA**™ MULTIPLES

To further enhance the industry's leading regressed gimbal, the LUNA 3.5" fixture is **WET location rated**, available in multiples of 2 or 3, and in a variety of different trim colors.





BRUSHED BRONZE (BB)\*

BLACK (BK)





OIL RUBBED BRONZE (OB)\*

WHITE (WH)





SILVER (SL)\*

BRUSHED NICKEL (BN)





# **FEATURES:**

- IC Rated
- Suitable for air handling spaces
- WET location rated
- Energy Star
- JA8-2016, TITLE 24
- Lifetime warranty
- DIM TO WARM options
- 90+ CRI
- Commercial driver option available
- Dimmable
- No housing required

# **ACCESSORIES**



NEW CONSTRUCTION MOUNTING KIT (A+B) PRE-MOUNTING PLATE (A) HANGER BARS (B)



BUTTERFLY BRACKETS (C) PRE-MOUNTING PLATE (A)



60" FLEXIBLE CONNECTOR
TO EXTEND THE DISTANCE
BETWEEN THE FIXTURE
AND DRIVER



VAPOR BARRIER



GOOF RING
PAIR WITH 3.5" OR 4"
LUNA TO FIT INTO 5"
OR 6" CUT HOLE



COMMERCIAL GRADE DRIVER 120~347V / 120~277V, 0-10V DIMMING

LUNA"   ORD	ERING GUIDE	SIZE	WATTS	COLOR TEMP.	I	DRIVER OPTIONS	CRI	TRIM FINISH
3" GIMBAL	ROUND:	RA3	- 7G -			120V DRIVER ONLY	- 90	
	SQUARE:	RA3S	- 7G -			120V DRIVER ONLY	- 90	
3.5" FIXED	FIXED ROUND:	RA35	- 12F -				- 90	
	FIXED SQUARE:	RA35S	- 12F -				- 90	
3.5" GIMBAL	SMOOTH REGRESSED ROUND:	RA35	- 12G -		-		- 90	
S	MOOTH REGRESSED SQUARE:	RA35S	- 12G -		-		- 90	
4" GIMBAL	ROUND:	RA4	- 12G -				- 90	
	SQUARE:	RA4S	- 12G -		-		- 90	
				27K : 2700 K 30K : 3000 K 35K : 3500 K 40K : 4000 K 50K : 5000 K DTW : DIM TO WAF	E: Lutron F EM: Emerg C: 120~34	k for standard 120V dri di-Lume® 1% (EcoSys eency Backup, 120~27 47V / 120~277V, 0-10 ble for 3" Gimbal	tem®)* '7V, 0-10V*	WH: WHITE BK : BLACK BN : B.NICKEL SL: SILVER
			SIZE	WATTS	COLOR TEMP.	CRI TRIM F	FINISH	REFLECTOR
LUNA 56		ROUND	): RA56			- 90		
Fits into a 5" & 6"	cut hole			20F*	Leave blank for CCT Select - 5 position (27-50K) DTW : DIM TO WAR		CK BK ICKEL GL GR RG SP SS	H: WHITE :: BLACK :: GOLD :: GREEN :: ROSE GOLD :: SPECULAR :: SEMI-SPECULAR
		SIZE	WATTS	COLOR TEMP.		ommercial driver 120- DRIVER OPTIONS	~347V / 120~27	TRIM FINISH
3.5" MULTIPLE		RA35M-2I 2 Lights RA35M-3I 3 Lights		Leave blank for CCT Select - 5 posi (27-50K) DTW : DIM TO WAR	tion <b>E</b> : Lutron I EM : Emerç	k for standard 120V dr Hi-Lume® 1% (EcoSys Jency Backup, 120~27 47V / 120~277V, 0-10	stem®) 77V, 0-10V	WH: WHITE BK: BLACK BN: B.NICKEL *BB: B.BRONZE *OB: OR.BRONZE *SL: SILVER
<b>LUNA</b> ™ DESIG	GNER SERIES				SIZE WAT	rs color temp	P. CRI	TRIM FINISH
2" FIXED				ROUND:	RA2 - 7F	-	- 90	
2 11/125				SQUARE:	RA2S - 7F	-	- 90	
						Leave blank for CCT Select - 5 position (27-50K) <b>DTW</b> : DIM TO WA	B B ARM *I *(	//H: WHITE K: BLACK N: B.NICKEL BB: B.BRONZE DB: OR.BRONZE AL: ALUMINIUM
		SIZE	WATTS	COLOR TEMP.		DRIVER OPTIONS	CRI	TRIM FINISH
3.5" GIMBAL	SHARP REGRESSED ROUND:	RA35	- 12RG -				- 90	
· <del>-</del>	SHARP REGRESSED SQUARE:	RA35S	- 12RG -				- 90	
4" GIMBAL	REGRESSED ROUND:		- 12RG -				- 90	
4 GIIVIDAL	REGRESSED SQUARE:	RA4S	- 12RG -		-		- 90	
				Leave blank for CCT Select - 5 position (27-50K <b>DTW</b> : DIM TO WA	E : Lutron EM : Emer	k for standard 120V di Hi-Lume® 1% (EcoSys gency Backup, 120~27 47V / 120~277V, 0-10	stem®) 77V, 0-10V	WH: WHITE BK: BLACK BN: B.NICKEL *BB: B.BRONZE *OB: OR.BRONZE *AL: ALUMINIUM

\*BB, OB and SL are custom orders and require a minimum of 360 units

QuickShip options are available on orders of 100 pieces or less, and will ship within 2 business days of an order being recieved. NOTE: QuickShip is only available with standard 120V driver option. Due to our continued efforts to improve our products, product specifications are subject to change without notice. Refer to liteline.com for up to date specifications.

Liteline Corporation Copyright © 2019 All rights reserved. Telephone 416.996.1856 1.866.730.7704 Fax 905.709.5255 1.888.738.9736



