## **SIEMENS**

Data sheet 3RV2011-1KA25



Circuit breaker size S00 for motor protection, CLASS 10 A-release 9...12 A N-release 163 A Spring-type terminal Standard switching capacity with transverse auxiliary switches 1 NO+1 NC

product brand name	SIRIUS	
product designation	Circuit breaker	
design of the product	For motor protection	
product type designation	3RV2	
General technical data		
size of the circuit-breaker	S00	
size of contactor can be combined company-specific	S00, S0	
product extension auxiliary switch	Yes	
power loss [W] for rated value of the current		
<ul> <li>at AC in hot operating state</li> </ul>	9.25 W	
<ul> <li>at AC in hot operating state per pole</li> </ul>	3.1 W	
insulation voltage with degree of pollution 3 at AC rated value	690 V	
surge voltage resistance rated value	6 kV	
shock resistance according to IEC 60068-2-27	25g / 11 ms	
mechanical service life (operating cycles)		
<ul> <li>of the main contacts typical</li> </ul>	100 000	
<ul> <li>of auxiliary contacts typical</li> </ul>	100 000	
electrical endurance (operating cycles) typical	100 000	
type of protection according to ATEX directive 2014/34/EU	Ex II (2) GD	
certificate of suitability according to ATEX directive 2014/34/EU	DMT 02 ATEX F 001	
reference code according to IEC 81346-2	Q	
Substance Prohibitance (Date)	10/01/2009	
SVHC substance name	Blei - 7439-92-1	
Ambient conditions		
installation altitude at height above sea level maximum	2 000 m	
ambient temperature		
<ul> <li>during operation</li> </ul>	-20 +60 °C	
<ul> <li>during storage</li> </ul>	-50 +80 °C	
during transport	-50 +80 °C	
relative humidity during operation	10 95 %	
Main circuit		
number of poles for main current circuit	3	
adjustable current response value current of the current- dependent overload release	9 12.5 A	
operating voltage		
• rated value	20 690 V	
<ul> <li>at AC-3 rated value maximum</li> </ul>	690 V	
at AC-3e rated value maximum	690 V	
operating frequency rated value	50 60 Hz	
operational current rated value	12.5 A	

operational current	40.5.4
• at AC-3 at 400 V rated value	12.5 A
at AC-3e at 400 V rated value	12.5 A
operating power	
• at AC-3	
— at 230 V rated value	3 kW
— at 400 V rated value	5.5 kW
— at 500 V rated value	7.5 kW
— at 690 V rated value	7.5 kW
• at AC-3e	
— at 230 V rated value	3 kW
— at 400 V rated value	5.5 kW
— at 500 V rated value	7.5 kW
— at 690 V rated value	7.5 kW
operating frequency	
• at AC-3 maximum	15 1/h
• at AC-3e maximum	15 1/h
Auxiliary circuit	
design of the auxiliary switch	transverse
number of NC contacts for auxiliary contacts	1
number of NO contacts for auxiliary contacts	1
number of CO contacts for auxiliary contacts	0
operational current of auxiliary contacts at AC-15	
• at 24 V	2 A
• at 120 V	0.5 A
● at 125 V	0.5 A
• at 230 V	0.5 A
operational current of auxiliary contacts at DC-13	
• at 24 V	1 A
• at 60 V	0.15 A
at 60 V  Protective and monitoring functions	0.15 A
Protective and monitoring functions	0.15 A
Protective and monitoring functions product function	
Protective and monitoring functions product function • ground fault detection	No
Protective and monitoring functions  product function  • ground fault detection  • phase failure detection	No Yes
Protective and monitoring functions  product function  • ground fault detection  • phase failure detection  trip class	No Yes CLASS 10
Protective and monitoring functions product function • ground fault detection • phase failure detection trip class design of the overload release	No Yes
Protective and monitoring functions product function • ground fault detection • phase failure detection trip class design of the overload release maximum short-circuit current breaking capacity (Icu)	No Yes CLASS 10 thermal
Protective and monitoring functions  product function	No Yes CLASS 10 thermal
Protective and monitoring functions  product function  • ground fault detection  • phase failure detection  trip class  design of the overload release  maximum short-circuit current breaking capacity (Icu)  • at AC at 240 V rated value  • at AC at 400 V rated value	No Yes CLASS 10 thermal  100 kA 100 kA
Protective and monitoring functions  product function  • ground fault detection  • phase failure detection  trip class  design of the overload release  maximum short-circuit current breaking capacity (Icu)  • at AC at 240 V rated value  • at AC at 500 V rated value  • at AC at 500 V rated value	No Yes CLASS 10 thermal  100 kA 100 kA 42 kA
Protective and monitoring functions  product function  • ground fault detection  • phase failure detection  trip class  design of the overload release  maximum short-circuit current breaking capacity (Icu)  • at AC at 240 V rated value  • at AC at 500 V rated value  • at AC at 690 V rated value	No Yes CLASS 10 thermal  100 kA 100 kA
Protective and monitoring functions  product function  • ground fault detection  • phase failure detection  trip class  design of the overload release  maximum short-circuit current breaking capacity (Icu)  • at AC at 240 V rated value  • at AC at 400 V rated value  • at AC at 500 V rated value  • at AC at 690 V rated value  operating short-circuit current breaking capacity (Ics) at AC	No Yes CLASS 10 thermal  100 kA 100 kA 42 kA 6 kA
Protective and monitoring functions  product function  • ground fault detection  • phase failure detection  trip class  design of the overload release  maximum short-circuit current breaking capacity (Icu)  • at AC at 240 V rated value  • at AC at 400 V rated value  • at AC at 500 V rated value  • at AC at 690 V rated value  operating short-circuit current breaking capacity (Ics) at AC  • at 240 V rated value	No Yes CLASS 10 thermal  100 kA 100 kA 42 kA 6 kA
Protective and monitoring functions  product function  • ground fault detection  • phase failure detection  trip class  design of the overload release  maximum short-circuit current breaking capacity (Icu)  • at AC at 240 V rated value  • at AC at 500 V rated value  • at AC at 690 V rated value  operating short-circuit current breaking capacity (Ics) at AC  • at 240 V rated value  • at 400 V rated value  • at 400 V rated value  • at 400 V rated value	No Yes CLASS 10 thermal  100 kA 100 kA 42 kA 6 kA
Protective and monitoring functions  product function  • ground fault detection  • phase failure detection  trip class  design of the overload release  maximum short-circuit current breaking capacity (Icu)  • at AC at 240 V rated value  • at AC at 500 V rated value  • at AC at 690 V rated value  operating short-circuit current breaking capacity (Ics) at AC  • at 240 V rated value  • at 400 V rated value  • at 500 V rated value  • at 500 V rated value  • at 500 V rated value	No Yes CLASS 10 thermal  100 kA 100 kA 42 kA 6 kA  100 kA 100 kA
Protective and monitoring functions  product function  • ground fault detection  • phase failure detection  trip class  design of the overload release  maximum short-circuit current breaking capacity (Icu)  • at AC at 240 V rated value  • at AC at 500 V rated value  • at AC at 690 V rated value  operating short-circuit current breaking capacity (Ics) at AC  • at 240 V rated value  • at 400 V rated value  • at 500 V rated value  • at 500 V rated value  • at 690 V rated value  • at 690 V rated value	No Yes CLASS 10 thermal  100 kA 100 kA 42 kA 6 kA  100 kA 42 kA 44 kA
product function	No Yes CLASS 10 thermal  100 kA 100 kA 42 kA 6 kA  100 kA 100 kA
Protective and monitoring functions  product function  • ground fault detection  • phase failure detection  trip class  design of the overload release  maximum short-circuit current breaking capacity (Icu)  • at AC at 240 V rated value  • at AC at 500 V rated value  • at AC at 500 V rated value  • at AC at 690 V rated value  operating short-circuit current breaking capacity (Ics) at AC  • at 240 V rated value  • at 400 V rated value  • at 500 V rated value  • at 690 V rated value  • at 690 V rated value  • at 690 V rated value  response value current of instantaneous short-circuit trip unit  UL/CSA ratings	No Yes CLASS 10 thermal  100 kA 100 kA 42 kA 6 kA  100 kA 42 kA 44 kA
product function	No Yes CLASS 10 thermal  100 kA 100 kA 42 kA 6 kA  100 kA 100 kA 42 kA 100 kA
Protective and monitoring functions  product function  • ground fault detection  • phase failure detection  trip class  design of the overload release  maximum short-circuit current breaking capacity (Icu)  • at AC at 240 V rated value  • at AC at 500 V rated value  • at AC at 500 V rated value  • at AC at 690 V rated value  operating short-circuit current breaking capacity (Ics) at AC  • at 240 V rated value  • at 400 V rated value  • at 500 V rated value  • at 690 V rated value  • at 690 V rated value  • at 690 V rated value  response value current of instantaneous short-circuit trip unit  UL/CSA ratings	No Yes CLASS 10 thermal  100 kA 100 kA 42 kA 6 kA  100 kA 100 kA 100 kA 101 kA 100 kA 100 kA 100 kA 100 kA
Protective and monitoring functions product function	No Yes CLASS 10 thermal  100 kA 100 kA 42 kA 6 kA  100 kA 100 kA 42 kA 100 kA
Protective and monitoring functions  product function  • ground fault detection  • phase failure detection  trip class  design of the overload release  maximum short-circuit current breaking capacity (Icu)  • at AC at 240 V rated value  • at AC at 500 V rated value  • at AC at 690 V rated value  operating short-circuit current breaking capacity (Ics) at AC  • at 240 V rated value  • at 400 V rated value  • at 500 V rated value  • at 690 V rated value  response value current of instantaneous short-circuit trip unit  UL/CSA ratings  full-load current (FLA) for 3-phase AC motor  • at 480 V rated value	No Yes CLASS 10 thermal  100 kA 100 kA 42 kA 6 kA  100 kA 100 kA 100 kA 100 A 100 A 100 A 100 A
Protective and monitoring functions product function	No Yes CLASS 10 thermal  100 kA 100 kA 42 kA 6 kA  100 kA 100 kA 100 kA 101 kA 100 kA 100 kA 100 kA 100 kA
Protective and monitoring functions  product function  • ground fault detection  • phase failure detection  trip class  design of the overload release  maximum short-circuit current breaking capacity (Icu)  • at AC at 240 V rated value  • at AC at 500 V rated value  • at AC at 690 V rated value  • at AC at 690 V rated value  operating short-circuit current breaking capacity (Ics) at AC  • at 240 V rated value  • at 400 V rated value  • at 500 V rated value  • at 690 V rated value  response value current of instantaneous short-circuit trip unit  UL/CSA ratings  full-load current (FLA) for 3-phase AC motor  • at 480 V rated value  • at 600 V rated value  vielded mechanical performance [hp]	No Yes CLASS 10 thermal  100 kA 100 kA 42 kA 6 kA  100 kA 100 kA 100 kA 101 kA 100 kA 100 kA 100 kA 100 kA
Protective and monitoring functions  product function  • ground fault detection  • phase failure detection  trip class  design of the overload release  maximum short-circuit current breaking capacity (Icu)  • at AC at 240 V rated value  • at AC at 500 V rated value  • at AC at 500 V rated value  • at AC at 690 V rated value  operating short-circuit current breaking capacity (Ics) at AC  • at 240 V rated value  • at 400 V rated value  • at 500 V rated value  • at 690 V rated value  response value current of instantaneous short-circuit trip unit  UL/CSA ratings  full-load current (FLA) for 3-phase AC motor  • at 480 V rated value  • at 600 V rated value  • at 600 V rated value  • at 600 V rated value  vielded mechanical performance [hp]  • for single-phase AC motor	No Yes CLASS 10 thermal  100 kA 100 kA 42 kA 6 kA  100 kA 100 kA 100 kA 100 kA 100 kA 100 kA 12.5 A
Protective and monitoring functions  product function  • ground fault detection  • phase failure detection  trip class  design of the overload release  maximum short-circuit current breaking capacity (Icu)  • at AC at 240 V rated value  • at AC at 500 V rated value  • at AC at 690 V rated value  operating short-circuit current breaking capacity (Ics) at AC  • at 240 V rated value  • at 400 V rated value  • at 500 V rated value  • at 690 V rated value  response value current of instantaneous short-circuit trip unit  UL/CSA ratings  full-load current (FLA) for 3-phase AC motor  • at 480 V rated value  • at 600 V rated value  • at 600 V rated value  • at 600 V rated value  of the for single-phase AC motor  — at 110/120 V rated value	No Yes CLASS 10 thermal  100 kA 100 kA 42 kA 6 kA  100 kA 100 kA 42 kA 44 kA 163 A
Protective and monitoring functions product function	No Yes CLASS 10 thermal  100 kA 100 kA 42 kA 6 kA  100 kA 100 kA 42 kA 44 kA 163 A
product function	No Yes CLASS 10 thermal  100 kA 100 kA 42 kA 6 kA  100 kA 42 kA 44 kA 163 A  12.5 A 12.5 A 12.5 A
product function	No Yes CLASS 10 thermal  100 kA 100 kA 42 kA 6 kA  100 kA 42 kA 4 kA 163 A  12.5 A 12.5 A 12.5 A  0.5 hp 2 hp
Protective and monitoring functions  product function	No Yes CLASS 10 thermal  100 kA 100 kA 42 kA 6 kA  100 kA 42 kA 42 kA 4 kA 163 A  12.5 A 12.5 A 12.5 A

contact rating of auxiliary contacts according to UL	C300 / R300
Short-circuit protection	
	Voc
product function short circuit protection	Yes
design of the short-circuit trip	magnetic
design of the fuse link	5
for short-circuit protection of the auxiliary switch required	Fuse gL/gG: 10 A, miniature circuit breaker C 6 A (short-circuit current lk < 400 A)
design of the fuse link for IT network for short-circuit protection of the main circuit	
• at 400 V	gL/gG 63 A
● at 500 V	gL/gG 50 A
• at 690 V	gL/gG 40 A
Installation/ mounting/ dimensions	
mounting position	any
fastening method	screw and snap-on mounting onto 35 mm DIN rail according to DIN EN 60715
height	106 mm
width	45 mm
depth	97 mm
required spacing	
with side-by-side mounting at the side	0 mm
• for grounded parts at 400 V	
— downwards	30 mm
— upwards	30 mm
— at the side	9 mm
• for live parts at 400 V	
— downwards	30 mm
— upwards	30 mm
— at the side	9 mm
• for grounded parts at 500 V	9 111111
	30 mm
— downwards	30 mm
— upwards	
— at the side	9 mm
• for live parts at 500 V	
— downwards	30 mm
— upwards	30 mm
— at the side	9 mm
<ul> <li>for grounded parts at 690 V</li> </ul>	
— downwards	50 mm
— upwards	50 mm
— backwards	0 mm
— at the side	30 mm
— forwards	0 mm
● for live parts at 690 V	
— downwards	50 mm
— upwards	50 mm
— backwards	0 mm
— at the side	30 mm
— forwards	0 mm
Connections/ Terminals	
type of electrical connection	
for main current circuit	spring-loaded terminals
for auxiliary and control circuit	spring-loaded terminals
arrangement of electrical connectors for main current circuit	Top and bottom
type of connectable conductor cross-sections	
• for main contacts	
— solid or stranded	2x (0,5 4 mm²)
Solid of stranded     finely stranded with core end processing	2x (0,5 4 mm²) 2x (0.5 2.5 mm²)
— finely stranded without core end processing	2x (0.5 2.5 mm²)
for AWG cables for main contacts	2x (20 12)
type of connectable conductor cross-sections	

<ul> <li>for auxiliary contacts</li> </ul>	
<ul><li>— solid or stranded</li></ul>	2x (0.5 2.5 mm²)
<ul> <li>finely stranded with core end processing</li> </ul>	2x (0.5 1.5 mm²)
<ul> <li>finely stranded without core end processing</li> </ul>	2x (0.5 1.5 mm²)
<ul> <li>for AWG cables for auxiliary contacts</li> </ul>	2x (20 14)
design of screwdriver shaft	Diameter 3 mm
size of the screwdriver tip	3,0 x 0,5 mm
Safety related data	
B10 value	
<ul> <li>with high demand rate according to SN 31920</li> </ul>	5 000
proportion of dangerous failures	
<ul> <li>with low demand rate according to SN 31920</li> </ul>	50 %
<ul> <li>with high demand rate according to SN 31920</li> </ul>	50 %
failure rate [FIT]	
<ul> <li>with low demand rate according to SN 31920</li> </ul>	50 FIT
T1 value for proof test interval or service life according to IEC 61508	10 a
protection class IP on the front according to IEC 60529	IP20
touch protection on the front according to IEC 60529	finger-safe, for vertical contact from the front
display version for switching status	Handle
Approvals Certificates	

General Product Approval

Confirmation



<u>KC</u>





For use in hazard-

ous locations

For use in hazardous locations

**Declaration of Conformity** 

**Test Certificates** 

Marine / Shipping







Special Test Certificate

Type Test Certificates/Test Report



Marine / Shipping











Household and similar appliances

other

other

Railway

Environment

Confirmation



Confirmation

Vibration and Shock

Environmental Confirmations

## Further informatior

Siemens has decided to exit the Russian market (see here).

https://press.siemens.com/global/en/pressrelease/siemens-wind-down-russian-business

Siemens is working on the renewal of the current EAC certificates.

Please contact your local Siemens office on the status of validity of the EAC certification if you intend to import or offer to supply these products to an EAC relevant market (other than the sanctioned EAEU member states Russia or Belarus).

Information on the packaging

https://support.industry.siemens.com/cs/ww/en/view/109813875

Information- and Downloadcenter (Catalogs, Brochures,...)

https://www.siemens.com/ic10

Industry Mall (Online ordering system)

https://mall.industry.siemens.com/mall/en/en/Catalog/product?mlfb=3RV2011-1KA25

Cax online generator

http://support.automation.siemens.com/WW/CAXorder/default.aspx?lang=en&mlfb=3RV2011-1KA25

Service&Support (Manuals, Certificates, Characteristics, FAQs,...) https://support.industry.siemens.com/cs/ww/en/ps/3RV2011-1KA25

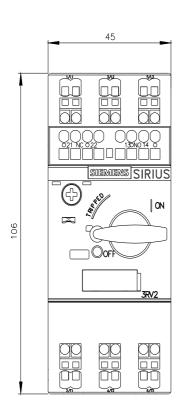
Image database (product images, 2D dimension drawings, 3D models, device circuit diagrams, EPLAN macros, ...) <a href="http://www.automation.siemens.com/bilddb/cax\_de.aspx?mlfb=3RV2011-1KA25&lang=en">http://www.automation.siemens.com/bilddb/cax\_de.aspx?mlfb=3RV2011-1KA25&lang=en</a>

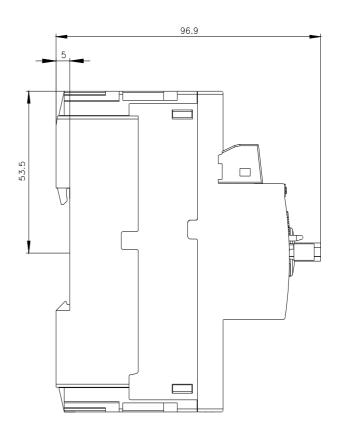
Characteristic: Tripping characteristics, I²t, Let-through current

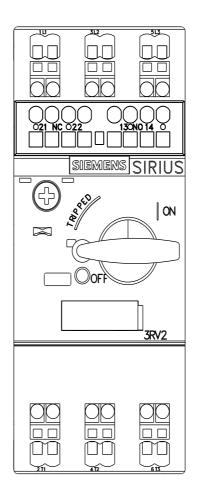
https://support.industry.siemens.com/cs/ww/en/ps/3RV2011-1KA25/char

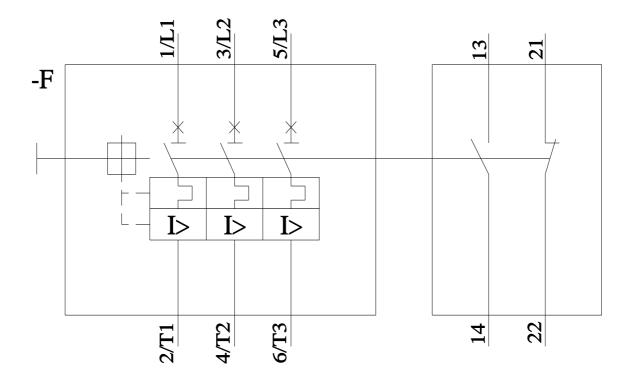
Further characteristics (e.g. electrical endurance, switching frequency)

http://www.automation.siemens.com/bilddb/index.aspx?view=Search&mlfb=3RV2011-1KA25&objecttype=14&gridview=view1









last modified: 8/29/2023 🖸