# HUBBELL Marine Products

666


1258316

-



5

FV-TUNA.COM



Regarding the Cover Photo - We would like to thank Captain Dave Carraro and long-time mate Sandro Maniaci of the FV-Tuna.com from the series Wicked Tuna on National Geographic Channel. It was a pleasure working with Captain Dave and Sandro, as well as the good people at S.W. Boatworks and Kramp Electronics with the installation of Hubbell Marine Shore Power Products, Hubbell/Burndy Wire Terminals and Hubbell Lighting Products.



### Marine Products NEC<sup>®</sup> Receptacle Code Compliance and General Information



### Tamper-Resistant



### Tamper-Resistant Duplex Receptacles

Comply with NEC<sup>®</sup> 406.12 Comply with NEC<sup>®</sup> 210.52

All 125V, 15A and 20A receptacles shall be listed tamper-resistant receptacles per NEC<sup>®</sup> Article 406.12, "Tamper-Resistant Receptacles in Dwelling Units".

### Weather Resistant Duplex Receptacles

Comply with NEC® 406.9

All 125V and 250V, 15A and 20A receptacles shall be listed as weather resistant type per NEC<sup>®</sup> Article 406.9, "Receptacles in Damp and Wet Locations".



### Weather Resistant





Interior



Exterior

### What Do These Code Requirements Mean?

These symbols appear in this catalog for easy identification.

### Tamper-Resistant (TR)

receptacles incorporate internal mechanisms to limit access to energized internal components.

This new TR requirement is mandatory for use in dwelling unit outlets. There are also many other applications where the use of TR receptacles can provide an additional level of electrical safety.

### Weather Resistant (WR)

receptacles installed outdoors and in other wet and damp locations are subject to more demanding temperature variations, direct sunlight and unusual mechanical abuse than those in a typical dry environment. Hubbell's WR receptacles are designed to withstand these environments and conditions.



Washdown Areas



Marinas/Docks

### Industrial and Commercial Wiring Devices and Systems Residential Products Kellems Wire Management Products

Marine Products



#### National Electrical Manufacturers Association

NEMA promotes the competitiveness of its member companies by providing a forum for the development of technical standards that are in the best interests of the industry and the users of its products.



NEC® is a registered trademark of the The National Electrical Code.

National Association of Electrical Distributors

Since 1908, NAED has served as the trade association for the electrical distribution industry. To be an NAED associate member, your company must be a manufacturer or valueadded reseller.



Hazardous Substances

The RoHS Directive stands for "the restriction of the use of certain hazardous substances in electrical and electronic equipment".



#### International Organization for Standardization

ISO (International Organization for Standardization) is the world's largest developer and publisher of International Standards.

# Marine Products Table of Contents



30, 50, 100 & 200 Amp Cable Sets and Devices

### Marine Adapters



Marine Isolation Transformers



Product	Page
New Marine Products	2
Ship-to-Shore Selection Guide	4
ELCI Interface Solutions	7
Ship-to-Shore Cable Sets and Devices	
30A Twist-Lock®	9
50A Twist-Lock®	14
100A Pin and Sleeve	19
200A Pin and Sleeve	23
Internationally Rated	
Pin and Sleeve Devices	24
Twist-Lock <sup>®</sup> Devices	25
Adapters	
Intelligent Y Adapters	26
Adapter Selection Guide	28
Molded Straight and Y Adapters	29
Marine Isolation Transformers	
Features and Benefits	30
Isolation Transformers	31
Product Dimensions	31
Telephone and Cable TV Devices	32

Product	Page
30A 28V DC Rated	34
12V DC Rated Switches	35
15A Twist-Lock® and Straight Blade Devices	36
20A Twist-Lock <sup>®</sup> and Straight Blade Devices	38
Circuit Testers	40
USB Charger Receptacles	41
GFCI and Portable Ground Fault Circuit Interrupters	42
Inside the Boat	
Receptacles	43
Switches and Weatherproof Switch Plates	44
Wallplates	45
Communication Frames and Connectors	46
Boatyard Accessory Items	
Non-Metallic While-In-Use Weatherproof Covers	47
Stainless Steel Lift Covers	48
Marine Grade Lift Covers	49
Marine Grade Dockside Boxes and Covers	50
Lighting Fixtures and Cord Connectors	51
Codes and Specifications	52
Catalog Number Index	53

www.hubbell.com/wiringdevice-kellems/en/hubbell-marine

HUBBELL<sup>®</sup> Marine Electrical Products



# •

### Hubbell Marine 100 Amp Pin & Sleeve

The Best Just Got Better.... .....Page 20

Hubbell Marine was the first to offer 100 amp marine grade devices that are considered second to none. Hubbell developed the standard for 100 amp pin and sleeve devices with the National Electric Code and the American Boat and Yacht Council.

### 100 Amp Pin and Sleeve Devices **Improved Features:**

- UL Type 4X and IP69k Rated
- Compact and durable cap hinge is fully shrouded and protected
- VO flammability rating
- UV stabilized, impact resistant and chemical resistant housing to withstand the harshest environments



Hubbell Marine Isolation Transformers Constant Clean Safe Power .....

- Protects sensitive equipment on board from fluctuating or low voltage
- Converts various dockside power, such as 208 volt systems to the 120/240 volts needed on board
- Greatly reduces the possibility of stray current from your boat from leaking into the water, known as Electrical Shock Drowning (ESD)







### **Available Options:**

15 kVA and 25 kVA Models 60 Hz and 50/60 Hz Models 12.5% Auto-Boost White Powder Coated Steel Housing (Non-Boost Only) #316 Stainless Steel Housing (with and without Auto-Boost)

.....Page 30

### Additional Features

- Compact Size and Weight
- Two Full Current-Carrying Shields
- Vibration Resistant
- Exceeds ABYC's 4000 Volt HIPOT Test
- Full Capacity Taps = 1:1 Voltage Ratio



Standard White Powder

Coated Steel Housing

### USB Charger Receptacles with Type-C Charge Faster with Hubbell .....

The smaller size USB Type-C connection will replace the traditional larger Type A connection

Now, with 5 amps of fast charging power Available in standard tamper-resistant version and in weather resistant versions.

USB Type-C connection is:

- Smaller, 24 pin configuration
- More robust for reliable connection
- Quicker, simply plug in your cord

Tvpe-C



.Page 41

Type A&C

Tvpe A





Extra Heavy Duty **Corrosion Resistant** 

### New Hubbell Weather Resistant and Extra Heavy Duty Corrosion Resistant Ground Fault Receptacles ...... Page 42 **Ground Fault Receptacle Features:**

Hubbell's Weather Resistant offering:

- Meets NEC requirements for weather resistant, UV and corrosion resistance for harsh and damp locations
- Protects against line and load reversal

Extra heavy duty ground fault receptacles are designed to withstand the most demanding environments and applications:

- Nickel plated face contacts, mounting strap and terminals
- Stainless steel hardware
- Tamper and weather resistant make this the only corrosion resistant ground fault receptacle available

### Stainless Steel Weatherproof and Watertight Flip Covers

Flip Cover Features ......Page 48

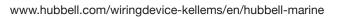
- Heavy duty #316 stainless steel covers provide superior corrosion resistance while maintaining their smooth, polished finish
- Available in rain-tight or watertight, duplex and GFCI versions
- Horizontal or vertical mounting positions
- UL and cUL listed







Weather Resistant



### Marine Products Ship-to-Shore Selection Chart - Boatside

Ship-to-Shore Sel	ection Chart - Bo	atside		
30A 125V AC 2 Pole 3 Wire				
Pages 8 to 12	HBL303NM	HBL303SS	HBL26CM13	HBL60CM33 HBL60CM33W
50A 125V AC 2 Pole 3 Wire Pages 13 to 15	HBL503NM	HBL503SS	HBL63CM60	HBL77CM15 HBL77CM15W
50A 125/250V AC 3 Pole 4 Wire Pages 16 and 17	HBL504NM	HBL504SS	HBL63CM64	HBL77CM15 HBL77CM15W
100A 125/250V AC 3 Pole 4 Wire				
Pages 18 to 20		M4100B12R	M4100C12R	
100A 3ØY 4 Pole 5 Wire Page 21 120/208V AC 277/480V AC		M5100B9R M5100B7R	M5100C9R M5100C7R	
200A 600V AC/250V DC 50-400 Hertz 4 Pole 5 Wire Pages 22 and 23		M5200BS1R	M5200CS1R	
Portable Telephone and Cable TV Devices	HBLPHTVNM		BLTVSS PH6624	PH7440

HUBBELL<sup>®</sup> Marine Electrical Products

www.hubbell.com/wiringdevice-kellems/en/hubbell-marine

## Marine Products Ship-to-Shore Selection Chart - Dockside



www.hubbell.com/wiringdevice-kellems/en/hubbell-marine

HUBBELL<sup>®</sup> Marine Electrical Products

### **ELCI Interface Solutions**

### **ABYC Code Requirements**

Hubbell Marine Electrical continues its tradition of innovation by developing a simple, flexible method of adapting a variety of ELCI Sensors and Breakers to our traditional Stainless Steel and Non-Metallic Shore Power Inlet Housings.

Effective July 31, 2012, ABYC, E-11.11.1 requires that "An Equipment Leakage Circuit Interrupter (ELCI) shall be installed with or in addition to the main shore power disconnect circuit breaker(s) or at the additional over current protection as required by E-11.10.2.8.3, whichever is closer to the shore power connection".

Note: A faulty electrical connection at the dock or on a boat could result in stray electrical current in the water. Such stray current in Electrical Shock Drowning (ESD).

Hubbell's family of ELCI adaptive Shore Power Inlet Kits provide a simple, flexible, low-cost solution.

### **Kits Contain:**

- Hubbell Shore Power Inlet
- Matching Shore Power Inlet Housing(s)
- Mounting Adapter Plate(s) for use with various ELCI Sensors and ELCI Breakers (not provided)
- Stainless Steel Hardware



An Equipment Leakage Circuit Interrupter (ELCI) provides 30mA ground fault protection for the entire AC shore power system beyond the ELCI









# Marine Products ELCI Interface Solutions

30 Amp and 50 Amp

### **ELCI Interface Solutions**

### Hubbell ELCI Adapter Kits for North Shore Safety, Ltd<sup>®</sup> PGFM Series (ELCI Marine) Sensing Module and Sensata Technologies<sup>®</sup> ELCI Breakers



Note: North Shore Safety's Sensor and Sensata Technologies Circuit Breakers (not provided) are separate devices each requiring their own blank shore power inlet interface.

Marine Products **30 Amp, 125 Volt Cable Set** <sup>2 Pole, 3 Wire</sup>

### **30A Ship-to-Shore Devices**

### 30 Amp Cable Sets

- Bright, durable, LED (green) indicates "Power-ON"
- High intensity LED is visible-even in bright sunlight
- Totally molded design for superior waterproofing and durability
- Exclusive copper crimp barrel terminations for tighter connections and longer life
- Marine UL and cUL Listed

Note: Cable sets must be fully extended before using.

### **Features and Benefits**



### Housing Design

- New improved ergonomic styling
- Line-up notches to indicate:
- Locked UnlockedArrow indicating lock or unlock position
- Available in yellow or white colors



#### Interior Design

 Molded design totally encased in solid PVC material, for superior waterproofing and durability

L)US LISTED

 Locking ring assures proper alignment of connector to inlet for complete contact and waterproofing; prevents accidental disengagement



Safety

Bright green LED indicates
"Power-ON"



### **Interior Design**

- Strain relief bull ring protects against stress and strain on the conductors caused by boat movement, crew traffic and rough handling
- Exclusive copper crimp barrel termination provides protection against internal overheating as well as additional strain relief



### Cord Flexibility

- Molded flexneck adds life to cable set by helping to prevent right-angle cable damage and pullout
- Jute fillers inside jacket for maximum cable flexibility; Hubbell cable coils neater, lighter and lays flatter; particularly in colder climates



### **Cable Set Options**

- Available in 50, 35 and 25 foot lengths
- Available with or without LED
- Available in UV resistant yellow or white
- Marine UL and cUL Listed

### Marine Products 30 Amp, 125 Volt Twist-Lock<sup>®</sup> Devices

2 Pole, 3 Wire

### **30A Ship-to-Shore Devices**

### 30 Amp Cable Sets and Bulk Cable

Our 30A 125V cable set is packed with high performance details from end to end that make a real difference. Completely factory pre-wired with molded-on devices. Designed to coil easily and lay flat.



0

30A 125V NEMA L5-30R UL/CSA

**IP55** 

(Boatside)





Description	Catalog Number
Yellow 50 ft. (15.2m) vinyl jacketed shore power cable set. #10 AWG is factory pre-wired with molded-on devices. Connector end has non-metallic threaded sealing ring which makes inlet/connector interface watertight.	HBL61CM08
Same as HBL61CM08 except 35 ft. (10.7m) in length.	HBL61CM05
Same as HBL61CM08 except 25 ft. (7.6m) in length.	HBL61CM03
Same as HBL61CM08 except in white in color.	HBL61CM08W
Same as HBL61CM05 except in white in color.	HBL61CM05W
Same as HBL61CM03 except in white in color.	HBL61CM03W

Note: See page 8 for features and benefits.

### 30A Cable Sets with LED "Power-ON" Indicator

Description	Catalog Number
Yellow 50 ft. (15.2m) vinyl jacketed shore power cable set. #10 AWG is factory pre-wired with molded-on devices. Connector end has non-metallic threaded sealing ring which makes inlet/connector interface watertight.	HBL61CM08LED
Same as HBL61CM08LED except 35 ft. (10.7m) in length.	HBL61CM05LED
Same as HBL61CM08LED except 25 ft. (7.6m) in length.	HBL61CM03LED
Same as HBL61CM08LED except in white in color.	HBL61CM08WLED
Same as HBL61CM05LED except in white in color.	HBL61CM05WLED
Same as HBL61CM03LED except in white in color.	HBL61CM03WLED

Note: See page 8 for features and benefits.

YC310250
WC310280
RPL30P*



HBL61CM08W HBL61CM05W



HBL61CM08LED HBL61CM05LED HBL61CM03LED



YC310250



RPL30P



### Marine Products 30 Amp, 125 Volt Twist-Lock<sup>®</sup> Devices 2 Pole. 3 Wire

### **30A Ship-to-Shore Devices**

### 30 Amp 125 Volt Shore Power Inlets and Outlet

Traditional, stainless steel shore power inlet has easy-to-wire terminations. Interior is transparent for quick and easy visual inspection. Interior is shielded from the elements by a gasketed, self-closing cover, watertight when cover is screwed in place. Mounting holes are 2.38 in. (60.3) on centers. Mounting screws and gasket included. Protective rear enclosure/ strain relief also included.


- Friction tight self-closing cover assures the interior is shielded from the elements when the inlet is not in use
- Neoprene gasket on underside of cover. For sealing when the cover is closed
- Mirror stainless steel finish for superior appearance

### **Features and Benefits**



### Housing Design

- Base and cover are #316 type stainless steel for strength and corrosion resistance
- Threaded base for making a watertight seal; when in use, it mates to the threaded ring of the weatherproof cover on the connector body; when not in use, it mates to the threaded cover



### Interior Design

- Contact blades are nickel plated brass for corrosion resistance
- Mounting holes are 2.38 in. (60.3) on center
- Polycarbonate interior has superior heat resistance





### **Terminations**

- Easy-to-wire interior is transparent for quick, visual inspection of terminations
- #SR3050 protective rear enclosure cap attaches to contact carrier with 3 screws



30A 125V Twist-Lock <sup>®</sup> Devices	30A 125V NEMA L5-30R UL/CSA
Description	Catalog Number
Stylized UV resistant non-metallic shore power inlet has white Centrex <sup>®</sup> cover which makes unit weatherproof when completely closed. Interior has easy-to-wire terminations and is transparent for quick and easy visual inspection. Mounting holes are 2.38 in. (60.3) on centers and match existing mounting patterns. Mounting screws and gasket included. Protective rear enclosure/strain relief also included. <b>IP55 SUITABILITY.</b>	HBL303NM
Traditional, stainless steel shore power inlet has easy-to-wire terminations. Interior is transparent for quick and easy visual inspection. Interior is shielded from the elements by a gasketed, self-closing cover, watertight when cover is screwed in place. Mounting holes are 2.38 in. (60.3) on centers. Mounting screws and gasket included. Protective rear enclosure/ strain relief also included. <b>IP56 SUITABILITY.</b>	HBL303SS
Traditional stainless steel inlet housing; blank for attaching a circuit breaker (not included). Mounting hardware for Carling series breakers included. <b>IP56 suitability.</b>	HBLCBISS
Stylized non-metallic inlet housing; blank for attaching a circuit breaker (not included). Mounting hardware for Carling series breakers included. <b>IP55 suitability.</b>	HBLCBINM
Protective rear cover. Fits all 30A shore power inlets. Secures to back of inlets with three screws which are provided.	SR3050*
Replacement interior for HBL303SS and 60CM61 shore power inlets.	HBL303INT
Traditional stainless steel power outlet has gasketed, self-closing cover, watertight when cover is screwed in place. Mounting holes are 2.38 in. (60.3) on centers. Mounting screws and gasket included. <b>IP56 SUITABILITY.</b>	HBL303SSO
Nickel plated brass adapter plate for mounting 30A traditional style shore power inlets and outlets to FS/FD box.	HBL60CM75
Note: *Not UL Listed or CSA Certified.	
Centrex <sup>®</sup> is a registered trademark of LANXESS Corporation.	

#### HBL303NM



HBLCBISS



HBLCBINM



HBL303SSO

HUBBELL<sup>®</sup> Marine Electrical Products





### Marine Products 30 Amp, 125 Volt Twist-Lock<sup>®</sup> Devices 2 Pole, 3 Wire

Yellow Insulgrip<sup>®</sup> plug has rugged nylon housing and cord grip with range of .36–.93 in.

(9-24) that utilizes a unique offset jaws arrangement to provide secure strain relief.

Yellow Insulgrip connector body has rugged nylon housing and cord grip with range

of .36-.93 in. (9-24) that utilizes a unique offset jaws arrangement to provide secure

Yellow single receptacle has Rynite® body and abuse resistant nylon face.

### **30A Ship-to-Shore Devices**

Description

strain relief.

IP20 SUITABILITY.

IP20 SUITABILITY.

30A 125V Twist-Lock® Devices

G P	
G	
30A 125V	
NEMA L5-30R	

Catalog Number

HBL26CM11

HBL26CM13

HBL26CM10







HBL26CM13



HBL26CM10



HBL60CM31





HBL60CM32

<b>Boots and V</b>	Veather	proof P	lates

Description	Catalog Number
Yellow Seal-Tite <sup>®</sup> cover for weatherproofing HBL26CM11 plugs. IP44 suтавiLity. Note: Fits Insulgrip devices only.	HBL60CM31+
White Seal-Tite cover for weatherproofing HBL26CM11 plugs. IP44 suitability. Note: Fits Insulgrip devices only.	HBL60CM31W+
Yellow Seal-Tite cover for weatherproofing HBL26CM13 connector bodies when used with shore power inlets. Threaded sealing ring makes connection watertight. Also for weatherproofing HBL26CM11 plug when used with HBL303SSO power outlet. IP56 suitability. Note: Fits Insulgrip devices only.	HBL60CM33+
White Seal-Tite cover for weatherproofing HBL26CM13 connector body when used with shore power inlets. Threaded sealing ring makes connection watertight. Also for weatherproofing HBL26CM11 plug when used with HBL303SSO power outlet. <b>P56 suitability.</b> Note: Fits Insulgrip devices only.	HBL60CM33W+
Yellow Seal-Tite cover for weatherproofing HBL26CM13 connector bodies when used on extension cords or adapters. <b>IP44 suitability.</b> Note: Fits Insulgrip devices only.	HBL60CM32+
Yellow polycarbonate spring-loaded lift cover for weather-proofing old style 26CM10 receptacle. Meets the most stringent requirements of UL's three listing categories for weatherproof plates. Stainless steel screws and neoprene gasket included for mounting to FS/FD type weatherproof boxes. <b>IP44 SUITABILITY.</b>	HBL74CM24WO**
Same as HBL74CM24WO except gray in color. IP44 suitability.	HBL7424WO**
Yellow polycarbonate spring-loaded lift cover for weather-proofing HBL26CM10 receptacle. Meets the most stringent requirements of UL's three listing categories for weatherproof plates. Stainless steel screws and neoprene gasket included for mounting to FS/FD type weatherproof boxes. <b>IP44 SUITABILITY.</b>	HBL74CM25WOA**
Same as HBL74CM25WOA except white in color. IP44 suitability.	HBL74CM25WOAW
Same as HBL74CM25WOA except gray in color. IP44 suitABILITY.	HBL7425WOA**
Stainless steel wall plate for old 26CM10.	SS725
Stainless steel wall plate for new HBL26CM10.	SS720

Note: +Boots are not UL Listed or CSA Certified.

\*\*See page 49 for aditional weatherproof plates.





HBL74CM25WOAW



SS725

0

Rynite<sup>®</sup> is a registered trademark of E. I. DuPont.

www.hubbell.com/wiringdevice-kellems/en/hubbell-marine



### 30 Amp Valise<sup>®</sup> Devices

A unique system of special locking lugs interlock the blade holder and sides as the plug is closed. These load bearing lugs provide strength and security and keep the Valise intact.

### **Features and Benefits**



### Housing DesignNylon body

• Wiring time is reduced. Large easy to wire clamp type terminals eliminate the need to wrap conductors around a screw



### Interior Design

- Exclusive nylon webs are provided to make wiring quick and easy by joining the three sections together during assembly
- Powerful cord grips resist conductor slip and strain on wiring terminals
- Nickel plated brass contacts for corrosion resistance



HBL26CM11V



#### HBL26CM11VB



HBL26CM13V



#### HBL60CM31V



HBL60CM33V



### Terminations

- Terminals provide a superior electrical connection by "bundling" the conductors when the clamps are tightened
- Two captive stainless steel assembly screws



30A 125V	<b>Twist-Lock®</b>	Devices

Description	Catalog Number
Yellow Valise <sup>®</sup> plug has one-piece nylon housing and assembles easily with two screws. Built-in cord grip has range of .59–.93 in. (15.0–23.6). <b>IP20 suitability.</b>	HBL26CM11V
Black Valise plug for use on bass boats with trolling motor. One-piece nylon housing assembles easily with two screws. Built-in cord grip has a range of .59–.93 in. (15.0–23.6). IP20 suitability.	HBL26CM11VB
Yellow Valise connector body has a one-piece nylon housing and assembles easily with two screws. Built-in cord grip has range of .59–.93 in. (15.0–23.6). <b>IP20 suitability.</b>	HBL26CM13V
Boots and Replacement Parts Description	Catalog Number
Yellow Seal-Tite <sup>®</sup> cover for weatherproofing HBL26CM11V plugs. <b>IP44 suitability.</b>	HBL60CM31V**
Note: Fits Valise devices only.	
Yellow Seal-Tite cover for HBL26CM13V connector body when used with shore power inlets. Threaded sealing ring makes connection watertight. <b>IP56 suitability.</b> Note: Fits Valise devices only.	HBL60CM33V**
Yellow Seal-Tite cover for HBL26CM13V connector body when used with shore power inlets. Threaded sealing ring makes connection watertight. <b>IP56 SUITABILITY.</b>	HBL60CM33V**
Yellow Seal-Tite cover for HBL26CM13V connector body when used with shore power inlets. Threaded sealing ring makes connection watertight. <b>IP56 suitability.</b> Note: Fits Valise devices only. Yellow Seal-Tite cover for weatherproofing HBL26CM13V connector bodies when used	

\*Not UL Listed.

### Marine Products 50 Amp, 125 Volt Twist-Lock<sup>®</sup> Devices

### 50 Amp Cable Sets

- Two bright and durable LEDs. GREEN indicates "Power-ON" and RED indicates "Incorrect Wiring" at the power source
- High intensity LEDs are visible-even in bright sunlight
- Totally molded design for superior waterproofing and durability
- Exclusive copper crimp barrel terminations for tighter connections and longer life
- Marine UL and cUL Listed


Note: Cable sets must be fully extended before using.

### **Features and Benefits**



### Housing Design

- New improved ergonomic styling
- Line-up notches to indicate: Locked - Unlocked
- Stainless steel threaded sealing ring to provide a watertight seal when mated with the shore power inlet
- Nickel plated brass shell for positive alignment of keying and corrosion-resistance



#### Interior Design

- Thermoset contact carrier is arcing and heat resistant
- Nickel plated brass contact blades for corrosion-resistance



### Safety

- Arrow with ground symbol allows lining up with ground of receptacle
- Bright green LED indicates "Power-ON"; Bright red LED indicates "Incorrect Wiring" at the power source



### Superior Termination

- Bull ring for strain relief on the terminals
- Exclusive copper crimp barrel termination provides protection against internal overheating and burnout compared to brass crimps



### Cord Flexibility

- Molded-in flex feature controls the angle of cord entry and keeps water out
- Jute fillers inside jacket for maximum cable flexibility; Hubbell cable coils neater, lighter and lays flatter



### **Cable Set Options**

- Available in 50 and 25 foot lengths
- Available in yellow or white
- Cords for winch systems available upon request
- Marine UL and cUL Listed

### 



### Marine Products 50 Amp, 125 Volt Twist-Lock<sup>®</sup> Devices 2 Pole. 3 Wire

### **50A Ship-to-Shore Devices**

### 50 Amp 125 Volt Traditional Stainless Steel Inlets

Traditional stainless steel shore power inlet has gasketed, self-closing cover so interior is shielded from the elements when not in use. Watertight when cover is securely fastened. Mounting holes are 2.38 in. (60.3) on centers and rear portion has 2.17 in. (55.1) diameter. Mounting screws and gasket included.

- Self-closing cover is friction tight to remain open while engaging cable set and shields the interior from the elements when the inlet is not in use
- Neoprene gasket on underside of cover, for sealing when the cover is closed

### **Features and Benefits**



### Housing Design

- Base and cover are #316 type stainless steel for strength and corrosion resistance
- Threaded base for making a watertight seal: when in use, it mates to the threaded ring of the weatherproof cover on the connector body; when not in use, it mates to the threaded cover



### **Interior Design**

- Contact blades are nickel plated brass for corrosion resistance
- Pressure screw terminals for secure terminations clearly marked for easy identification
- Thermoset contact carrier is arcing and heat resistant



HBL503NM



HBL63CM60



HBL77CM15



HBL77CM17



#### **Terminations**

- Three screws "lock-in" the interior once it is in place
- Rear enclosure is nickel plated for corrosion resistance




50A 125V Twist-Lock <sup>®</sup> Devices	50A 125V
Description	Catalog Number
Stylized non-metallic shore power inlet has UV resistant white Centrex <sup>®</sup> cover which makes unit weatherproof when completely closed. Interior has easy to wire terminals. Mounting holes are 2.38 in. (60.3) on centers and match existing mounting patterns. Mounting screws and gasket included. <b>IP55 SUITABILITY.</b>	HBL503NM
Traditional stainless steel shore power inlet has gasketed, self-closing cover so interior is shielded from the elements when not in use. Watertight when cover is securely fastened. Mounting holes are 2.38 in. (60.3) on centers and rear portion has 2.17 in. (55.1) diameter. Mounting screws and gasket included. <b>IP56 SUITABILITY.</b>	HBL503SS
Nickel plated brass connector body has heat resistant thermoset interior and combination metal and rubber cord grip provides superior strain relief capability. Cord grip range is .44–1.14 in. (11.1–29.0). <b>IP20 SUITABILITY.</b>	HBL63CM60
Boots and Replacement Parts	
Description	Catalog Number
Protective rear cover. Fits all inlets except HBL503SS. Secures to back of inlets with three screws which are provided.	SR3050**
Replacement interior for HBL503SS and 63CM72 shore power inlets.	CR16277
Yellow Seal-Tite <sup>®</sup> cover for connector bodies when used with 50A shore power inlets. Threaded sealing ring makes connections watertight. <b>IP56 suitABILITY.</b>	HBL77CM15**
White Seal-Tite cover for connector bodies when used with 50A shore power inlets. Threaded sealing ring makes connections watertight. <b>IP56 SUITABILITY.</b>	HBL77CM15W*
Nickel plated brass cord clamp assembly with clamp range of .44–1.14 in. (11.1–29.0) provides strain relief for terminations on shore power inlets.	HBL77CM67
Yellow Seal-Tite cover for weatherproofing 50A connector bodies on extension cords or adapters. <b>IP56 suitability.</b>	HBL77CM17**
Note: **Not UL Listed or CSA Certified.	

Centrex<sup>®</sup> is a registered trademark of LANXESS Corporation.











### **Marine Products** 50 Amp, 125 Volt Twist-Lock<sup>®</sup> Devices

2 Pole, 3 Wire

### **50A Ship-to-Shore Devices**

### 50 Amp 125 Volt Cable Sets and Bulk Cable

Our 50A 125V cable set is packed with high performance details from end to end that make a real difference. Completely factory pre-wired with molded-on devices. Designed to coil easily and lay flat.

UITABILITY (Boatside)	
50A 125V Cable Sets and Twist-Lock <sup>®</sup> Devices	50A 125V
Description	Catalog Number
Yellow 50 ft. (15.2m) vinyl jacketed shore power cable set. #6 AWG type ST factory pre-wired with molded-on devices. Connector end has threaded me to make inlet/connector interface watertight. <b>IP54 suitability (BOATSIDE).</b>	1 5
Same as HBL61CM53 except with two high intensity LEDs.	HBL61CM53LEI
Same as HBL61CM53 except 25 ft. (7.6m) in length.	HBL61CM43
Same as HBL61CM43 except with two high intensity LEDs.	HBL61CM43LEI
Three conductor, #6 AWG type STOW, yellow PVC jacketed portable cord for added flexibility. Ideal for making cable sets, extension cords and adap mark boat's deck. 250 ft. (75.2m) lengths only.	,
Nickel plated brass plug has heat resistant thermoset interior and combin rubber cord grip, provides superior strain relief capability. Cord grip range (11.1–29.0). <b>IP20 SUITABILITY.</b>	
Single receptacle has a heat-resistant thermoset base. IP20 SUITABILITY.	HBL63CM70*
Note: *UL Listed and CSA Certified.	

IP56

See page 13 for features and benefits.



Description	Catalog Number
Yellow Seal-Tite <sup>®</sup> cover for weatherproofing 50A plugs. <b>IP55 suitability.</b>	HBL77CM16**
White Seal-Tite cover for weatherproofing 50A plugs. IP55 suitability.	HBL77CM16W**
Yellow Valox <sup>®</sup> lift cover for weatherproofing 50A receptacles. Meets requirements of the most stringent of UL's three listing categories for weatherproof plates. Stainless steel screws and a neoprene gasket included. For mounting to FS/FD type weatherproof boxes. <b>IP44 SUITABILITY.</b>	HBL77CM74WO
Same as HBL77CM74WO except gray in color. IP44 suitability.	HBL7774WO
Stainless steel wall plate for 50A receptacle.	SS750

Note: \*\*Not UL Listed or CSA Certified.





L)US LISTED

Cable sets only

HBL61CM53 HBL61CM43



HBL61CM53LED HBL61CM43LED



HBL63CM61



HBL63CM70







Valox<sup>®</sup> is a trademark of SABIC Innovative Plastics, acquired from General Electric Company.

### Marine Products 50 Amp, 125/250 Volt Twist-Lock<sup>®</sup> Devices 3 Pole, 4 Wire

### **50A Ship-to-Shore Devices**

### 50 Amp 125/250 Volt Traditional Stainless Steel Inlets

Traditional stainless steel shore power inlet has gasketed, selfclosing cover so interior is shielded from the elements when not in use. Watertight when cover is securely fastened. Mounting holes are 2.38 in. (60.3) on centers and rear portion has 2.17 in. (55.1) diameter. Mounting screws and gasket included.

- Self-closing cover is friction tight to remain open while engaging cable set and shields the interior from the elements when the inlet is not in use
- Neoprene gasket on underside of cover; for sealing when the cover is closed

### **Features and Benefits**



#### Housing Design

- Base and cover are #316 type stainless steel for strength and corrosion resistance
- Threaded base for making a watertight seal: when in use, it mates to the threaded ring of the weatherproof cover on the connector body; when not in use, it mates to the threaded cover



• Thermoset contact carrier is arcing



HBL504NM



HBL63CM64



HBL77CM15



HBL77CM17



### Pressure screw terminals for secure

terminations clearly marked for easy identification

brass for corrosion resistance

and heat resistant

### Terminations

- Three screws "lock-in" the interior once it is in place
- Rear enclosure is nickel plated for corrosion resistance



50A 125/250V Twist-Lock <sup>®</sup> Devices	50A 125/250V UL/CSA
Description	Catalog Number
Stylized non-metallic shore power inlet has UV resistant white Centrex <sup>®</sup> cover which makes unit weatherproof when completely closed. Interior is heat resistant thermoset material and has box lug terminals. Mounting holes are 2.38 in. (60.3) on centers and match existing mounting patterns. Mounting screws and gasket included. <b>IP55 SUITABILITY.</b>	HBL504NM
Traditional stainless shore power inlet has gasketed, self-closing cover so that the interior is shielded from the elements when not in use. It is watertight when the cover is securely fastened. The mounting holes are 2.38 in. (60.3) on centers and the rear portion has a 2.17 in. (55.1) diameter. Mounting screws and gasket are included. <b>IP56 SUITABILITY.</b>	HBL504SS
Nickel plated brass connector body has a heat resistant thermoset interior and combination metal and rubber cord grip, which provides superior strain relief capability. Cord grip range is .44–1.14 in. (11.1–29.0). <b>IP20 SUITABILITY.</b>	HBL63CM64
Boots and Weatherproof Plates	
Description	Catalog Number
Protective rear cover. Fits all inlets except HBL504SS. Secures to back of inlets with three screws which are provided.	SR3050**
Replacement interior for 63CM74 and HBL504SS power inlets.	CR16279**
Yellow Seal-Tite <sup>®</sup> cover for connector bodies when used with 50A shore power inlets. Threaded sealing ring makes connections watertight. <b>IP56 suitability.</b>	HBL77CM15**
White Seal-Tite cover for connector bodies when used with 50A shore power inlets. Threaded sealing ring makes connections watertight. <b>IP56 suitability.</b>	HBL77CM15W**
Yellow Seal-Tite cover for weatherproofing 50A connector bodies on extension cords or adapters. <b>IP55 SUITABILITY.</b>	HBL77CM17**
Nickel plated brass cord clamp assembly with clamp range of .44–1.14 in. (11.1–29.0) provides strain relief for terminations on shore power inlets.	HBL77CM67
Note: **Not UL Listed or CSA Certified.	

Centrex<sup>®</sup> is a registered trademark of LANXESS Corporation.





Marine Products 50 Amp, 125/250 Volt Twist-Lock<sup>®</sup> Devices 3 Pole, 4 Wire



**50A Ship-to-Shore Devices** 

### 50 Amp 125/250 Volt AC Cable Sets and Bulk Cable

Our 50A 125/250V AC cable set is packed with high performance details from end to end that make a real difference. Completely factory pre-wired with molded-on devices. Designed to coil easily and lay flat.

### 50A 125/250V Cable Sets and Twist-Lock® Devices

Description	Catalog Number
Yellow 50 ft. (15.2m) vinyl jacketed shore power cable set, #6 AWG type STOW is completely factory pre-wired with molded-on devices. The connector end has a metallic threaded sealing ring for making the inlet/connector interface watertight. <b>IP56 SUITABILITY (BOATSIDE).</b>	HBL61CM52
Same as HBL61CM52 except with two high intensity LEDs	HBL61CM52LED
Same as HBL61CM52 except white in color.	HBL61CM52W
Same as HBL61CM52LED except white in color.	HBL61CM52WLED
Yellow 25 ft. (15.2m) vinyl jacketed shore power cable set, #6 AWG type STOW is completely factory pre-wired with molded-on devices. The connector end has a metallic threaded sealing ring for making the inlet/connector interface watertight. <b>IP56 SUITABILITY (BOATSIDE).</b>	HBL61CM42
Same as HBL61CM52LED except 25 ft. (7.6m) in length.	HBL61CM42LED
Same as HBL61CM42 except white in color.	HBL61CM42W
Same as HBL61CM42LED except white in color.	HBL61CM42WLED
Four conductor, #6 AWG type STOW, yellow PVC jacketed portable cord with jute fillers for added flexibility is ideal for making cable sets, extension cords and adapters that will not mark the boats deck. Available in 250 ft. (76.2m) lengths only.	YC406250
Nickel plated brass plug has a heat resistant thermoset interior and combination metal and rubber cord grip, which provides superior strain relief capability. Cord grip range is .44–1.14 in. (11.1–29.0). <b>IP20 SUITABILITY.</b>	HBL63CM65*
Single receptacle has a heat resistant thermoset base. IP20 suitability.	HBL63CM69*
Note: *1 II Listed and CSA Certified	

Note: \*UL Listed and CSA Certified. See page 13 for features and benefits.

### **Boots and Weatherproof Plates**

Description	Catalog Number
Yellow Seal-Tite <sup>®</sup> cover for weatherproofing 50A plugs. IP55 suitability.	HBL77CM16**
White Seal-Tite <sup>®</sup> cover for weatherproofing 50A plugs. <b>IP55 suitability.</b>	HBL77CM16W**
Yellow Valox <sup>®</sup> lift cover for weatherproofing 50A receptacles. Meets requirements of the most stringent of UL's three listing categories for weatherproof plates. Stainless steel screws and a neoprene gasket included. For mounting to FS/FD type weatherproof boxes. <b>IP44 surtaBILITY.</b>	HBL77CM74WO
Same as HBL77CM74WO except gray in color. <b>IP44 suitability.</b>	HBL7774WO
Stainless steel wall plate for 50A receptacle.	SS750

Note: \*\*Not UL Listed or CSA Certified.

HBL77CM74WO



HBL7774WO



SS750



125/250 UL/CS

> HBL61CM52 HBL61CM52W HBL61CM42 HBL61CM42W



HBL61CM52LED HBL61CM42LED



HBL63CM65



HBL63CM69





HBL77CM16W

Valox<sup>®</sup> is a trademark of SABIC Innovative Plastics, acquired from General Electric Company.

### Marine Products 100 Amp, 125/250 Volt Ship-to-Shore Devices

3 Pole, 4 Wire

### **100A Ship-to-Shore Devices**

### **100 Amp Pin and Sleeve Devices**

- Hubbell Marine was the first to offer 100 amp marine grade devices that are considered second to none
- Hubbell developed the standard for 100 amp Pin and Sleeve devices with the National Electric Code and the American Boat and Yacht Council





### Features and Benefits



### Housing Design

- Supertough nylon housing provides increased safety and abuse resistance
- High visibility yellow, STOW cable, 105°C rated and UL listed
- The gasketed locking ring engages the mating device and when rotated and locked makes the interface between the devices watertight



#### Housing Design

- Nylon housing provides increased safety and resistance
- The gasketed, self-closing cover is keyed to normally seat in a position that provides a weatherproof seal; simply rotating the cover and locking it makes it watertight
- The device is marked with its catalog number and rating for easy identification



### Interior Design

- High impact thermoset contact carrier is arcing and heat resistant
- Two screw pressure terminals provide reliable terminations
- Nickel plated solid brass pins provide for long life and reliable electrical contact in corrosive environments
- Special keying makes proper alignment of mating devices guick and easy



### **Exterior Design**

- Massive external cable grips protect the wiring from conductor movement which can cause strain on the terminals
- All screws are stainless steel for corrosion resistance
- The device is marked with its catalog number and rating for easy identification



### Interior Design

- High impact thermoset contact carrier is arcing and heat resistant
- The terminals are clearly identified with large markings for easy recognition
- Nickel plated solid brass contacts provide for long life and reliable electrical contact in corrosive environments
- Special keying makes proper alignment of mating devices quick and easy





### Marine Products **100 Amp, 125/250 Volt Ship-to-Shore Devices** <sup>3 Pole, 4 Wire</sup>

### **100A Ship-to-Shore Devices**

### 100 Amp Cable Sets

- Only Hubbell offers 3, 4 and 5 wire 100 amp cable sets for your shore power requirements
- Cable sets manufactured in factory-controlled conditions using specially compounded cable to accommodate a full 100 amperes

Note: Cable sets must be fully extended before using.

IP56 SUITABILITY		
100A Pin and Sleeve Cable Sets	100A 125/250V AC	100A 3ØY 120/208V AC
Description	Catalog Number	
Yellow 75 ft. (22.8m) corrosion-resistant shore power cable set, 105°C rated, #2 AWG, (no neutral), STOW cable with plug and connector body for use with boats with isolation transformer on board.	CS75IT4*	CS75IT5
Same as above except 100 ft. (30.4m) in length.	CS100IT4	CS100IT5
Yellow 75 ft. (22.8m) corrosion-resistant shore power cable set, 105°C rated, #2 AWG, STOW cable.	CS754	_
Same as CS754/5 except 100 ft. (30.4m) in length.	CS1004	_
Yellow 50 ft. (15.2m) corrosion-resistant extension cord, 105°C rated, #2 AWG, STOW cable. For mating with existing shore power cable set.	CS50EXT4	CS50EXT5
Yellow 75 ft. (22.8m) corrosion-resistant one-ended (male only) power supply cable, 105°C rated, #2 AWG, STOW cable with 3 pole 4 wire male plug only; for use with boats using a cable winch system.	CW754	-
Yellow 100 ft. (30.4m) corrosion-resistant one-ended (male only) power supply cable, 105°C rated, #2 AWG, (no neutral) STOW cable with male plug only; for use with boats with isolation transformer on board and a cable winch system.	CW100IT4	CW100IT5
Same as CW100IT4/5 except 125 ft. (38.0m) in length.	CW125IT4	CW125IT5
Same as CW100IT4/5 except white in color.	CW100IT4W	_
Note: Periodic cleaning and lubrication (such as LPS-1 <sup>®</sup> made by Holt Lloyd Corp.)	of the pins and sleeves	s of these devices is





Note: Periodic cleaning and lubrication (such as LPS-1<sup>®</sup> made by Holt Lloyd Corp.) of the pins and sleeves of these devices is necessary to enjoy years of optimal use. \*Also available in white, consult factory.

### 100A Ship-to-Shore Devices





M4100P12



M4100R12



M4100C12



M4100B12R



M4100C12R



FW60100



BB1001W BB1002W

Dimensions in Inches (mm)

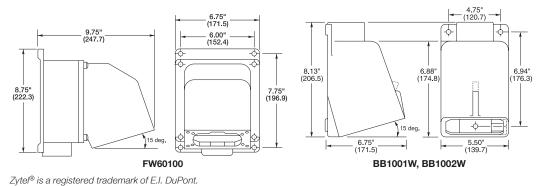
100A 125/250V Pin and Sleeve Devices	100A 125/250V AC
Description	Catalog Number
Yellow Zytel <sup>®</sup> super tough nylon watertight plug has gasketed locking ring to make plug/receptacle interface watertight. Cord grip range is 1.06–1.94 in. (26.9–49.3). <b>IP56 suitability.</b>	M4100P12
Gray nylon dockside receptacle has gasketed, spring-loaded cover. Closes automatically when not in use and is watertight when securely fastened. Mounting holes are 4.88 in. (123.8) on centers. Mounting screws and gasket included. <b>IP56 SUITABILITY.</b>	M4100R12
Yellow Zytel <sup>®</sup> super tough nylon watertight connector body for mating plug to connector interface on extension cords or adapters. Cord grip range is 1.06–1.94 in. (26.9–49.3). Note: It cannot be mated to the shore power inlet. <b>IP56 SUITABILITY.</b>	M4100C12
Gray nylon shore power inlet has gasketed, spring-loaded cover which closes automatically when not in use and is watertight when securely fastened. Mounting holes are 4.88 in. (123.8) on centers and rear portion has 3.94 in. (100.0) diameter. Mounting screws and gasket included. <b>IP56 SUITABILITY.</b>	M4100B12R
Yellow Zytel <sup>®</sup> super tough nylon watertight connector body has gasketed locking ring to make inlet/connector interface watertight. Cord grip range is 1.06–1.94 in. (26.9–49.3). Note: This device mates with shore power inlet only. <b>IP56 SUITABILITY.</b>	M4100C12R

### **100A Back Boxes and Accessories**

Description	Catalog Number
Back box for inlets and receptacles has 15° angle section which can be installed in any of 4 positions. Box is cast aluminum with corrosion-resistant gray alkyd-based enamel finish and 1½ in. NPT hub which can be mounted for either top or bottom feed. <b>IP56 SUITABILITY.</b>	FW60100
15° angle cast aluminum back box has corrosion-resistant gray finish and top hub with 1½ in. NPT 100A receptacles can be mounted directly to it.	BB1001W
Same as BB1001W except threaded top hub is 2 in. NPT.	BB1002W
15° angle non-metallic back box, made of high-grade engineered thermoplastic Valox <sup>®</sup> to resist chemicals, abuse and U.V. rays. Has integral grounding plate, 1½ in. NPT hub size and 120 cu. in. capacity (hub is not included - Raco part number 1706 is recommended). <b>IP57 suiтавіціту.</b>	BB100N
Closure Cap for 100A plugs and connector bodies that (do not have a cap attached) have locking rings.	PC100
Replacement lift cover assembly; includes cover, arm and assembly tool.	CA100
Replacement locking ring and cord clamp.	CC100
Replacement locking ring only.	LR100

Note: Periodic cleaning and lubrication (such as LPS-1<sup>®</sup> made by Holt Lloyd Corp.) of the pins and sleeves of these devices is necessary to enjoy years of optimal use.

### Product Dimensions Inches (mm)



Valox<sup>®</sup> is a trademark of SABIC Innovative Plastics, acquired from General Electric Company.

www.hubbell.com/wiringdevice-kellems/en/hubbell-marine

### Marine Products 100 Amp, 3ØY 120/208 Volt and 277/480 Volt Devices <sup>4 Pole, 5 Wire</sup>

### **100A Ship-to-Shore Devices**

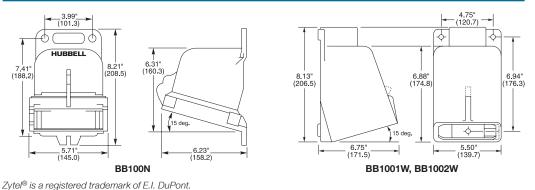
100A 3ØY 120/208V and 3ØY 277/480V Devices	100A 3ØY 120/208V AC	100A 3ØY 277/480V AC
Description	Catalog Number	
Yellow Zytel <sup>®</sup> super tough nylon watertight plug has gasketed locking ring to make plug/receptacle interface watertight. Cord grip range is 1.06–1.94 in. (26.9–49.3). <b>IP56 SUITABILITY.</b>	M5100P9	M5100P7
Gray nylon dockside receptacle has gasketed, spring-loaded cover. Closes automatically when not in use and is watertight when securely fastened. Mounting holes are 4.88 in. (123.8) on centers. Mounting screws and gasket included. <b>IP56 SUITABILITY.</b>	M5100R9	M5100R7
Yellow Zytel <sup>®</sup> super tough nylon watertight connector body for making plug to connector interface on extension cords or adapters. Cord grip range is 1.06–1.94 in. (26.9–49.3). Note: It cannot be mated to the shore power inlet. <b>IP56 SUITABILITY.</b>	M5100C9	M5100C7
Gray nylon shore power inlet has gasketed, spring-loaded cover which closes automatically when not in use and is watertight when securely fastened. Mounting holes are 4.88 in. (123.8) on centers and rear portion has 3.94 in. (100.0) diameter. Mounting screws and gasket included. <b>IP56 suitability</b> .	M5100B9R	M5100B7R
Yellow Zytel <sup>®</sup> super tough nylon watertight connector body has gasketed locking ring to make inlet/connector interface watertight. Cord grip range is 1.06–1.94 in. (26.9–49.3). Note: This device mates with shore power inlet only. <b>IP56 SUITABILITY.</b>	M5100C9R	M5100C7R

### **100A Back Boxes and Accessories**

Description	Catalog Numbe
Back box for inlets and receptacles has 15° angle section which can be installed in any of 4 positions. Box is cast aluminum with corrosion-resistant gray alkyd-based enamel finish and 1½ in. NPT hub which can be mounted for either top or bottom feed. <b>IP56 SUITABILITY.</b>	FW60100
15° angle cast aluminum back box has corrosion-resistant gray finish and top hub with 1½ in. NPT 100A receptacles can be mounted directly to it.	BB1001W
Same as BB1001W except threaded top hub is 2 in. NPT.	BB1002W
15° angle non-metallic back box, made of high-grade engineered thermoplastic Valox <sup>®</sup> to resist chemicals, abuse and U.V. rays. Has integral grounding plate, 1½ in. NPT hub size and 120 cu. in. capacity (hub is not included - Raco part number 1706 is recommended). IP57 suтавилту.	BB100N
Closure Cap for 100A plugs and connector bodies that (do not have a cap attached) have locking rings.	PC100
Replacement lift cover assembly; includes cover, arm and assembly tool.	CA100
Replacement locking ring and cord clamp.	CC100
Replacement locking ring only.	LR100

Note: Periodic cleaning and lubrication (such as LPS-1<sup>®</sup> made by Holt Lloyd Corp.) of the pins and sleeves of these devices is necessary to enjoy years of optimal use.

### Product Dimensions Inches (mm)



Zytel® is a registered trademark of E.I. DuPont. Valox® is a trademark of SABIC Innovative Plastics, acquired from General Electric Company.



 $(\circ \circ)$ 

(h) (f)

M5100P9



M5100R9



M5100C9



M5100B9R



M5100C9R



**BB100N** 



Dimensions in Inches (mm)

www.hubbell.com/wiringdevice-kellems/en/hubbell-marine

### Marine Products 200 Amp, 600V AC/250V DC, 50-400 Hertz 4 Pole. 5 Wire

### 200A Ship-to-Shore Devices

### 200 Amp Pin and Sleeve Devices

Hubbell was the first to offer a UL listed 100 amp Marine Ship-To-Shore System... and now, we are the first to offer a UL listed 200 amp Marine Ship-To-Shore System.

The only 200 amp rated Ship-to-Shore System - built specifically for Mega-Yachts.

Hubbell 200 amp devices are listed to UL1682 and UL Classified for the mating and operation of 200 amp devices. Mates with Cooper<sup>®</sup> Crouse-Hinds<sup>®</sup> Arktite<sup>®</sup> or Appleton<sup>®</sup> Powertite<sup>®</sup> (when installed in accordance with instructions furnished with device).



### **Features and Benefits**



### Housing Design

Pins and Sleeves are made of nickelplated Tellurium copper for superior corrosion and heat resistance
UL Listed and CSA Certified



#### **Housing Design**

- Housing is made of copper-free aluminum with an electrostatically applied epoxy/polyester finish
- Type 3, 4, 4X Rated per UL50 standard for superior water resistance



### Interior Design

Interchangeable with other "UL1686 Series C1" Listed devices
Terminal screws feature swivel/pressure

pads to secure and prevent

damage to conductors strands



#### Interior Design

- Interchangeable with other "UL1686 Series C1" Listed devices
- Terminal screws feature swivel/pressure pads to secure and prevent damage to conductors strands



### **Exterior Design**

- Cable clamp captures cable at four points, provides superior retention
- Accepts a cord range of #1 AWG 250 MCM

Appleton<sup>®</sup> and Powertite<sup>®</sup> are registered trademarks of Appleton Electric Company. Cooper Crouse-Hinds<sup>®</sup> and Arktite<sup>®</sup> are registered trademarks of Cooper Industries, Inc.

### Marine Products 200 Amp, 600V AC/250V DC, 50-400 Hertz 4 Pole, 5 Wire

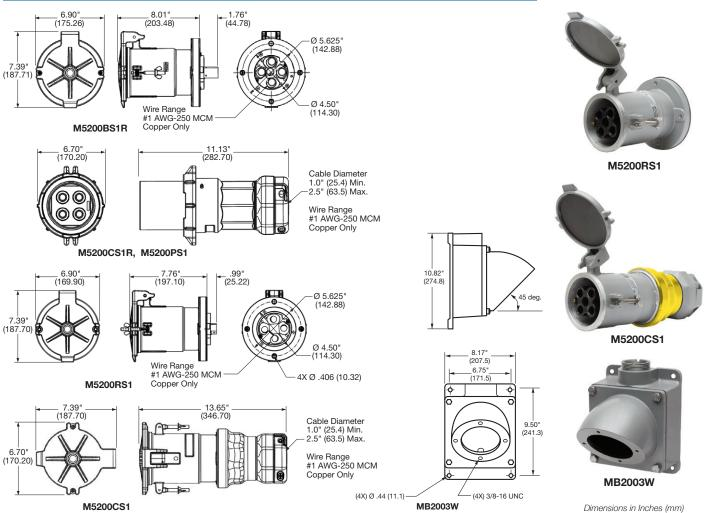
### 200A Ship-to-Shore Devices

200A 600V AC/250V DC, 50-400 Hertz Pin and Sleeve Devices	200A 600V AC/250V DC
Description	Catalog Number
Gray metallic, watertight boatside power inlet with wingnut-secured lid for water tightness when not in use.	M5200BS1R
Gray/yellow metallic, watertight boatside connector body with locking ring to make inlet/connector body interface watertight. Cord grip range is #1 AWG-250 MCM 1.00-2.5 in. (25.4-6.35).	M5200CS1R
Gray/yellow metallic, watertight dockside plug with locking ring to make plug/receptacle interface watertight. Cord grip range is #1 AWG-250 MCM 1.00-2.5 in. (25.4-6.35).	M5200PS1
Gray metallic, watertight dockside receptacle with wing nut-secured lid for water tightness when not in use.	M5200RS1
Gray/yellow metallic, watertight dockside connector body with wing nut-secured lid for water tightness when not in use. For making plug/connector body interface on extension cords or adapters.	M5200CS1

### 200A Back Boxes

Description	Catalog Number
Gray metallic back box for inlets and receptacles has 45° angle section which can be installed in any of 4 positions, 2 in. NPT hub.	MB2003W
Gray metallic back box – same as above but 2½ in. NPT hub.	MB2004W

### Product Dimensions Inches (mm)



NEMA 4X

M5200BS1R



M5200CS1R



M5200PS1



### Internationally Rated Conventional-Styled Devices

Hubbell offers the only CE certified electrical shore power systems truly dedicated for boats destined for Europe and the International community. Hubbell's offering of international shore power inlets are available in traditional #316 stainless steel and attractive white non-metallic types resembling our domestic offering in style and appearance but are not interchangeable with the domestic shore power system.

Utilizing standard NEMA (National Electrical Manufacturer's Association) configurations not typically used in the marine market, Hubbell can offer a safe and non-interchangeable 16 amp 230 volt system and 32 amp 230 volt system for use with 50 cycle systems. The system includes white power supply cables (one-end, female only) in both the 16 amp and 32 amp categories.

Hubbell also offers a series of Internationally Rated Pin and Sleeve Devices, available in 16A. 32A and 63A 240V, these devices are interchangeable with other manufactures of UL1686 C1 devices.




### **Features and Benefits**



### Housing Design

- Base and cover are #316 type stainless steel for strength and corrosion resistance
- Self-closing cover is friction tight to remain open while engaing cable set and shields the interior from the elements when the inleet is not in use



#### Interior Design

- Contact blades are nickel plated brass for corrosion resistance
- Watertight seal when in use, threaded base mates to the threaded ring of the watertight cover on the connector body; when not in use, it mates to the threaded cover



### Housing Design

- White Centrex<sup>®</sup> cover and PBT base, weatherproof when closed
- Easy to wire polycarbonate interior is heat resistant and clear for visual inspection (16 amp and 32 amp)



### Terminations (63 Amp)

- Thermoset contact carrier is arcing and heat resistant
- Three screws "lock-in" the interior once it is in place
- Rear enclosure is nickel plated for corrosion resistance





HBL320B6W





### Internationally Rated\* Pin and Sleeve Devices, 2 Pole Plus Earth (+) \*Now Dual-Rated to match North American Configurations as well as International

	16A / 20A	30A / 32A	60A / 63A
Description		220-240V / 250V	
Shore power inlet with mounting holes 3.13 in. (79.3) on centers and 2.72 in. (69.1) diameter on rear portion.	HBL320B6W	HBL330B6W	HBL360B6W
Connector body with cord grip range of .36–.83 in. (9.1-21.1).	HBL320C6W	HBL330C6W	HBL360C6W
Shore power receptacle with mounting holes 3.13 in. (79.3) on centers and 2.72 in. (69.1) diameter on rear portion.	HBL320R6W	HBL330R6W	HBL360R6W
Plug with cord grip range of .36–.83 in. (9.1-21.1).	HBL320P6W	HBL330P6W	HBL360P6W
Closure plug for inlets.	PC320**	PC3430**	PC60**
Back box for inlets and receptacles is cast aluminum with corrosion-resistant alkyd-based enamel finish and two ¾ in. NPT hubs.	BB201W	BB301W	BB601W
Feed-thru box for inlets and receptacles is cast aluminum with corrosion-resistant alkyd-based enamel finish and one ¾ in. NPT hubs.	FT202W	FT202W	FW60100
Note: **Not CSA Certified.			

Centrex<sup>®</sup> is a registered trademark of LANXESS Corporation.

### Twist-Lock<sup>®</sup> Devices, Ship-To-Shore Power System

Description	16A 230V	32A 230V, 50 Cycle
Non-metallic, white, stylized, UV resistant shore power inlet. White Centrex <sup>®</sup> cover makes the inlet weatherproof when closed. Mounting holes are 2.38 in. (60.3) on centers and match most existing mounting patterns. Rear enclosure strain/relief cap is provided. <b>IP55 SUITABILITY.</b>	HBL316NM	HBL332NM
Traditional, stainless steel shore power inlet has easy-to-wire terminations. Interior is transparent for quick and easy visual inspection. Interior is shielded from the elements by a gasketed, self-closing cover, watertight when cover is screwed in place. Mounting holes are 2.38 in. (60.3) on centers. Mounting screws and gasket included. Protective rear enclosure/strain relief also included. <b>IP56 SUITABILITY.</b>	HBL316SSX	HBL332SSX
25 ft. (7.6m) yellow, vinyl jacketed power supply cord with female (boat side) end only; other end blunt cut. <b>IP56 SUITABILITY.</b>	HBL316CS25	-
50 ft. (15.2m) yellow, vinyl jacketed power supply cord with female (boat side) end only; other end blunt cut.	HBL316CS	HBL332CS
Yellow locking connector replacement end for HBL316CS25 and HBL316CS. <b>IP20 SUITABILITY.</b>	HBL316CRCX	HBL332CRCX
White Seal-Tite <sup>®</sup> cover with threaded sealing ring for use with HBL316CRC and HBL332CRC connector bodies. <b>IP56 suitability.</b>	HBL60CM33W	HBL60CM33W
White Seal-Tite <sup>®</sup> cover with threaded sealing ring for use with HBL316CRC and HBL332CRC connector bodies. <b>IP56 suitability.</b>	HBL60CM33	HBL60CM33







HBL316SSX HBL332SSX



HBL316CRCX HBL332CRCX



HBL363SSX



HBL363CRP



HBL363CRC



HBL363CRR





HBL60CM33W



### 63A 230V Ship-To-Shore Power Systems

Traditional, stainless steel shore power inlet, including higher-quality metal threads, heat-resistant thermoset interior and box lug terminals. <b>IP56 suitABILITY.</b> Nickel plated brass plug with heat-resistant thermoset interior and box lug terminals cord grip range is .44 – 1.14 in. (11.1 - 29.0). <b>IP55 suitABILITY.</b>	HBL363SSX HBL363CRP
	HBL363CRP
Nickel plated brass connector body with heat-resistant thermoset interior and box lug terminals. Cord grip range is .44 – 1.14 in. (11.1 - 29.0). <b>IP55 surrability.</b>	HBL363CRC
Single receptacle with heat-resistant thermoset base. IP20 suitability.	HBL363CRR
Yellow Seal-Tite <sup>®</sup> cover for connector bodies when used with 63A shore power inlets. Stainless steel threaded sealing ring makes connections watertight. <b>IP56 suitability.</b>	HBL77CM15
Same as HBL77CM15 except white in color.	HBL77CM15W
Yellow Seal-Tite <sup>®</sup> cover for 63A plugs. <b>IP55 suitability.</b>	HBL77CM16
Same as HBL77CM16 except white in color.	HBL77CM16W



HBL77CM15

Centrex<sup>®</sup> is a registered trademark of LANXESS Corporation.



HBL77CM16W

# Marine Products Intelligent Y Adapters

### **Intelligent Y Adapters**

**YQ230** - Safely powers a 50A 125/250V AC boat from two 30A 125V AC receptacles at dockside.\*

**Problem:** A boat owner with one electrical system on board docks in a marina that can only provide a different electrical system.

**Solution:** Use of the Hubbell YQ series of Intelligent Adapters can correct many electrical system mismatches.

Note: \*The two 30 amp receptacles must be on separate phases to function.



### **Features and Benefits**



Intelligent Y Adapters

Desc Adap Adap

### Housing Design

- Rugged UV resistant high-impact housing
- Environmentally sealed against humidity, fog and rain
- Cord clamps prevent strain on terminals
- Sealing grommets keep moisture out



### Safety

- Safety indicator light, (when ON, safe operation is indicated)
- 3 pole contactor breaks both hots and neutrals to prevent possibility of "live" plug when not engaged

scription	Catalog Number
apter that permits use of 50A 125/250V AC cable set. (HBL61CM52), with two 30A 125V AC receptacles, HBL26CM10.	YQ230
apter that permits use of 100A 125/250V AC cable set. (CS754, CS1004) with one or two 50A 125/250V AC receptacles, HBL63CM69.	YQ100PLUS

Note: The YQ230 Adapter will only work with two 30A receptacles that are on different phases.

The YQ100PLUS Adapter must be plugged into two 50A 125/250V AC receptacles that are on the same phase to achieve 100 amp, 125/250 volts power —or the "A" leg 50A male can be plugged into a single 50A 125/250V AC receptacle to achieve 50 amp, 125/250 volts power.

### **Intelligent Y Adapters**

**YQ100PLUS** - Safely powers a 100A 125/250V AC boat from two 50A 125/250V AC receptacles at dockside -or- from a single 50A 125/250V AC receptacle acting as a single adapter.

### Internal Logic Senses That:

- Both plugs are fully engaged (i.e., one is not dangling loose while the other is plugged in) -or- the "A" leg plug is engaged to access a single 50A 125/250V receptacle
- The polarity of the receptacle on the dock is correct (i.e., no mis-wiring of the hot and neutral wires)
- The two receptacles are from correct phases

CAUTION: This adapter must be connected to an onboard, center-tapped isolation transformer or shore power converter. DO NOT USE this adapter if such a transformer or converter is not available.



### Housing Design

- Rugged, smaller, lighter-weight enclosure
- Environmentally sealed against humidity, fog and rain
- Sealing grommets keep moisture out



Safety

- Indicator lights indicate correct polarity and safe operation
- "A" leg for accessing a single 50A 125/250V receptacle

### **Hubbell Molded Adapters**

Hubbell Straight Adapters (pigtails) and "Y" Adapters are built to the same standards as all Hubbell Shore Power Cords. Filled with end-to-end features and weathertight when mated with Hubbell shore cords without the need for extra collars, etc.

Hubbell Marine Adapters deliver the power you need.

- Available in a variety of configurations
- Now CSA Compliant





### Housing Design

- Fully molded fittings (except 100A) for superior waterproofing and durability
- Hubbell adapters are weatherproof
   when mated with Hubbell cable sets



### Interior Design

- Terminations utilize exclusive copper crimp barrel terminations, holds over 300% more securely
- Bull ring for strain relief on the terminals
- Nickel plated brass contact blades for corrosion-resistance



### Safety

- Provides 15 amp convenience power with GFCI protection
- Manual reset button
- High impact PVC housing, UV stabilized
- Sealed GFCI housing and keypad
- Large LED power "ON" light



### Cord Flexibility

- Molded-in flex feature controls the angle of cord entry and keeps water out
- Jute fillers inside jacket for maximum cable flexibility; Hubbell cable coils neater, lighter and lays flatter

# Marine Products Adapter Selection Guide

Boat/Cable Set Side Connector Body (Female End)	Molo	led Straight Adapt	ers	Power Center/Dock Side Plug (Male End)
15A 125V, 2P 3W Straight Blade with GFCI protection		HBL105GF	<b>W</b> , <b>J</b> <sup>6</sup>	30A 125V, 2P 3W Twist-Lock®
30A 125V, 2P 3W Twist-Lock		HBL61CM22 HBL61CM22W	w I I	15A 125V, 2P 3W Straight Blade (lock type)
30A 125V, 2P 3W Twist-Lock		HBL61CM25	<b>1</b> °	20A 125V, 2P 3W Twist-Lock
50A 125V, 2P 3W Twist-Lock		HBL61CM54	w I	15A 125V, 2P 3W Straight Blade
30A 125V, 2P 3W Twist-Lock		HBL61CM55		50A 125V, 2P 3W Twist-Lock
50A 125V, 2P 3W Twist-Lock		HBL61CM56	(V. )°	30A 125V, 2P 3W Twist-Lock
30A 125V, 2P 3W Twist-Lock		HBL61CM71		50A 125/250V, 3P 4W Twist-Lock
50A 125V, 2P 3W Twist-Lock		HBL61CM72		50A 125/250V, 3P 4W Twist-Lock
100A 125/250V, 3P 4W Pin and Sleeve		HBL61CM100	G	50A 125/250V, 3P 4W Twist-Lock
	Ν	Iolded Y Adapters		
(2) 30A 125V, 2P 3W Twist-Lock		HBL64CM54		50A 125/250V, 3P 4W Twist-Lock
(2) 50A 125V, 2P 3W Twist-Lock		HBL64CM55		50A 125/250V, 3P 4W Twist-Lock
(2) 30A 125V, 2P 3W Twist-Lock		HBL64CM56	W 16	30A 125V, 2P 3W Twist-Lock
(2) 30A 125V, 2P 3W Twist-Lock		HBL64CM57		50A 125V, 2P 3W Twist-Lock
	C	ne Piece Adapters		
30A 125V, 2P 3W Twist-Lock		HBL31CM28	w I	15A 125V, 2P 3W Straight Blade
15 or 20A 125V, 2P 3W Straight Blade		HBL31CM29	<b>V1 1 G</b>	30A 125V, 2P 3W Twist-Lock
20A 125V, 2P 3W Twist-Lock		HBL21CM28	w I I	15A 125V, 2P 3W Straight Blade
15 or 20A 125V, 2P 3W Straight Blade		HBL21CM29	(V, )G	20A 125V, 2P 3W Twist-Lock

Note: See page 27 for features and benefits. See page 29 for photographs and descriptions.

### Molded Straight Adapters - Now CSA Compliant

Description	Catalog Number
Permits use of 20A 125V Twist-Lock <sup>®</sup> locking type plug with 15 or 20A 125V straight blade receptacle. <b>IP20 surrability.</b>	HBL21CM28*
Permits use of 15A or 20A 125V straight blade plug with 20A 125V Twist-Lock locking type receptacle. <b>IP20 suitability.</b>	HBL21CM29*
Permits use of 30A 125V Twist-Lock locking type plug with 15 or 20A 125V straight blade receptacle. <b>IP20 surrability.</b>	HBL31CM28
Permits use of 15A or 20A 125V straight blade plug with 30A 125V Twist-Lock locking type receptacle. <b>IP20 suitAbility.</b>	HBL31CM29
Permits use of 30A 125V cable set, HBL61CM08 with 15 or 20A 125V straight blade receptacle. Anchor locking screw on plug when screwed down resists pullout of the cable set. <b>IP55 suitability (Connector).</b>	HBL61CM22
Same as HBL61CM22, except white.	HBL61CM22W
Permits use of 30A 125V cable set, HBL61CM08 with 20A 125V Twist-Lock receptacle, HBL23CM10. <b>IP55 suitability (Connector).</b>	HBL61CM25
Permits use of 50A 125V cable set, HBL61CM53 with 15 or 20A 125V straight blade receptacle. <b>IP55 surtability (Connector).</b>	HBL61CM54
Permits use of 30A 125V cable set, HBL61CM08 with 50A 125V Twist-Lock receptacle, HBL63CM70. <b>IP55 suitability (Connector).</b>	HBL61CM55
Permits use of 50A 125V cable set, HBL61CM53 with 30A 125V Twist-Lock receptacle, HBL26CM10. <b>IP55 suitability (Connector).</b>	HBL61CM56
Permits use of 30A 125V cable set, HBL61CM08 with 50A 125/250V Twist-Lock receptacle, HBL63CM69. IP55 suitability (Connector).	HBL61CM71 <sup>人</sup>
Permits use of 50A 125V cable set, HBL61CM53 with 50A 125/250V Twist-Lock receptacle, HBL63CM69. <b>IP55 suitability (Connector).</b>	HBL61CM72 <sup>+</sup>
Permits use of 15A 125V 3 wire straight blade plug with 15 or 20A 125V 2 wire straight blade receptacle. <b>IP55 surtability (CONNECTOR).</b>	HBL5273L*
Permits a 100A 125/250V cable set to plug into a single 50A 125/250V outlet. IP55 suitability (Connector).	HBL61CM100**
Permits use of 15A straight blade plug with 30A 125V Twist-Lock receptacle; with GFCI protection. <b>IP55 suitABILITY (PLUG).</b>	HBL105GF**

### Molded Y Adapters – Now CSA Compliant

Description	Catalog Number
Permits use of two 30A 125V cable sets, HBL61CM08, with one 50A 125/250V receptacle, HBL63CM69. <b>IP55 suitability (Connectors).</b>	HBL64CM54
Permits use of two 50A 125V cables sets, HBL61CM53, with one 50A 125/250V receptacle, HBL63CM69. <b>IP55 suitability (Connectors).</b>	HBL64CM55
Permits use of two 30A 125V cable sets, HBL61CM08, with one 30A 125V receptacle, HBL26CM10. <b>IP55 suitability (Connectors).</b>	HBL64CM56
Permits use of two 30A 125V cable sets, HBL61CM08, with one 50A 125V receptacle, HBL63CM70. <b>IP55 suitability (Connectors).</b>	HBL64CM57**
Note: *UL Listed. **Not CSA Certified. ▲ The male plug end (50A 125/250V) has a blade removed and the blade slot filled with epoxy. C ensures achieving 125V safely.	)mitting the blade

HBL64CM55

Adapters do not provide overcurrent protection and do not provide GFCI protection except HBL105GF.



HBL64CM57

HBL31CM28

HBL21CM29

HBL61CM22

HBL64CM54

HBL64CM56

# Marine Products Hubbell Marine Isolation Transformers

### **Hubbell Marine Isolation Transformers**

Hubbell Isolation Transformers can protect your vessel's sensitive electronic equipment from damaging electrical spikes or surges. These transformers will also convert various dockside power systems to the 120/240 volt power required to operate all of the equipment on board.

And most importantly, Hubbell Isolation Transformers greatly reduce the possibility of stray current leaking from your boat's electrical system into the water, which could otherwise result in Electrical Shock Drowning (ESD) or electrocution.

### **Available Options:**

- Available in White Powder Coated Steel or #316 Stainless Steel Housing
- 15 kVA and 25 kVA Models
- 60 Hz and 50/60 Hz Models
- 12.5% Taps

#316 Stainless Steel Housing



### **Features and Benefits**



### Housing Design

- Available in #316 stainless steel or white powder coated steel finish
- Compact size and weight



#### **Exterior Design**

Easy access wiring chamber/drip lid
 Auto boost connector
 1" and 11/2" knockouts
 Weep holes



### Neatly Routed Wiring Chamber (Top view with cover removed)

- Easy access wiring chamber
- Pre-wired for 120/240 volt applications



Safety/Installation
Mounting brackets
Vibration resistant



### Interior Design

- Main module cleanly mounted in easy access wiring chamber
- High-quality terminal block for wire
   management
- Sand-filled and epoxy topped
- Auto-boost/remote cable receptacle



### Auto-Boost Unit

• Factory programmed module automatically boosts voltage up to 12.5% if the reading at the dock falls between 195–220 volts

# Marine Products Hubbell Marine Isolation Transformers

### **Hubbell Marine Isolation Transformers**

15 kVA and 25 kVA Models

- Protects Sensitive Equipment on Board
- Virtually Eliminates Potential for In-Water Stray Current
- Can be wired per ABYC E-11 for either a Polarization or Isolation Transformer system



Isolation Transformers			60 Hz	50/60 Hz
Description	Weight (Lbs.)	Color	Catalog Number	Catalog Number
15 kVA isolation transformer.	170	White powder coated steel	HBL50AITW	HBL32AITW
15 kVA isolation transformer.	170	#316 Stainless steel	HBL50AITSS	HBL32AITSS
15 kVA isolation transformer with auto-boost.	175	#316 Stainless steel	HBL50AITSSB	HBL32AITSSB
25 kVA isolation transformer.	250	White powder coated steel	HBL100AITW	HBL63AITW
25 kVA isolation transformer.	250	#316 Stainless steel	HBL100AITSS	HBL63AITSS
25 kVA isolation transformer with auto-boost.	255	#316 Stainless steel	HBL100AITSSB	HBL63AITSSB

### Product Dimensions Inches (mm)

Description	Weight (Lbs.)	A - Height	B - Width	C - Depth
15 kVA Models	170	16.94" (43.0)	14.12" (35.9)	11.59" (29.4)
25 kVA Models	250	18.44" (46.8)	16.13" (41.0)	13.34" (33.9)



### **Recommended Seal-tite Cord Connectors**

- For input and output cables
- Straight connectors for 1 and 11/2 inch KOs

### **Cord Connectors**

Description	NPT Hub Size	Cord Diameter Inches (mm)	Form Size	Cast Aluminum Catalog Number
Straight male	1	1.13"-1.25" (28.6-31.7)	F5	SHC1048*
connectors	11/2	1.25"-1.38" (31.7-34.9)	F5	SHC1059
	11⁄2	1.38"-1.50" (34.9-38.1)	F6	SHC1061

Note: \*Cable jacket may have to be stripped to pass through connector body.



Dimensions in Inches (mm)

### HUBBELL<sup>®</sup> Marine Electrical Products

### **Constant Clean Safe Power**

### Ship-to-Shore Devices



HBLPHTVNM



HBLPHTVSS



HBLTVSS



PH6625



PH6624



PH7440

### Telephone and Cable TV Ship-to-Shore Devices

Description	Catalog Number
Stylized non-metallic inlet provides telephone and cable TV connections in one unit. UV resistant white Centrex <sup>®</sup> cover makes unit weatherproof when completely closed. Mounting holes are 2.38 in. (60.3) on centers and match existing mounting patterns. Mounting screws and gasket provided. <b>IP55 surrability.</b>	HBLPHTVNM
Traditional stainless steel inlet provides connections for telephone and cable TV in one unit. Connections can be used individually or together. Gasketed cover is self-closing so interior is shielded from the elements when not in use. Watertight when cover is screwed in place. Mounting holes are 2.38 in. (60.3) on centers. Mounting screws and gasket included. <b>IP56 SUITABILITY.</b>	HBLPHTVSS
Same as HBLPHTVSS above except no phone.	HBLTVSS
Replacement int. for PH6594TV and HBLPHTVSS series inlets.	CR16914
Black locking type plug for telephone cable sets or adapters.	PH6625
Black locking type connector body used on telephone cable sets or adapters.	PH6624
Yellow Seal-Tite <sup>®</sup> cover for weatherproofing PH6624 connector body on cable sets when connecting to an inlet and for weather-proofing PH6625 plug. <b>IP20 surtability.</b>	PH7440
Yellow Seal-Tite cover for weatherproofing PH6624 connector body when used on extension cords or adapters. <b>IP55 suitABILITY.</b>	PH7499
Factory pre-wired 50 ft. (15.2m) telephone cable set. Uses 3 conductor, #16 AWG type SJTO, yellow vinyl cord for marine and recreational vehicle applications. IP20 SUITABILITY.	PH6599
Same as PH6599 except white in color.	PH6599W*
Same as PH6599 except 25 ft. (7.6m) in length.	PH6598
Same as PH6598 except white in color.	PH6598W*

Note: \*Discontinued.



Centrex<sup>®</sup> is a registered trademark of LANXESS Corporation.

# Ship-to-Shore Devices

# Telephone and Cable TV Ship-to-Shore Devices

Description	Catalog Number
Black polycarbonate combination telephone/TV outlet with spring-loaded weatherproof lift cover. Can be wired for telephone service only or for telephone and MATV/CATV services in one FS/FD box in both marinas and RV parks. Can be padlocked to prevent unauthorized use. <b>IP44 SUITABILITY.</b>	PH6597TV
Black polycarbonate cable TV outlet has coax connector and gasketed, spring-loaded lift cover for weatherproofing. Designed for mounting to FS/FD type weatherproof boxes (like PH6619) in both marinas and RV parks. <b>IP20 SUITABILITY.</b>	TV97
Black polycarbonate telephone outlet has gasketed, spring-loaded lift cover for weatherproofing. Designed for mounting to FS/FD type weatherproof boxes (like PH6619) in both marinas and RV parks. <b>IP20 SUITABILITY.</b>	PH6597
Black polycarbonate telephone outlet has gasketed, spring-loaded lift cover for weatherproofing. Can be used to retrofit old style telephone outlets of Pauluhn Manufacturing Company (2833 and 2843) in both marinas and RV parks. <b>IP20 SUITABILITY.</b>	PH6596
Black polycarbonate RV inlet for telephone connection only. Has spring-loaded, gasketed weatherproof lift cover designed for mounting to FS/FD type weatherproof boxes. IP20 suitABILITY.	PH6595
Black non-metallic FS box with ¾ in. threaded hubs used for mounting phone and TV outlets and PH6595 recreational vehicle inlet. Cord connector included for strain relief and to maintain watertight integrity of box when cable is used. PVC adapter also included for connection of PVC conduit to box.	PH6619
50 ft. (15.2m) yellow jacketed ship-to-shore TV cable set is the industry standard 75 Ohm, RG59-U with male plugs on both ends. Adapter included for a quick, slip-on connection to inlet on boat.	TV99
Same as TV99 except white in color.	TV99W
Same as TV99 except 25 ft. (7.6m) in length.	TV98
Same as TV98 except white in color.	TV98W



PH6597TV



TV97







PH6596



PH6595



PH6619



# **Marine Products** 30 Amp, 28 Volt DC Rated Electric Fishing Reel Devices

# **Electric Fishing Reel Devices**

Hubbell has a DC rated electrical system designed specifically for larger electric fishing reel systems. Up until now, larger electric fishing reel systems typically utilized conventional 30 Amp AC rated devices since an appropriately rated DC system was not available.

The system features a corrosion-resistant plug, connector body and receptacle and can be used along with a Hubbell outlet box and weatherproof cover plate to complete the installation. These devices are all rated at 28 Volt DC and applicable for all 12, 24 and 32 Volt DC fishing reel systems. The devices are UL listed and CSA certified. All devices are made of high-visibility yellow nylon that is impact resistant and UV stabilized for longer life. Also, the contacts are nickel plated for corrosion resistance.





HBL328DCR



HBL328DCP



HBL328DCC



HBL60CM83A

## 30A 28V DC Rated Devices

Description	Catalog Number
Yellow locking single receptacle with abuse-resistant face. Can be mounted in Hubbell box HBL6083 and used wit HBL74CM25WOA weatherproof plate.	HBL328DCR
Same as HBL328DCR except white in color.	HBL328DCRW
Yellow locking plug has rugged nylon housing and rear dust seal to keep dust and foreign matter out.	HBL328DCP
Same as HBL328DCP except white in color.	HBL328DCPW
Yellow locking connector body has rugged, nylon housing and rear dust seal to keep dust and foreign matter out.	HBL328DCC

#### Accessories

Description	Catalog Number
Gray, high-impact thermoplastic FD (deep) weatherproof box with ¾ in. (19.1) NPT threaded hub, with 30 cubic inch capacity.	HBL6083
Same as HBL6083 except yellow in color.	HBL60CM83A
Same as HBL6083 except white in color.	HBL60CM83WA
Black phenolic type FS (shallow) weatherproof box has two ¾ in. (19.1) I.P.S. molded-in knockouts. 4.56 in. H x 2.94 in. W x 2.19 in. D (115.9H x 74.6W x 55.6D) and has 16 cubic inch capacity.	HBL6080OS
Spring-loaded lift cover, for weatherproofing HBL328DCR outlet. Yellow in color.	HBL74CM25WOA
Same as HBL74CM25WOAW except white in color.	HBL74CM25WOAW
Same as HBL74CM25WOAW except gray in color.	HBL7425WOA

Note: See page 50 for 55° angle adapters and additional accessories.



**HBL6080OS** 



HBL74CM25WOA



HBL74CM25WOAW



# Marine Products 12 Volt DC Rated Switches Panel Mount Toggle and Rocker Switches

#### **KEY CHART**



M11SP

1. Toggle switch Fits panels up to 1/4 in. thick when not using the back-up nut provided; fits panels up to  $\frac{3}{16}$  in. thick when using the back-up nut. Requires a 1/2 in. mounting hole.



M11LRGSP 2. Lighted toggle switch Built-in pilot light (R=red, G=green) for night vision. Same panel specs as 1.



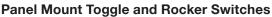
M11LTR 3. Lighted-tip toggle switch 4. Rocker switch Red pilot light visible in tip of toggle only. Same panel specs as 1.



MR11SP Requires a 11/2 in. high x 7/8 in. wide rectangular opening.



MR123LRSP 5. Lighted rocker switch Built-in pilot light for night vision. Same panel specs as 4.



Description	Typical Applications	Key	Catalog Number
Single pole, single throw,	Lights, bilge blower, bilge pump(s),	1	M11SP
N/OFF.	accessories	2	M11LRSP
		2	M11LRGSP
		3	M11LTR
		4	MR11SP
		5	MR11LRSP
Single pole, single throw,	Horn, starter, winches, gauges		M11MSP
ON/OFF/ON.			MR11MSP
Single pole, double throw,	Bilge pumps, speed selector,		M123SP
DN/OFF/ON.	lights, navigation lights		M123LTR
			MR123SP
			MR123LRSP
Single pole, double throw,	Bilge pumps	1	M123MSP
Momentary ON/OFF/ON.		4	MR123MSP
Single pole, double throw.	Trim Tabs	1	M123MMSP
Nomentary ON/OFF/Momentary ON.		4	MR123MMSP
Double pole, single throw,	Lights, accessories	1	M21SP
ON/OFF.	<b>C</b> .	4	MR21SP
Double pole, double throw,	Navigation lights, wipers,	1	M223SP
ON/OFF/ON.	dual fuel tanks	4	MR223SP
Double pole, double throw, DN/OFF/ON (with jumper).	Navigation lights, windlass	1	M223JSP
Double pole, double throw. Nomentary ON/OFF/Momentary ON.	Winches, trim tabs, dual fuel tanks	1	M223MMSP
		4	MR223MMSP
Black silicone rubber boot bonded	Provides positive seal against		MSB1
o brass nut.	moisture, oil, etc. Fits any non-lighted toggle switch.		
	0 00		
Push-button horn switch with $\frac{15}{32}$ in. ong nickel plated brass mounting stem. Terminals are .25 in. spade.	For remote operation of horn.		MH11



M11SP



MR11SP



M21SP



M223SP





**MH11** 





3A

15A 125V



HBL47CM00



HBL47CM20C



HBL47CM29C



HBL47CM15



HBL47CM16



15A 125V AC Twist-Lock <sup>®</sup> Devices	NEMA L5-15R UL/CSA
Description	Catalog Number
Yellow duplex receptacle has heat resistant body. IP20 SUITABILITY.	HBL47CM00
Yellow Insulgrip <sup>®</sup> plug has rugged nylon housing and detachable cord grip with range of .30–.69 in. (7.5–17.4) that utilizes a unique offset jaws arrangement to provide secure strain relief. <b>IP20 SUITABILITY.</b>	HBL47CM20C
Yellow Insulgrip connector body has rugged nylon housing and detachable cord grip with range of .30–.69 in. (7.5–17.4) that utilizes a unique offset jaws arrangement to provide secure strain relief. <b>IP20 SUITABILITY.</b>	HBL47CM29C
Panel mount flanged outlet has heat resistant melamine interior and stainless steel casing. IP20 suitability.	HBL47CM15
Panel mount flanged inlet has heat resistant melamine interior and stainless steel casing. <b>IP20 SUITABILITY.</b>	HBL47CM16

# Accessories

Description	Catalog Number
Yellow Valox <sup>®</sup> spring-loaded lift cover for weatherproofing duplex receptacles. Stainless steel screws and neoprene gasket included for mounting to FS/FD type weatherproof boxes. <b>IP20 SUITABILITY.</b>	HBL52CM21
Same as HBL52CM21 except white in color	HBL52CM21W
Same as HBL52CM21 except gray in color.	HBL5221
Same as HBL52CM21 except for mounting to standard boxes.	HBL52CM22
Same as HBL52CM22 except gray in color.	HBL5222
Short yellow Seal-Tite <sup>®</sup> cover for weatherproofing HBL47CM20C Insulgrip plug when used with receptacles or connector bodies. Also can be used to weatherproof HBL47CM29C Insulgrip connector body when used with HBL47CM16 flanged inlet. <b>IP44 suitability.</b>	HBL60CM23**
Yellow Seal-Tite cover for weatherproofing HBL47CM29C Insulgrip connector body when used on extension cords and adapters. <b>IP20 SUITABILITY.</b>	HBL60CM24**

Note: \*\*Not UL Listed or CSA Certified.



HBL60CM24



HBL52CM21W

Valox<sup>®</sup> is a trademark of SABIC Innovative Plastics, acquired from General Electric Company.

# Marine Products 15 Amp, 125 Volt AC Straight Blade Devices

15A 125V AC Straight Blade Devices	15A 125V NEMA 5-15R UL/CSA
Description	Catalog Number
Yellow corrosion-resistant/weather resistant duplex receptacle. Use outdoors or where salt and other corrosive materials are a problem. Accepts 15A 125V, 2 pole 3 wire straight blade plugs. <b>IP20 SUITABILITY.</b>	HBL52CM62
Same as HBL52CM62 except ivory in color.	HBL52CM62I
Single version of HBL52CM62 duplex yellow receptacle. IP20 suitability.	HBL52CM61
Yellow Insulgrip <sup>®</sup> plug has rugged nylon housing and detachable cord grip with range of .23–.72 in. (5.8–18.3) that utilizes a unique offset jaws arrangement for secure strain relief. <b>IP20 SUITABILITY.</b>	HBL52CM66C
Yellow Insulgrip connector body has rugged nylon housing and detachable cord grip with range of .23–.72 in. (5.8–18.3) that utilizes a unique offset jaws arrangement for secure strain relief. <b>IP20 SUITABILITY.</b>	HBL52CM69C
Yellow Valise <sup>®</sup> plug has one-piece nylon housing that assembles easily with two screws. Built-in cord grip has range of .22–.66 in. (5.6–16.8). <b>IP20 SUITABILITY.</b>	HBL52CM66V
Yellow Valise connector body has one-piece nylon housing that assembles easily with two screws. Built-in cord grip has range of .22–.66 in. (5.6–16.8). <b>IP20 SUITABILITY.</b>	HBL52CM69V
Yellow Insulgrip plug with anchor locking screw to prevent accidental pull-out. The plug is "locked" into the receptacle when the screw is turned down so the head is flush with the plug surface. The cord grip range is .30–.69 in. (7.5–17.4). UL Recognized Component. <b>IP20 SUITABILITY.</b>	HBL52CM80C
Compact gray nylon panel mount inlet ideal for bass boat battery charging connection. Has gasketed spring-loaded lift cover for weatherproofing front and neoprene boot for weatherproofing rear. Will accept both 15A 125V and 20A 125V, 2 pole 3 wire straight blade connector bodies. <b>IP44 SUITABILITY.</b>	HBL61CM64
Same as HBL61CM64 except black in color.	HBL61CM64BK

## Accessories

Description	Catalog Number
Yellow Seal-Tite <sup>®</sup> cover for weatherproofing straight blade Insulgrip plugs, HBL52CM66C and HBL53CM66C, when used with receptacles and connector bodies. Can also be used to weatherproof Insulgrip connector bodies when mating with flanged inlets. <b>IP44 SUITABILITY.</b> Note: For Insulgrip devices only.	HBL60CM17**
Yellow Seal-Tite cover for weatherproofing straight blade Insulgrip connector bodies, HBL52CM69C and HBL53CM69C, on extension cords and adapters. IP55 suitability. Note: For Insulgrip devices only.	HBL60CM18**
Yellow Valox <sup>®</sup> spring-loaded lift cover for weatherproofing duplex receptacles. Stainless steel screws and neoprene gasket included for mounting to FS/FD type weatherproof boxes. <b>IP20 SUITABILITY.</b>	HBL52CM21
Same as HBL52CM21 except gray in color.	HBL5221
Same as HBL52CM21 except for mounting to standard boxes.	HBL52CM22
Same as HBL52CM22 except gray in color.	HBL5222
Yellow Valox spring-loaded lift cover for weatherproofing single straight blade receptacles. Stainless steel screws and neoprene gasket included. For mounting to FS/FD type weatherproof boxes. <b>IP44 SUITABILITY.</b>	HBL74CM23WO
Same as HBL74CM23WO except gray in color.	HBL7423WO

Note: \*\*Not UL Listed or CSA Certified.



Rynite<sup>®</sup> is a registered trademark of E. I. DuPont. Valox<sup>®</sup> is a trademark of SABIC Innovative Plastics, acquired from General Electric Company.



HBL52CM21

HBL74CM23WO





HBL52CM62

HBL52CM61





HBL52CM69C



HBL52CM80C



HBL52CM66V



HBL52CM69V



HBL61CM64

Description

IP20 SUITABILITY.

Accessories Description

20A 125V Twist-Lock® Devices

secure strain relief. IP20 suitability.

secure strain relief. IP20 suitability.

weatherproof boxes. IP44 suitability.

Same as HBL74CM25WOA except gray in color.

Same as HBL74CM25WOA except white in color.

IP44 SUITABILITY. Note: Fits Insulgrip devices only.

Same as HBL60CM31 except white in color.

IP44 SUITABILITY. Note: Fits Valise devices only.

Note: Fits Insulgrip devices only.

Note: \*\*Not UL Listed or CSA Certified.

Yellow single receptacle has Rynite® body and abuse resistant nylon face.

Yellow Insulgrip® plug has rugged nylon housing and cord grip with range of

Yellow Insulgrip connector body has rugged nylon housing and cord with range

Yellow Valise plug has one-piece nylon housing, assembles easily with two screws.

Yellow polycarbonate spring-loaded lift cover for weather-proofing HBL23CM10 receptacle.

Meets the most stringent requirements of UL's three listing categories for weatherproof

plates. Stainless steel screws and neoprene gasket included for mounting to FS/FD type

Yellow Seal-Tite® cover for weatherproofing HBL26CM11 or HBL23CM11 plugs.

Yellow Seal-Tite cover for weatherproofing HBL26CM13 or HBL23CM13 connector

Yellow vinyl Seal-Tite cover for weatherproofing HBL23CM13V or HBL26CM13V

Yellow Seal-Tite cover for weatherproofing HBL23CM11V or HBL26CM11V plugs.

bodies when used on extension cords or adapters. IP44 suitability.

connector bodies. IP44 SUITABILITY. Note: Fits Valise® devices only.

of .36-.93 in. (9-24) that utilizes a unique offset jaws arrangement to provide

Built-in cord grip has range of .33-.72 in. (8.3-18.2). IP20 suitability.

.36–.93 in. (9–24) that utilizes a unique offset jaws arrangement to provide



UL/CSA

Catalog Number

HBL23CM10

HBL23CM11

HBL23CM13

HBL23CM11V

Catalog Number

HBL7425WOA

HBL60CM31\*\*

HBL60CM31W\*\*

HBL60CM32\*\*

HBL60CM32V\*\*

HBL60CM31V\*\*

HBL74CM25WOAW

HBL74CM25WOA



HBL23CM10



HBL23CM11



HBL23CM13



HBL23CM11V



HBL60CM31



HBL60CM31V





HBL60CM32V Rynite® is a registered trademark of E. I. DuPont.



HBL74CM25WOA

# Marine Products 20 Amp, 125 Volt AC Straight Blade Devices 2 Pole 3 Wire

20A 125V AC Straight Blade Devices	20A 125V NEMA 5-20R UI/(SA
Description	Catalog Number
Yellow corrosion-resistant/weather resistant duplex receptacle. Use outdoors or where salt and other corrosive materials are a problem. Accepts both 20A 125V and 15A 125V, 2 pole 3 wire straight blade plugs. <b>IP20 SUITABILITY.</b>	HBL53CM62
Single version of HBL53CM62 duplex yellow receptacle. IP20 suitABILITY.	HBL53CM61
Yellow Insulgrip <sup>®</sup> plug has rugged nylon housing and detachable cord grip with range of .23–.72 in. (5.8–18.3) that utilizes unique offset jaws arrangement to provide secure strain relief. <b>IP20 suitability.</b>	HBL53CM66C
Yellow Insulgrip connector body has rugged nylon housing and cord grip with range of .23–.72 in. (5.8–18.3) that utilizes unique offset jaws arrangement for secure strain relief. <b>IP20 SUITABILITY.</b>	HBL53CM69C
Compact gray nylon panel mount outlet ideal for electric trolling motors and reel applications. Features gasketed spring-loaded lift cover for weatherproofing front and neoprene boot for weatherproofing rear. Accepts both 20A 125V and 15A 125V, 2 pole 3 wire straight blade plugs. <b>IP44 SUITABILITY.</b>	HBL61CM65
Note: See page iv for Weather Resistant description.	

Note. See page in for meather nesistant descript

#### Accessories

Description	Catalog Number
Yellow Seal-Tite <sup>®</sup> cover for weatherproofing straight blade Insulgrip plugs, HBL52CM66C and HBL53CM66C, when used to mate receptacles and connector bodies. Can also be used with Insulgrip connector bodies when mating with flanged inlets. <b>IP44 SUITABILITY.</b> Note: For Insulgrip devices only.	HBL60CM17**
Yellow Seal-Tite cover for weatherproofing straight blade Insulgrip connector bodies, HBL52CM69C and HBL53CM69C, on extension cords and adapters. <b>IP55 surrability.</b> Note: For Insulgrip devices only.	HBL60CM18**
Yellow closure plug used with HBL60CM18 long Seal-Tite cover to prevent water from entering front of device when not in use. <b>IP55 SUITABILITY.</b>	HBL60CM19**
Yellow polycarbonate spring-loaded lift cover for weatherproofing duplex receptacles. Stainless steel screws and neoprene gasket included for mounting to FS/FD type weatherproof boxes. <b>IP20 SUITABILITY.</b> Not CSA certified.	HBL52CM21
Same as HBL52CM21 except white in color.	HBL52CM21W
Same as HBL52CM21 except gray in color.	HBL5221
Same as HBL52CM21 except for mounting to standard boxes.	HBL52CM22
Same as HBL52CM22 except gray in color.	HBL5222
Yellow polycarbonate spring-loaded lift cover for weatherproofing single straight blade receptacles. Stainless steel screws and neoprene gasket included. For mounting to FS/FD type weatherproof boxes. <b>IP44 SUITABILITY.</b> Not CSA certified.	HBL74CM23WO
Same as HBL74CM23WO except gray in color.	HBL7423WO

Note: \*\*Not UL Listed or CSA Certified.



Rynite<sup>®</sup> is a registered trademark of E. I. DuPont.





HBL52CM21W



HBL74CM23WO





HBL53CM62

HBL53CM61



HBL53CM66C



HBL53CM69C



HBL52CM66V



HBL52CM69V



HBL61CM65



HBL7423WO



The Hubbell Twist-Lock® Tester is an exclusive patented design that easily tests the circuit condition without the need for traditional measurement techniques. Whether it is a boater, marina operator or electrician, knowing that power is present at any receptacle or connector is critical. By plugging the tester into an outlet, an LED output will immediately provide the state of the circuit.

An easy to read card is provided with the tester, to help determine if the connections are made properly and in the correct position. This unique NEMA configuration ensures that the proper connection was made through an easy to read output display. It also easily attaches to a tool belt so it is available when needed.

For Testing the Wiring Condition of Receptacles and Connectors

- Quickly diagnose mis-wiring situation or application
- Great for dark, difficult to reach spaces
- No measurement readings to interpret

CONDITIONS CONDITION Correc Open Hot Rev. Polarit Hot & G Rev Open G Hot On N, No Hot Open N 

Catalog Number

HBLT26CM11

- Easy to read LED output and condition tables
- Insulgrip<sup>®</sup> nylon housing for secure gripping
- · Carabiner style clip to secure to work belt
- UL 1436 listed



# Hubbell Twist-Lock® Circuit Tester

onto your tool belt. The Hubbell Circuit Tester is UL and C-UL Listed.

HBLT26CM11

Description Styled and sized like a standard Hubbell Twist-Lock® Plug. Simply plug it in and the LED back panel immediately identifies if the connections are made correctly and are in the correct position, ensuring the device is wired properly. An easy to read card is provided with the tester, to help determine if the connections are correct. This tester is compact and can easily clip



GFT2G



# Additional Testers

Description Catalog Number This unit is designed to measure the trip level of GFCI portables, receptacles, or breakers within GFT2G\* any range from 2 to 7 milliamperes, or the leakage in portable tools or appliances within a leakage range of 1 to 7 milliamperes. It can be used on any AC circuit of 110 to 130V. This outlet circuit tester has a simple arrangement of neon lights which visually indicate correct HBL5200\*\* wiring, reversed polarity, open ground wire, open neutral wire, open hot wire, hot and ground reversed and hot wire on neutral terminal and hot terminal unwired. Simply plug the HBL5200 into a single phase 125V 2 pole 3 wire outlet and the combination of lighted and/or unlighted lamps will immediately indicate the condition of the circuit. The instructions and symbol identification are printed on durable polyester labels permanently attached to the tester. To test other 2 pole 3 wire single phase 125V outlets, use one of the proper adapters shown on page 29.

Note: \*Not UL Listed or CSA Certified. \*\*Not CSA Certified.

# USB Charger Receptacles

More Ways to Charge Faster with Hubbell's line of USB Chargers, available in Type-C, Combination Type A&C or the legacy Type A, all with a USB high power output of 5 Amp 5 Volt DC. Hubbell's USB Charger Duplex Receptacle provides both USB and electrical power in a standard single gang opening. Designed to provide maximum charging for portable electronics, the USB ports are capable of charging two tablets simultaneously.

Hubbell's new weather resistant USB charger receptacle offers a safe and reliable solution, conveniently expanding way to charge portable electronics. Now, being outdoors no longer means worrying about finding a charging source. Weather resistant receptacles comply with Section 406.9 of the National Electrical Code when used with covers.

## Common Features

- LED ON to indicate USB and line voltage power available
- USB stainless steel ports rated for minimum 10,000 insertions and removals
- Complies with battery charging specification BC1.2
- Designed for commercial, industrial and home use
- Compatible with USB 1.1/2.0/3.0 devices, including Apple® products

# **Features and Benefits**



#### **USB** Chargers

- Two Type-C port configurations
- One Type A and one Type-C port
- Two Type A port configurations
- High power 5 Amp, 5 Volt DC USB output
- Tamper-Resistant decorator duplex receptacle



# Weather Resistant Type A&C USB Charger

- One Type A and one Type-C port configurations
- Meets Section 406.9 of NEC<sup>®</sup> with cover
- 5 Amp, 5 Volt USB output
- Power indicating green LED light

Weather	Resistant	USB	Charger	Duplex	Receptacles
weather	nesistant	000	Unarger	Duples	neceptacies

<b>š</b>			
Description	Color	15A 125V AC	20A 125V
<b>Type A&amp;C USB Charger Receptacle</b> , one Type A and one Type-C port configurations, high power 5 Amp, 5 Volt USB output, Tamper-Resistant USB ports rated 10 000 cycles: Commercial Grade	lvory Light Almond White	USB15AC5IWR USB15AC5LAWR USB15AC5WWR	USB20AC5IWR USB20AC5LAWR USB20AC5WWR

Note: Outdoor circuits should be GFCI protected per national and local electric codes. Also available in black, brown and gray. See page iv for Weather and Tamper-Resistant descriptions.

# Standard USB Charger Tamper-Resistant Duplex Receptacles

Description	Color	15A 125V AC
<b>Type-C USB Charger Receptacle</b> , two Type-C port configurations, high power 5 Amp, 5 Volt USB output.	lvory Light Almond White	USB15C5I USB15C5LA USB15C5W
<b>Type A&amp;C USB Charger Receptacle</b> , one Type A and one Type-C port configuration, high power 5 Amp, 5 Volt USB output.	lvory Light Almond White	USB15AC5I USB15AC5LA USB15AC5W
<b>Type A USB Charger Receptacle</b> , two Type A port configurations, high power 5 Amp, 5 Volt USB output.	lvory Light Almond White	USB15A5I USB15A5LA USB15A5W

Note: Also available in black, brown and gray.

See page iv for Tamper-Resistant description.

Apple<sup>®</sup> is a registered trademark of Apple Inc.

NEC® is a registered trademark of the The National Electrical Code.

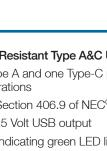


USB15AC5WWR









The American Boat and Yacht Council recommends the use of ground fault protected receptacles in a head, galley, machinery space or on a weather deck. Refer to ABYC "Ground Fault Protection" on page 52.

## New Hubbell Weather Resistant and Extra Heavy Duty Corrosion Resistant Weather and Tamper-Resistant Ground Fault Receptacles

Hubbell now offers a Ground Fault Receptacle for every application.

Hubbell's GFCI offering, with patented self-test technology, continually tests and monitors itself to insure proper functioning.

Hubbell's GFCI Receptacle line-up now includes:

- Standard Commercial Series; for typical standard use
- Weather Resistant Series; meets NEC<sup>®</sup> requirements for weather resistance, UV and corrosion resistance for harsh and damp applications.
- Extra Heavy Duty Corrosion Resistant Series; has high-impact and UV stabilized housing, nickel-plated face contacts, mounting strap and terminals to withstand the most demanding environments and applications.

Ground Faul	t Receptacles	6	WR	WR /TR
Description	Color	OEM Version Standard Series	Marine Packaging Weather Resistant Series	Extra Heavy Duty Series
15A 125V GFCI	lvory	GFRST15I	GFRST52MI	GF5262SGI
receptacle.	Light Almond White	GFRST15LA GFRST15W	GFRST52MLA GFRST52MW	– GF5262SGW
	Yellow	_	-	GF5262SGYEL

Note: Also available in black, brown and gray. See page iv for Weather and Tamper-Resistant descriptions.

Hubbell's GFCI receptacles can be mounted on any standard 2.50 inch (63.5) deep box. A feed-through feature provides protection not only at that receptacle but also at any other receptacle located downstream from it on the same circuit. These devices meet the requirements of The National Electric Code (NEC<sup>®</sup>) and American Boat and Yacht Council Standard and will accept locking fork terminals.

Caution: Ground Fault Receptacles should not be mounted in locations exposed to salt spray nor in the engine room. For GFCI protection of such locations, downstream feeding from an internally located Ground Fault Receptacle is recommended.

	Description	Color	Catalog Number
2	PVC weatherproof lift cover for ground fault receptacles (such as GFRST52M series)	,	CWP26CR
	and Style Line <sup>®</sup> receptacles. For vertical mounting in standard or FS/FD type boxes.	White	CWP26CRW

## Portable Ground Fault Circuit Interrupters (GFCI)

Ideal for providing safety in applications requiring multiple outlets, features gasketed cover to protect outlets not in use. Ensures safety by interrupting power when leakage to ground is 4 to 6 milliamperes. A test button allows the user to test that the GFCI is in working order. This portable solution provides open neutral protection.

Description	Catalog Number
The housing is high-impact yellow polycarbonate as are the liftcovers which protect the receptacles from dirt and damage. Incorporates a 20 Amp GFCI module that can be replaced in the field. The module provides not only ground fault protection, but also contains the no voltage release feature.	
3-outlet plug-in unit. Plugs into boat convenience receptacles to provide ground fault protection.	GFP315A

Note: GFCI devices will not protect against overloads or short circuits.

## 15A 125V GFCI Line Cord Devices

Description	Line Cord Length	Catalog Number
Ideal for personal plug-in protection at marinas and onboard boats when used with pumps, drills, sanders and all portable electrical equipment. GFCI mechanism is watertight and approved for outdoor use. High visibility yellow SJTW-A power cord resists moisture, chemicals and sunlight.	6 ft. (1.8m) 25 ft. (7.6m)	GFP6C15M GFP25C15M

NEC® is a registered trademark of the The National Electrical Code.



GF5262SGYEL

GFP15M



GFP315A



GFP6C15M GFP25C15M



# Marine Products 15 and 20 Amp Receptacles Inside the Boat

# Style Line<sup>®</sup> Decorator Receptacles

- High-impact nylon face resists breaking, chipping and cracking
- Will accept locking fork terminal to comply with ABYC standards
- Available in 4 colors for any decor with matching wall plates
- Smooth, high-gloss finish for rich appearance

e <sup>®</sup> Decorato	r Series	TR		020	O DEO
Color	Standard Duplex	Duplex, Tamper-Resistant	Duplex, Weather and Tamper-Resistant		
Almond Black Brown Gray Ivory Light Almond White	DR15AL DR15BLK DR15 DR15GRY DR15I DR15LA DR15LA DR15WHI	DR15ALTR DR15BLKTR DR15TR DR15GRYTR DR15ITR DR15LATR DR15LATR DR15WHITR	– DR15BLKWRTR DR15WRTR DR15GRYWRTR DR15IWRTR DR15LAWRTR DR15LAWRTR		
		TR		DR15ITR	DR15GRYWRTR
Color	Standard Duplex, Spec. Grade, Side Wired	Duplex, Tamper-Resistant	Duplex, Weather and Tamper-Resistant, Back and Side Wired	0_0	
Almond Black Brown Gray Ivory Light Almond White	CR15AL CR15BLK CR15 CR15GRY CR15I CR15LA CR15LA CR15WHI	CR15ALTR CR15BLKTR CR15TR CR15GRYTR CR15GRYTR CR15ITR CR15LATR CR15UHITR	– BR15BLKWRTR BR15WRTR BR15GRYWRTR BR15IWRTR BR15LAWRTR BR15WHIWRTR		
	Color Almond Black Brown Gray Ivory Light Almond White Color Almond Black Brown Gray Ivory Light Almond	ColorDuplexAlmondDR15ALBlackDR15BLKBrownDR15GrayDR15GRYIvoryDR15ILight AlmondDR15LAWhiteDR15WHIColorStandard Duplex, Spec. Grade, Side WiredAlmondCR15ALBlackCR15BLKBrownCR15GrayCR15GRYIvoryCR15GrayCR15GRYIvoryCR15ILight AlmondCR15LA	Standard       Duplex, Tamper-Resistant         Almond       DR15AL       DR15ALTR         Black       DR15BLK       DR15BLKTR         Brown       DR15       DR15TR         Gray       DR15GRY       DR15GRYTR         Ivory       DR15I       DR15LATR         Light Almond       DR15LA       DR15LATR         White       DR15WHI       DR15WHITR         Standard Duplex, Spec. Grade,         Side Wired       Tamper-Resistant         Almond       CR15AL       CR15ALTR         Black       CR15BLK       CR15BLKTR         Jord CR15AL       CR15ALTR       DR15UHTR         Vory       CR15       CR15R         Gray       CR15GRY       CR15GRYTR         Vory       CR15       CR15TR         Gray       CR15GRY       CR15GRYTR         Vory       CR15I       CR15TR         Light Almond       CR15LA       CR15ITR         Light Almond       CR15LA       CR15ITR	Standard       Duplex,       Tamper-Resistant       Duplex,       Weather and         Almond       DR15AL       DR15ALTR       -         Black       DR15BLK       DR15BLKTR       DR15BLKTR       DR15BLKWRTR         Brown       DR15       DR15GRY       DR15GRYTR       DR15GRYWRTR         Vory       DR151       DR15ITR       DR15IWRTR       DR15IWRTR         Light Almond       DR15UH       DR15WHI       DR15UHTR       DR15UWRTR         Vory       DR15LA       DR15UHTR       DR15UWRTR       DR15UWRTR         Vory       DR15LA       DR15UHTR       DR15UWRTR       DR15UWRTR         Vory       DR15LA       DR15UHTR       DR15UWRTR       DR15UWRTR         Vhite       DR15WHI       DR15UHTR       DR15UWRTR       DR15UWRTR         Color       Standard Duplex, Spec. Grade,       Duplex, Tamper-Resistant       Duplex, Weather and Tamper-Resistant, Back and Side Wired         Almond       CR15AL       CR15ALTR       -         Black       CR15BLK       CR15BLKTR       BR15BLKWRTR         Brown       CR15       CR15TR       BR15BLKWRTR         Gray       CR15GRY       CR15GRYTR       BR15GRYWRTR         Mory       CR15I	Standard Duplex       Duplex, Tamper-Resistant       Duplex, Weather and Tamper-Resistant       Duplex, Weather and Tamper-Resistant         Almond       DR15AL       DR15ALTR       -         Black       DR15BLK       DR15BLKTR       DR15BLKTR         Brown       DR15       DR15TR       DR15SRYR         Gray       DR15GRY       DR15GRYTR       DR15IWRTR         Vory       DR151       DR15ITR       DR15LATR         Uight Almond       DR15SLA       DR15SWHITR       DR15LATR         DR15SWHI       DR15SWHITR       DR15SLATR       DR15SUHITR         Vory       DR15SWHI       DR15SUHITR       DR15SUHITR         Vory       DR15SWHI       DR15SUHITR       DR15SUHITR         Vory       DR15SWHI       DR15SUHITR       DR15SUHITR         Vory       Standard Duplex, Standard Duplex, Side Wired       Duplex, Tamper-Resistant, Tamper-Resistant       Duplex, Weather and Tamper-Resistant, Back and Side Wired         Almond       CR15AL       CR15ALTR       -         Gray       CR15AL       CR15ALTR       -         Black       CR15BLK       CR15BLKTR       BR15WRTR         Brown       CR15       CR15GRYTR       BR15URWRTR         Gray       CR15GRY

See page iv for Tamper and Weather Resistant descriptions.

# **Extra Heavy Duty Single Receptacles**

Description	Color	Catalog Number
15A 125V single receptacle.	Brown	HBL5251
	lvory	HBL52511
20A 125V single receptacle.	Brown	HBL5361
	lvory	HBL5361I
Correction Posistant Popontaclos		WR
Corrosion Resistant Receptacles	Color	Catalog Number
Description	Color	Catalog Number
Description 15A 125V yellow corrosion resistant duplex receptacle.	Color Yellow	Catalog Number HBL52CM62
Description		0

#### **Special Application Illuminated Receptacle** Color Catalog Number Description HBL8200ILI Illuminated receptacle 15A 125V grounding. A high quality lvory receptacle with an illuminated face. Ideal for use in halls or as a gentle night light.

Note: See page iv for Weather Resistant description.



HBL5251



**BR15IWRTR** 

HBL53611





HBL52CM62I

HBL8200ILI
















HBL1281



HBL17CM50



HBL6079

# **Commercial Series**

Description	Toggle Color	Catalog Number
15A single-pole toggle switch for controlling	Black	CS115BK
AC load from one point.	Brown	CS115
	Gray	CS115GY
	lvory	CS115I
	Light Almond	CS115LA
	White	CS115W
15A three-way toggle switch for controlling	Black	CS315BK
AC load from two points.	Brown	CS315
	Gray	CS315GY
	lvory	CS315I
	Light Almond	CS315LA
	White	CS315W

Note: All devices above will accept locking fork terminal to comply with ABYC standards.

# **Special Application Series**

1	cheeren hhueren erree	
	Description	Catalog Number
	20A 120V toggle switch with LED lamp set in ivory handle. Handle illuminates when switch is in "OFF" position.	HBL1221IL
1PL	20A 120V three-way toggle switch with LED illuminated ivory handle for controlling AC load from two points. Handle illuminates when "OFF".	HBL1223IL
	20A 120V single-pole toggle switch with LED lamp set in clear red handle. Handle illuminates when switch is "ON". Serves as instant reminder that current is flowing to an appliance.	HBL1221PL
	20A 120V three-way toggle switch with LED for controlling AC load from two points. Red handle illuminates when "ON".	HBL1223PL
	Single-pole PresSwitch <sup>®</sup> for controlling AC load from one point. Switch activated brown button.	HBL1281
	Same as HBL1281 except ivory button.	HBL12811
	Three-way PresSwitch for controlling AC load from two points. Switch activated brown button.	HBL1283*
	Same as HBL1283 except ivory button.	HBL1283I*

# Accessories

Description	Catalog Number
Yellow neoprene weatherproof plate for use only with PresSwitches. PresSwitch button is activated when bubble is pressed. Not CSA certified.	HBL17CM50*
Clear silicone rubber weatherproof bubble plate for use with all AC toggle switches and PresSwitches. Also ideal for use with lighted handle toggle switches. Not CSA certified.	HBL1795
Plastic switch/receptacle box. Measures 3.281" x 2.188" x 2.50" (83.3 x 55.6 x 63.5) deep. For mounting in walls without studs. A support strap is provided which pulls box tightly against back side of wall.	HBL6079**
Note: *Not UL Listed.	

\*\*Not CSA Certified.



HBL1795	



# Wallplate Features

Nylon plates-virtually unbreakable

- Rounded corners for stylish look
- Reinforced ribs for extra strength
- Screws are factory-inserted for fumble-free installation

### Stainless Steel plates

- Type 302/304
- Non-magnetic
- Ideal for highly corrosive environments

		<b>.</b> .	-	nooth Nylon		Smooth Metal
escription		Color	Standard	Mid-Size	Material	Catalog Number
	1-Gang,	Black	NP1BK	NPJ1BK	Brass	SB1
æ	1-Toggle	Brown	NP1	NPJ1	Stainless Steel	SS1
		Gray	NP1GY	NPJ1GY		
		lvory	NP1I	NPJ1I		
œ		White	NP1W	NPJ1W		
				-		
	1-Gang,	Black	NP8BK	NPJ8BK	Brass	SB8
	1-Duplex	Brown	NP8	NPJ8	Stainless Steel	SS8
		Gray	NP8GY	NPJ8GY		
		lvory	NP8I	NPJ8I		
		White	NP8W	NPJ8W		
		, , , , , , , , , , , , , , , , , , ,				
Ð	1-Gang,	Black	NP26BK	NPJ26BK	Brass	SB26
	1-Decorator	Brown	NP26	NPJ26	Stainless Steel	SS26
		Gray	NP26GY	NPJ26GY		
		lvory	NP26I	NPJ26I		
		White	NP26W	NPJ26W		
0		v vi iito				
	2-Gang,	Black	NP2BK	NPJ2BK	Brass	SB2
D D	2-Toggle	Brown	NP2	NPJ2	Stainless Steel	SS2
		Gray	NP2GY	NPJ2GY		
		lvory	NP2I	NPJ2I		
D D		White	NP2W	NPJ2W		
	0.0000	Dia	NDOODI			0.000
	2-Gang,	Black	NP82BK	NPJ82BK	Brass	SB82
	2-Duplex	Brown	NP82	NPJ82	Stainless Steel	SS82
D D		Gray	NP82GY	NPJ82GY		
		lvory	NP82I	NPJ82I		
		White	NP82W	NPJ82W		
	0 Cong	Plask	NDOGODIZ		Proco	SB060
D D	2-Gang,	Black	NP262BK	NPJ262BK	Brass	SB262
	2-Decorator	Brown	NP262	NPJ262	Stainless Steel	SS262
		Gray	NP262GY	NPJ262GY		
		lvory	NP262I	NPJ262I		
		White	NP262W	NPJ262W		
and the second second	2-Gang	Black	NP18BK	NPJ18BK	Brass	SB18
	2-Gang,					
0	1-Toggle,	Brown	NP18	NPJ18	Stainless Steel	SS18
D D	1-Duplex	Gray	NP18GY	NPJ18GY		
		lvory	NP18I	NPJ18I		
Ð		White	NP18W	NPJ18W		
	2-Gang,	Black	NP126BK	NPJ126BK	Brass	SB126
D	1-Toggle,	Brown	NP126	NPJ126	Stainless Steel	SS126
(U)					Juli 11622 Steel	33120
	1-Decorator	Gray	NP126GY	NPJ126GY		
Ø		lvory	NP1261	NPJ126I		
a a		White	NP126W	NPJ126W		
	1-Gang,	Black	NP7BK	NPJ7BK	Brass	SB7
Ð	1-Single	Brown	NP7	NPJ7	Stainless Steel	SS7
	1.40" Dia. Hole	Gray	NP7GY	NPJ7GY		
	1.40 DIA. LIVIE	lvory	NP7GT NP7I	NPJ7G1 NPJ7I		
D		White	NP7W	NPJ7I NPJ7W		
	1-Gang,	Black	NP13BK	NPJ13BK	Brass	SB13
Ð	1-Blank,	Brown	NP13	NPJ13	Stainless Steel	SS13
Û		0				
Û	Box Mount	Gray	NP13GY	NPJ13GY		
Φ		Gray Ivory White	NP13GY NP13I NP13W	NPJ13GY NPJ13I NPJ13W		

Marine Products Communication Frames and Connectors

# Hubbell Now Offers The Ability To Put 2 or 3 Communication Devices In a Single, Style Line® Plate

Any combination of phone (6-position jack), cable TV (F-type connector) and Category 5e modular data jacks can be assembled onto a 2-port or 3-port frame—each sold individually so you can customize them as needed. Or the highly popular phone and cable TV combination is available with the frame and matching wallplate under a single catalog number, in all the popular colors.


Finally-a single communications plate that can take the place of 2 or 3 plates-available from a company you can trust for superior quality.

Hubbell's Marine communication frames and connectors deliver high quality data and multimedia transmission to the point of connection. Hubbell's 2 and 3 port Style Line<sup>®</sup> frames and leading edge connections allow for customized configurations. Install Hubbell's Marine communication offering and be assured a reliable connection.



NS783I





NSJUW



SFFGEI

# 2 Port Communication Frame, Fully Loaded (6-Position Phone Jack, F-Type Cable TV Jack and Style Line<sup>®</sup> Plate Included)

Color	No. of Ports	Connection Type	Catalog Number
lvory	2	USOC, F-Type	NS783I
White	2	USOC, F-Type	NS783W

# Style Line<sup>®</sup> Frames, 2 Port and 3 Port Unloaded

Color	No. of Ports	Connection Type	Catalog Number
Black	2	_	NS612BK
Gray	2	_	NS612GY
lvory	2	_	NS612I
White	2	_	NS612W
Black	3	_	NS613BK
Gray	3	_	NS613GY
lvory	3	_	NS613I
White	3	_	NS613W

#### **Category 6 Modular Keystone Jacks**

Color	or Wiring		Catalog Number	
Black	T568A/T568B	8-Positions	NSJ6BK	
Gray	T568A/T568B	8-Positions	NSJ6GY	
lvory	T568A/T568B	8-Positions	NSJ6I	
White	T568A/T568B	8-Positions	NSJ6W	

#### **Category 5e Modular Keystone Jacks**

Color	Wiring	No. Positions	Catalog Number
Black	T568A/T568B	8-Positions	NSJ5EBK
Gray	T568A/T568B	8-Positions	NSJ5EGY
lvory	T568A/T568B	8-Positions	NSJ5EI
White	T568A/T568B	8-Positions	NSJ5EW

#### **USOC Modular Keystone Jacks**

Color	Wiring	No. Positions	Catalog Number
Black	USOC	6-Positions	NSJUBK
Gray	USOC	6-Positions	NSJUGY
lvory	USOC	6-Positions	NSJUI
White	USOC	6-Positions	NSJUW

#### **F-Type Connector Keystone**

Color	Catalog Number
Black	SFFGBK
Gray	SFFGGY
lvory	SFFGEI
White	SFFGW



# Marine Products Non-Metallic While-In-Use Weatherproof Covers

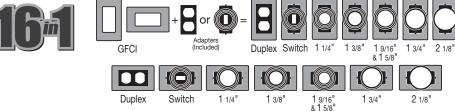
Boatyard Accessory Items

# Non-Metallic While-In-Use Weatherproof Covers

- High-impact polycarbonate construction provides maximum durability
- Patented keyhole mounting system allows installation in under a minute
- Includes attached gasket and mounting hardware
- Pre-configured for GFCI with patented knockout technology for alternate devices
- Lockable tab
- NEMA 3R rated
- EXTRA DUTY<sup>®</sup> 5800 Series covers meet or exceed the extra duty rating per UL 514D and are NEMA 3R rated
- 2017 NEC<sup>®</sup> Compliant (Article 406.9A & B)
- cULus Listed

# 1-Gang Weatherproof Covers for Vertical or Horizontal Mounting

Description	Standard	EXTRA DUTY®
Non-metallic, black (standard) or gray (extra duty) with clear tinted cover, while-in-use, 16-in-1 configurations below.	RW57300	RW58300
Jumbo, non-metallic, black (standard) or gray (extra duty) with clear tinted cover, while-in-use, 16-in-1 configurations below.	RW57350	RW58350







RW57300

RW58300





RW58350

# 2-Gang Weatherproof Covers for Vertical Mounting Only

Description	Standard	EXTRA DUTY®
Non-metallic, black (standard) or gray (extra duty) with clear	RW57750	RW58750
tinted cover, while-in-use, 55-in-1 configurations below		

Note: Required by the NEC<sup>®</sup> for while-in-use outdoor power distribution. Thermoplastic covers provide protection for use in wet locations with the cover closed, NEMA<sup>®</sup> 3R rated. Meets 2017 NEC 406.9 – receptacles in damp or wet locations. Holes for padlocks are .40 inch.



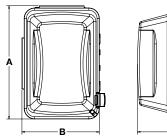


RW58750



Multiple combinations of duplex, GFCI, switch, and rounds: 1 1/4", 1 3/8", 1 9/16", 1 5/8", 1 11/16", 2 1/8", 2 /4", 2 7/16"

## Product Dimensions Inches (mm)



	1-G	ang	Jumbo,	1-Gang	2-0	Gang
	Standard	EXTRA DUTY®	Standard	EXTRA DUTY®	Standard	EXTRA DUTY®
А	5.54" (140.7)	5.90" (149.9)	5.54" (140.7)	5.92" (150.4)	5.54" (140.7)	5.54" (140.7)
В	3.79" (96.3)	4.18" (106.2)	3.79" (96.3)	4.20" (106.7)	5.43" (137.9)	5.43" (137.9)
С	3.07" (78.0)	3.00" (76.2)	5.08" (129.0)	5.10" (129.5)	3.07" (78.0)	3.07" (78.0)

NEC<sup>®</sup> is a registered trademark of the The National Electrical Code. NEMA<sup>®</sup> is a registered trademark of The National Electrical Manufacturers Association.

T

Dimensions in Inches (mm)

Boatyard Accessory Items

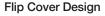
# Stainless Steel Weatherproof and Watertight Flip Covers

Stainless steel weatherproof flip covers are suitable for use in applications where corrosion and sanitation are vital concerns. Heavy duty #316 stainless steel provides an excellent finish and superior corrosion resistance in all applications. Models listed are typically used in indoor/outdoor applications such as, food/ chemical processing, pharmaceutical and water treatment facilities. Meets Section 406.9 of NEC®.

- UL Type 3R:
  - Rain-tight and sleet (Ice) resistant - Self-closing lid
- UL Type 4X: - Watertight, dust-tight and corrosion resistant for wash-down application
- Latching cover



## **Features and Benefits**



- Manufactured in heavy duty #316 stainless steel for increased corrosion resistance
- Polished finish for a clean aesthetic appearance
- · Smooth surfaces to allow ease of cleaning
- Horizontal and vertical mounting positions
- Duplex and GFCI versions



#### Self-Closing Design

- Self-closing cover
- Neoprene gasket on underside of cover; for sealing when the cover is closed



HBLSS83R



HBLSS263R



HBLSS84X



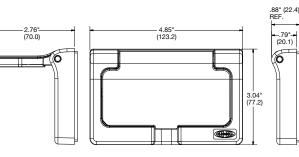
Dimensions in Inches (mm)

### **Stainless Steel Weatherproof Flip Covers**

Description	Catalog Number
1-Gang, stainless steel duplex, 3R, self-closing cover.	HBLSS83R
1-Gang, stainless steel GFCI, 3R, self-closing cover.	HBLSS263R
1-Gang, stainless steel duplex, 4X, latching cover.	HBLSS84X
1-Gang, stainless steel GFCI, 4X, latching cover.	HBLSS264X

#### Product Dimensions Inches (mm)

Catalog Number	Height	Width	Depth	Opening
HBLSS83R	3.04" (77.2)	4.85" (123.2)	.88" (22.4)	2.62" (66.5)
HBLSS263R	3.04" (77.2)	4.85" (123.2)	.88" (22.4)	2.76" (70.0)
HBLSS84X	3.04" (77.2)	4.85" (123.2)	.88" (22.4)	2.62" (66.5)
HBLSS264X	3.04" (77.2)	4.85" (123.2)	.88" (22.4)	2.76" (70.0)



Specifications	
Base & Cover	Stainless Steel
Hinge Pin & Spring	Stainless Steel
Base & Cover Gasket	Elastomer
Back Gasket	Eva Form
Ground Screw	Steel, Zinc Plated
Mounting Screw	Stainless Steel

NEC® is a registered trademark of the The National Electrical Code.









Boatyard Accessory Items

# Marine Grade Weatherproof Plates

Description	Color	Catalog Number
Thermoplastic vertical spring-loaded lift cover plate for weatherproofing ground fault receptacles and decorator-type devices. Marine drip-proof rated with stainless steel hardware. <b>IP44 SUITABILITY.</b>	Gray Yellow	HBL5226 HBL52CM26
Same as above except for horizontal mounting.	Gray Yellow	HBL5226H HBL52CM26H
Valox <sup>®</sup> spring-loaded lift cover for weatherproofing duplex receptacles. Stainless steel screws and neoprene gasket included for mounting to FS/FD type weatherproof boxes. <b>IP20 surtability.</b>	Gray Yellow White	HBL5221 HBL52CM21 HBL52CM21W
Same as HBL52CM21 except for mounting to standard boxes.	Gray Yellow	HBL5222 HBL52CM22
Valox spring-loaded lift cover for weatherproofing single straight blade receptacles. Stainless steel screws and neoprene gasket included. For mounting to FS/FD type weatherproof boxes. <b>IP44 suitability.</b>	Gray Yellow	HBL7423WO HBL74CM23WO
Valox spring-loaded lift cover for weatherproofing old style 26CM10 receptacle. Meets the most stringent requirements of UL's three listing categories for weatherproof plates. Stainless steel screws and neoprene gasket included for mounting to FS/FD type weatherproof boxes. IP44 suitABILITY.	Gray Yellow	HBL7424WO HBL74CM24WO
Valox spring-loaded lift cover for weatherproofing HBL26CM10 receptacle. Meets the most stringent requirements of UL's three listing categories for weatherproof plates. Stainless steel screws and neoprene gasket included for mounting to FS/FD type weatherproof boxes. <b>IP44 SUITABILITY.</b>	Gray Yellow White	HBL7425WOA HBL74CM25WOA HBL74CM25WOAW
Valox lift cover for weatherproofing 50A receptacles. Meets requirements of the most stringent of UL's three listing categories for weatherproof plates. Stainless steel screws and a neoprene gasket included. For mounting to FS/FD type weatherproof boxes. <b>IP44 SUITABILITY.</b>	Gray Yellow	HBL7774WO HBL77CM74WO

# **Commercial Grade Weatherproof Plates**

Available in a host of configurations—Twist-Lock<sup>®</sup> and straight blade receptacles in single or duplex as well as switches—these plates are perfect for marine use. The PVC resists deterioration over time and has high tensile and impact strength. Each plate comes with a tightly sealing, rubberized gasket and a super strong lift cover spring.

Description	Catalog Number
Gray thermoplastic weatherproof lift cover for toggle switches (such as CS115). For vertical mounting in standard or FS/FD type boxes.	HBL5201
Gray PVC weatherproof lift cover for duplex receptacles (such as HBL52CM62). For vertical mounting in standard or FS/FD type boxes.	CWP8CR
Gray PVC weatherproof lift cover for ground fault receptacles (such as GF5252MGYA) and Style Line® receptacles. For vertical mounting in standard or FS/FD type boxes.	CWP26CR
Same as CWP26CR except white in color.	CWP26CRW





HBL5201



(YL) (SP)

HBL52CM26



HBL52CM21W



HBL52CM26H



HBL52CM21



HBL74CM23WO



HBL77CM74WO

# Marine Products Marine Grade Dockside Boxes and Covers

Boatyard Accessory Items

# Marine Grade Dockside Boxes and Covers

30 cu. in. FD box made of high impact thermoplastic material. Accepts duplex and single receptacles up to 50A Twist-Lock<sup>®</sup>.



# Features and Benefits



# • 3/4 "NPT and 1" NPT threaded hub options

Housing Design

- 30 cu. in. FD box made of high impact
- So cu. II. To box made of high high thermoplastic material
  External mounting feet, accepts
- #10 screw
- Stainless steel mounting/grounding bracket



HBL60CM83A



.....







HBL6082

# FD Boxes, Angled Adapters, Kits and Covers

Boxes	Gray	White	Yellow
(2) ¾" NPT Hubs, FD Boxes	HBL6083	HBL60CM83WA	HBL60CM83A
(2) 1" NPT Hubs, FD Boxes	HBL6084	HBL60CM84WA	HBL60CM84A
Adapters*			
55° Angle Adapters	HBL6055*	HBL60CM55W*	HBL60CM55*
Kits			
(2) ¾" NPT Hubs, Box/Adapter Kits	HBL6083AK	HBL60CM83WAK	HBL60CM83AK
(2) 1" NPT Hubs, Box/Adapter Kits	HBL6084AK	HBL60CM84WAK	HBL60CM84AK
Covers			
Blank Cover Plates	HBLP14FS	HBL60CM88W	HBL60CM88

Note: \*Adapters are not UL Listed, nor UL Type 4X. For UL Type 4X rating, use receptacles in a FD box.

# Marine Grade Dockside Boxes and Covers

Description	Catalog Number
Black phenolic type FS (shallow) weatherproof box has two ¾ in. (19.1) I.P.S. molded-in knockouts. 4.56 in. H x 2.94 in. W x 2.19 in. D (115.9H x 74.6W x 55.6D) and has 16 cubic inch capacity.	HBL6080OS
Black non-metallic FS box with ¾ in. threaded hubs used for mounting phone and TV outlets and PH6595 recreational vehicle inlet. Cord connector included for strain relief and to maintain watertight integrity of box when cable is used. PVC adapter also included for connection of PVC conduit to box.	PH6619
Black phenolic junction box with four ¾ in. (19.1) I.P.S. molded-in knock-outs. Has 4.13 in. (104.8) diameter and is 1.88 in. (47.6) deep.	HBL6081
Phenolic blank cover, ¼ in. (6.4) thick, for HBL6081 box.	HBL6082
Black phenolic blank cover plate for HBL6080OS.	HBL6087
Yellow Valox <sup>®</sup> blank cover plate for use with FS and FD type boxes.	HBL60CM88

Valox<sup>®</sup> is a trademark of SABIC Innovative Plastics, acquired from General Electric Company.

www.hubbell.com/wiringdevice-kellems/en/hubbell-marine

Housing Design

#8 screw

bracket

• 55° angle adapter (15 cu. in.)

• External mounting feet, accepts

• Stainless steel mounting/grounding

# Non-Metallic Vapor-tight Incandescent Fixtures

These non-metallic, vapor-tight incandescent fixtures offer long life and trouble-free lighting in wet locations in marinas and on boats. Some features of these new units are:

- UV resistant, gray, glass filled thermoplastic polyester box, mounting adapters and globe guards resists abuse and harmful effects of the elements
- Excellent temperature operating range of -40°F (-40°C) to +302°F (150°) for use in areas with wide temperature variations or extreme ambient temperatures
- High temperature silicone gasketing maintains integrity and molded threads for ease of installation/removal
- Heat resistant glass globe withstands thermal shock in wet locations and has thread type mounting to assure weathertight sealing
- High strength protective globe guard helps prevent accidental globe and lamp breakage
- Accommodates Type A incandescent lamps up to 150 watts
- UL 1598 Standard for luminaries
- UL 1598A Marine type luminaries

#### Lighting and Lighting Fixtures

Description	Catalog Number
Ceiling mount non-metallic, vapor-tight incandescent luminaries including the fixture, mounting box, guard and heat resistant glass globe. Accepts up to 150 watt Type A incandescent lamp (not included).	NVX15GHGA
Pendant mount non-metallic, vapor-tight incandescent luminaries including fixture, mounting cap, guard and heat resistant glass globe. Accepts up to 150 watt Type A incandescent lamp (not included).	NVA15GHGA
Wall mount bracket only to adapt NVX15GHGA ceiling mount fixture to a wall mount fixture. Order NVBA and NVX15GHGA to get wall mount fixture.	NVBA
Replacement guard to NVX15GHGA and NVA15GHGA.	NVGA
Heat resistant replacement globe for NVX15GHGA and NVA15GHGA. Made of tempered glass.	VCGP100

## Nylon Watertight Strain Relief Cord Connectors

These Hubbell nylon cord connectors provide strain relief and a watertight seal where cable enters a piece of equipment, panel, or box. A patented GOTCHA® ring, with a split and hinge design, allows for better adjustment to the cord as the connector nut is tightened, providing superior cord gripping compared to other types. A soft neoprene bushing compresses to keep liquids out and allows the nut to be easily tightened.

Description Catalog Number A gray male PVC adapter with ¾ in. NPT pipe thread for adapting PVC conduit to FS and FD HBL6085 boxes with ¾ in. NPT hub (HBL6080, HBL6080OS, HBL60CM83). Not UL Listed.

Description	NPT Hub Size	Diameter Range	Catalog Number
Straight nylon cord connector	½ in.	.25–.38 in. (6.4–9.5)	HBL10CM22S
	½ in.	.38–.50 in. (9.5–12.7)	HBL10CM23S
	3⁄4 in.	.38–.50 in. (9.5–12.7)	HBL10CM35S
	3⁄4 in.	.50–.63 in. (12.7–15.9)	HBL10CM36S
	3⁄4 in.	.63–.75 in. (15.9-19.1)	HBL10CM37S
	1.0 in.	.63–.75 in. (15.9-19.1)	HBL10CM41S







NVA15GHGA





**VCGP100** 



HBL6085



HBL10CM22S

# **Codes and Specifications**

#### ABYC Standard, July 2015, E-11 Excerpts.

**11.4 DEFINITIONS** – For the purposes of this standard, the following definitions apply.

**11.4.11** Equipment Leakage Circuit Interrupter (ELCI) - A residual current device which detects equipment ground fault leakage current and disconnects all current carrying conductors from the supply source at a preset trip threshold.

**11.4.14** Ground fault circuit interrupter (GFCI) - A device intended for the protection of personnel that functions to de-energize a circuit, or portion thereof, within an established period of time when a current to ground exceeds some predetermined value that is less than that required to operate the overcurrent protective device of the supply circuit.

**11.4.34** Watertight - Constructed so that water will not enter the enclosure under the test conditions specified in NEMA Standard 250, Type 6P or IEC Standard 60529 Type IP67.

**11.4.35** Weatherproof - Constructed or protected so that exposure to the weather will not interfere with successful operation under the test conditions specified in NEMA Standard 250, Type 3 or IEC Standard 60529 Type IP54.

#### 11.11 GROUND FAULT PROTECTION - AC SYSTEMS

**11.11.1** An Equipment Leakage Circuit Interrupter (ELCI) or Type A Residual Current Device (RCD) shall be installed with or in addition to the main shore power disconnect circuit breaker(s) or at the additional overcurrent protection as required by E-11.10.2.8.3 whichever is closer to the shore power connection.

**11.11.1.1** Trip level shall be a maximum of 30mA. The trip time shall be a maximum of 100ms.

#### 11.11.1.4 The ELCI shall be readily accessible.

Note: A ground fault circuit interrupter (GFCI) may be used on single phase AC circuits to provide additional protection for personnel and equipment.

**11.11.5** GFCI receptacle devices shall meet the requirements of Underwriters Laboratories' standard UL 943, Ground Fault Circuit Interrupters and the requirements of UL 498, Electrical Attachment Plugs and Receptacles.

Note: GFCI receptacle devices may be installed as part of a convenience outlet installation either in single outlet applications or in multiple feed through installations. (See E-11.13.3.5)

#### 11.12 SWITCHES

**11.12.1.1** Switches shall have voltage ratings not less than the system voltage, current ratings not less than the connected load and shall be rated for the type of load, i.e., inductive or resistive.

**11.12.3.1** Switches used in branch circuits shall simultaneously open all ungrounded conductor(s) of the branch circuit.

#### **11.13 PLUGS AND RECEPTACLES**

11.13.1.1 Receptacles shall be installed in locations not normally subject to rain, spray, or flooding but if receptacles are used in such areas the following shall apply:

# 11.13.1.1.1 Receptacles installed in locations subject to rain, spray, or splash shall be weatherproof when not in use.

Note: Weatherproofing may be provided by means such as spring-loaded, self-closing, or snap type receptacle covers.

**11.13.1.1.2** Receptacles installed in areas subject to flooding or momentary submersion shall be of a watertight design as may be provided by a threaded, gasketed cover.

**11.13.1.3** Receptacles and matching plugs used on AC systems shall not be interchangeable with receptacles and matching plugs used on DC systems.

**11.13.3.1** Receptacles shall be installed in boxes that meet the requirements of UL 514A, Metallic Outlet Boxes, or 514C, Non-metallic Outlet Boxes, Flush Device Boxes And Covers.

**11.13.3.2** Receptacles shall be of the grounding type with a terminal provided for the grounding (green) conductor as shown in Figure 11, Figure 12 and Figure 13 of ABYC E-11.

**11.13.3.3** Power wiring for receptacles shall be connected so that the grounded (white) conductor attaches to the terminal identified by the word "white" or a light color (normally white or silver). The ungrounded conductor(s) shall be attached to the terminal(s) identified by a dark color (normally brass or copper) and, optionally, the letters X, Y and Z or L1, L2 and L3.

**11.13.3.4** A branch circuit supplying a combination of receptacle loads and permanently connected loads shall not supply permanently connected loads in excess of the following:

11.13.3.4.1 600 watts for a 15 ampere circuit.

11.13.3.4.2 1000 watts for a 20 ampere circuit.

**11.13.3.5** If installed in a head, galley, machinery space, or on a weather deck, the receptacle shall be protected by a Type A (nominal 5 milliamperes) Ground Fault Circuit Interrupter (GFCI). (See E-11.11.)

Note: GFCI receptacle devices are not necessarily ignition protected per E-11.5.1.4.

#### 11.6.2.2 SHORE POWER

**11.6.2.2.2.1** Power Inlet - The receptacle, or receptacles, installed to receive a connecting cable to carry AC shore power aboard shall be a male type connector.

**11.6.2.2.2.2** Power inlets installed in locations subject to rain, spray, or splash shall be weatherproof whether or not in use.

**11.6.2.2.2.1** Power inlets installed in areas subject to flooding or momentary submersion shall be watertight whether or not in use.

**11.6.2.2.2.3** Metallic power inlets installed on metallic or carbon fiber reinforced boats using an isolation transformer or a galvanic isolator shall be insulated from metallic structure and components. On non-metallic boats using an isolation transformer or a galvanic isolator the power inlet shall be insulated from metallic components connected to the boat's ground.

**11.6.2.2.1.1** Shore Power Cable – On each boat equipped with an AC shore power system, a shore power cable that contains the conductors for the power circuit and a grounding (green) conductor shall be provided.

**11.6.2.2.1.2** Except where the shore power cable is permanently connected to the boat, the boat end of this cable shall be terminated with a locking and grounding female type connector to match the boat power inlet. (See Figure 12 and Figure 13 of ABYC E-11).

**11.6.2.2.1.3** The shore power cable shall be flexible cord with the minimum properties of Type SOW, STW, STOW, SEOW, or STOOW and shall be suitable for outdoor use. The shore connection end of this cable shall be fitted with a locking and grounding type plug with the required number of poles and shall comply with Article 555 of the National Electrical Code. (See Figure 13 and Table VII-A of ABYC E-11).

EXCEPTION: Pin and sleeve devices in accordance with Figure 14 of ABYC E-11.

# Marine Products Catalog Number Index

Catalog Number	Page	Catalog Number	Page	Catalog Number	Page	Catalog Number	Page
BB100N	20, 21	CWP8CR	49	HBL26CM13V	12	HBL61CM03	9
BB201W	-	CWP26CR		HBL31CM28		HBL61CM03LED	
BB301W	24	CWP26CRW	42.49	HBL31CM29		HBL61CM03W	
BB601W		DR15	,	HBL32AITSS		HBL61CM03WLED	
BB1001W		DR15AL		HBL32AITSSB		HBL61CM05	
BB1002W	-	DR15ALTR		HBL32AITW		HBL61CM05LED	
BR15BLKWRTR		DR15BLK		HBL47CM00		HBL61CM05W	
BR15GRYWRTR		DR15BLKTR		HBL47CM15		HBL61CM05WLED	
BR15IWRTR		DR15BLKWRTR		HBL47CM16		HBL61CM08	
BR15LAWRTR		DR15GRY		HBL47CM20C		HBL61CM08LED	
BR15WHIWRTR		DR15GRYTR		HBL47CM29C		HBL61CM08W	
BR15WRTR		DR15GRYWRTR		HBL50AITSS		HBL61CM08WLED	
CA100		DR15I		HBL50AITSSB		HBL61CM22	
CC100	-	DR15ITR		HBL50AITW		HBL61CM22W	
CR15		DR15IWRTR		HBL52CM21 36, 3		HBL61CM25	
CR15AL		DR15LA		HBL52CM21W3		HBL61CM42	
CR15ALTR		DR15LATR		HBL52CM22 36, 3		HBL61CM42LED	
CR15BLK		DR15LAWRTR		HBL52CM26		HBL61CM42W	
CR15BLKTR		DR15TR		HBL52CM26H		HBL61CM42WLED	
CR15GRY		DR15WHI		HBL52CM61		HBL61CM43	
CR15GRYTR		DR15WHITR		HBL52CM62		HBL61CM43LED	
CR15I	43	DR15WHIWRTR		HBL52CM62I	37, 43	HBL61CM52	
CR15ITR		DR15WRTR	43	HBL52CM66C		HBL61CM52LED	17
CR15LA	43	FT202W		HBL52CM66V	37	HBL61CM52W	17
CR15LATR	43	FW60100	20, 21, 24	HBL52CM69C	37	HBL61CM52WLED	17
CR15TR	43	GF5262SGI		HBL52CM69V	37	HBL61CM53	15
CR15WHI	43	GF5262SGW	42	HBL52CM80C	37	HBL61CM53LED	15
CR15WHITR	43	GF5262SGYEL	42	HBL53CM61	39	HBL61CM54	29
CR16277	14	GFP6C15M	42	HBL53CM62	39	HBL61CM55	29
CR16279	16	GFP15M	42	HBL53CM66C	39	HBL61CM56	29
CR16914	32	GFP25C15M	42	HBL53CM69C	39	HBL61CM64	37
CS50EXT4	19	GFP315A	42	HBL60CM17	37, 39	HBL61CM64BK	37
CS50EXT5	19	GFRST151	42	HBL60CM18	37, 39	HBL61CM65	39
CS75IT4	19	GFRST15LA		HBL60CM19	39	HBL61CM71	29
CS75IT5	19	GFRST15W	42	HBL60CM23		HBL61CM72	29
CS100IT4	19	GFT2G		HBL60CM24	36	HBL61CM100	29
CS100IT5	19	GFWRST15I	42	HBL60CM31	11, 38	HBL63AITSS	
CS115		GFWRST15LA		HBL60CM31V	12. 38	HBL63AITSSB	
CS115BK		GFWRST15W		HBL60CM31W	-	HBL63AITW	
CS115GY	44	HBL10CM22S		HBL60CM32	-	HBL63CM60	14
CS115I		HBL10CM23S		HBL60CM32V		HBL63CM61	
CS115LA		HBL10CM35S		HBL60CM33	-	HBL63CM64	
CS115W		HBL10CM36S		HBL60CM33V		HBL63CM65	
CS315		HBL10CM37S		HBL60CM33W		HBL63CM69	
CS315BK		HBL10CM41S		HBL60CM55	-	HBL63CM70	
CS315GY		HBL17CM50		HBL60CM55W		HBL64CM54	
CS315I		HBL21CM28		HBL60CM75		HBL64CM55	
CS315LA		HBL21CM29		HBL60CM83A		HBL64CM56	
CS315W		HBL23CM10		HBL60CM83AK		HBL64CM57	
CS754		HBL23CM10		HBL60CM83WA		HBL74CM23WO37	
CS1004		HBL23CM11V		HBL60CM83WAK		HBL74CM23WO	
		HBL23CM11V					
CW100IT4							
CW100IT4W		HBL26CM10				HBL74CM25WOAW34	
CW100IT5		HBL26CM11		HBL60CM84WA		HBL77CM1514	
CW125IT4		HBL26CM11V		HBL60CM84WAK		HBL77CM15W14	
CW125IT5		HBL26CM11VB		HBL60CM88		HBL77CM1615	
CW754	19	HBL26CM13	11	HBL60CM88W		HBL77CM16W15	o, 17, 25

# Marine Products Catalog Number Index

Catalog Number	Page	Catalog Number	Page	Catalog Number	Page	Catalog Number	Page
HBL77CM17	14, 16	HBL1283	44	M4100C12	20	NP13I	45
HBL77CM67	14, 16	HBL1283I	44	M4100C12R	20	NP13W	45
HBL77CM74WO15	5, 17, 49	HBL1795	44	M4100P12		NP18	45
HBL100AITSS		HBL5200	40	M4100R12		NP18BK	45
HBL100AITSSB		HBL5201	49	M5100B7R	21	NP18GY	45
HBL100AITW		HBL5221		M5100B9R		NP18I	
HBL105GF		HBL5222	-	M5100C7		NP18W	
HBL303INT.		HBL5226	-	M5100C7R		NP26	
HBL303NM		HBL5226H		M5100C9		NP26BK	
HBL303NMELCI		HBL5251		M5100C9R		NP26GY	
HBL303NMELCIS		HBL52511		M5100P7		NP26I	
HBL303SS		HBL5273L		M5100P9		NP26W	
HBL303SSELCI		HBL5361		M5100P9		NP82	
HBL303SSELCIS		HBL53611		M5100R7		NP82BK	
HBL303SSO		HBL6055		M5200BS1R		NP82GY	
HBL316CRCX		НВL6079		M5200BSTR		NP82I	
HBL316CS		HBL6080OS		M5200CS1R		NP82W	
HBL316CS25		HBL6081		M5200PS1		NP126	
HBL316NM		HBL6082		M5200RS1		NP126BK	
HBL316SSX		HBL6083	-	MB2003W		NP126GY	
HBL320B6W		HBL6083AK		MB2004W		NP126I	
HBL320C6W		HBL6084		MH11		NP126W	
HBL320P6W		HBL6084AK		MHB11		NP262	
HBL320R6W		HBL6085		MR11LRSP		NP262BK	
HBL328DCC		HBL6087		MR11MSP		NP262GY	
HBL328DCP		HBL7423WO		MR11SP		NP262I	45
HBL328DCPW		HBL7424WO		MR21SP	35	NP262W	45
HBL328DCR		HBL7425WOA 11, 34,		MR123LRSP	35	NPJ1	45
HBL328DCRW		HBL7774WO15,	17, 49	MR123MMSP	35	NPJ1BK	45
HBL330B6W	24	HBL8200ILI	43	MR123MSP	35	NPJ1GY	45
HBL330C6W	24	HBLCBINM	10	MR123SP	35	NPJ1I	45
HBL330P6W	24	HBLCBISS	10	MR223MMSP	35	NPJ1W	45
HBL330R6W	24	HBLP14FS	50	MR223SP	35	NPJ2	45
HBL332CRCX	25	HBLPHTVNM	32	MSB1	35	NPJ2BK	45
HBL332CS	25	HBLPHTVSS	32	NP1	45	NPJ2GY	45
HBL332NM	25	HBLRRELCI	7	NP1BK	45	NPJ2I	45
HBL332SSX	25	HBLSS83R	48	NP1GY	45	NPJ2W	45
HBL360B6W	24	HBLSS84X	48	NP1I	45	NPJ7	45
HBL360C6W	24	HBLSS263R	48	NP1W	45	NPJ7BK	45
HBL360P6W	24	HBLSS264X	48	NP2	45	NPJ7GY	45
HBL360R6W	24	HBLT26CM11	40	NP2BK	45	NPJ7I	45
HBL363CRC	25	HBLTVSS	32	NP2GY	45	NPJ7W	45
HBL363CRP	25	LR100	20, 21	NP2I	45	NPJ8	45
HBL363CRR	25	M11LRGSP	35	NP2W	45	NPJ8BK	45
HBL363SSX	25	M11LRSP	35	NP7	45	NPJ8GY	
HBL503NM	14	M11LTR	35	NP7BK	45	NPJ8I	45
HBL503SS	14	M11MSP	35	NP7GY		NPJ8W	
HBL504NM		M11SP		NP7I		NPJ13	
HBL504SS		M21SP		NP7W	45	NPJ13BK	
HBL504SSELCI		M123LTR		NP8		NPJ13GY	
HBL504SSELCIH		M123MMSP		NP8BK		NPJ13I	
HBL1221IL		M123MSP		NP8GY		NPJ13W	
HBL1221PL		M123SP		NP8I		NPJ18	
HBL1223IL		M223JSP		NP8W		NPJ18BK	
HBL1223PL		M223MMSP		NP13		NPJ18GY	
HBL1281		M223SP		NP13BK		NPJ18I	
HBL12811		M4100B12R		NP13GY		NPJ18W	
			20				

# Marine Products Catalog Number Index

Catalog Number	Page						
NPJ26	45	PH6599W	.32	USB15C5W	41		
NPJ26BK		PH6619		USB20AC5I			
NPJ26GY		PH6624	,	USB20AC5LA			
NPJ26I		PH6625		USB20AC5W			
NPJ26W		PH7440		VCGP100			
NPJ82		PH7499					
NPJ82BK				WC310280			
		RPL30P		YC306250			
NPJ82GY		RW57300		YC310250			
NPJ82I		RW57350		YC406250			
NPJ82W		RW57750		YQ100PLUS			
NPJ126		RW58300		YQ230			
NPJ126BK		RW58350					
NPJ126GY		RW58750					
NPJ126I		SB1					
NPJ126W		SB2					
NPJ262		SB7					
NPJ262BK		SB8					
NPJ262GY		SB13					
NPJ262I		SB18	45				
NPJ262W	45	SB26	45				
NS612BK	46	SB82	45				
NS612GY	46	SB126	45				
NS612I	46	SB262	45				
NS612W	46	SFFGBK	46				
NS613BK	46	SFFGEI	46				
NS613GY	46	SFFGGY	46				
NS613I	46	SFFGW	46				
NS613W	46	SHC1048					
NS783I	46	SHC1059					
NS783W	46	SHC1061					
NSJ5EBK	46	SR3050					
NSJ5EGY		SS1					
NSJ5EI		SS2					
NSJ5EW		SS7					
NSJ6BK		SS8					
NSJ6GY		SS13					
NSJ6I		SS18					
NSJ6W		SS26					
NSJUBK		SS82					
NSJUGY		SS126					
NSJUI		SS262					
NSJUW		SS720					
NVA15GHGA		SS725					
NVBA		SS750					
NVGA		TV97					
NVGA							
		TV98					
PC60		TV98W					
PC100		TV99					
PC320		TV99W					
PC3430		USB15A5I					
PH6595		USB15A5LA					
PH6596		USB15A5W					
PH6597		USB15AC5I					
PH6597TV		USB15AC5LA					
PH6598		USB15AC5W					
PH6598W		USB15C5I					
PH6599		USB15C5LA					

# HUBBELL Marine Products



www.hubbell.com/wiringdevice-kellems/en/hubbell-marine



TH

**FV-TUNA.COM** 

GI OUCESTER MA

Guitt

1258316

 Hubbell Incorporated (Delaware) • 40 Waterview Drive • Shelton, CT 06484 • Phone (800) 288-6000 • FAX (800) 255-1031

 Printed In U.S.A. Copyright 2021, Hubbell Incorporated • Specifications subject to change without notice.

 ® Registered Trademark of Hubbell Incorporated. • ™ Trademark of Hubbell Incorporated.