

Project: _

Drawn by : ____

_____Catalogue #: ____

Type:

Date: _

Individual Spec Sheet

L1RUH ROUND LED INDUSTRIAL HIGHBAYS 120-347 V 16 672 - 22 361 LM 100/120/150 W 4 000/5 000 K

ORDERING INFORMATION

Order code: Model number: UPC: Case quantity: 68814 L1RUH-PS150-Q/2C 69549019393 1

PHYSICAL DATA

Dimensions in (mm): Lens material: Housing finish: Mounting: 15" x 15" x 7.7" (382 mm x 382mm x 196mm) PC Clear Black Aluminum Hook mount standard. The hook is removable for ½" NPT conduit mounting. For additional security, use the safety cable accessory. Trunnion with pivot range (± 90°) is also available for yoke bracket surface mounting

(see accessories below). 10' cord comes standard.

PERFORMANCE DATA

Watts (W):	100/120/150	
Volts (V AC):	120-347	
Color temperature (K) ¹ :	4 000/5 000	
Lumen output (Im) ² :	16 672/18 024/22 361	
Efficacy with lens (Im/W):	139	
CRI:	80+	
Life L70 (h) ³ :	> 54 000	
THD (%):	< 15	
Power factor:	> 0.9	
Dimming:	0-10 V	
Operating temp. range:	-40 to +50°C	
Environment:	Wet Location	
IP rating:	Meets IP65	
NEMA and NSF type:	Meets NEMA 4X, Meets NSF Requirements (Splash Zone and Non Food Zone)	

[†] Typical color temperature range: +/- 5 %.

Lumen values are derived from photometric testing. Initial lumens range: +/- 10 %.
Life hours are derived from IESNA LM80-08 testing report and projected per IESNA TM-21-11 extrapolations.

COMPATIBLE ACCESSORIES

Order code	Model number	Туре
68818	JB025	Junction box adapter
68819	BKT844-100-BK	Trunion 100W-150W
68821	REF694-AL-100	Aluminium reflector 100W-150W
68823	REF694-PC-100	PC reflector 100W-150W
68825 ¹	OSI-HB01DMS-A	High frequency sensor
68826 ¹	OSI-HB03DPR-A	PIR sensor
69013 ²	BI-BLD-RM30R	Emergency back-up option

¹ To change factory settings, purchase remote 68827 (sold separately), ² To change factory settings, purchase remote 69014 (sold separately).

This lighting equipment meets requirements of ICES-005 issue 5 class A for use in commercial applications./ class B for use in residential applications Data is based upon tests performed in a controlled environment. Actual performance can vary depending on operating conditions. Specifications are subject to change without notice.





L1RUH - 68814

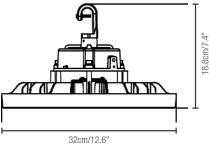
COMPATIBLE DIMMERS

Brand	Model
LUTRON	NTSTV-DV-AL, NFTV-IV, DVTV-WH
LEVITON	DS710-10Z, IP710-DLZ
LEGRAND	RH4FBL3PW

Dimming range: 10%-100%

NOTE: The above table shows dimmers that have been tested and have demonstrated proper operation under normal conditions. Each installation being unique, various factors such as load, common neutrals or other electrical products on the circuit can, in certain instances, cause variance in system performance. Read and comply to the dimmer installation instructions. Consult dimming system manufacturer for additional support in operation. Starpro recommends to use dimmers designed to work with LED products. Older dimmers designed for incandescent products may cause erratic operation. The maximum number of products is determined by the dimmer wattage rating with LEDs. Be careful, these dimmers have different ratings depending on the product type. Again, refer to the dimmer installation instructions.

DIMENSIONS

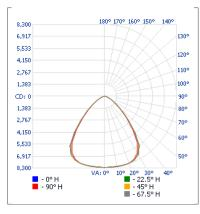


Dimensions: cm/in

PHOTOMETRIC DATA¹

68814 • L1RUH-PS150-Q/2C • 16 672.2 Im

Polar candela distribution

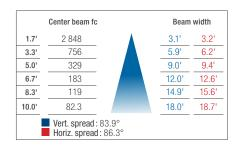


¹ Complete IES files available on our website.

Zonal lumen summary

Zone	Lumens	% Fixture
0-30	6 837.8	41
0-40	11 003.6	66
0-60	15 572.0	93.4
60-90	1 100.2	6.6
0-90	16 672.2	100

Illuminance at a distance



Data is based upon tests performed in a controlled environment. Actual performance can vary depending on operating conditions. All products are subject to change or may be discontinued any time without notice.

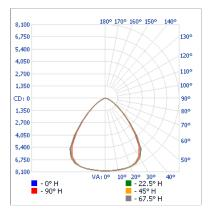




PHOTOMETRIC DATA¹

68814 • L1RUH-PS150-Q/2C • 16 203.8 lm

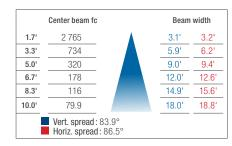
Polar candela distribution



Zonal lumen summary

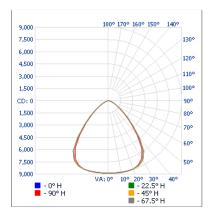
Zone	Lumens	% Fixture
0-30	6 636.3	41
0-40	10 691.3	66
0-60	15 137.6	93.4
60-90	1 066.3	6.6
0-90	16 203.8	100

Illuminance at a distance



68814 • L1RUH-PS150-Q/2C • 18 024 Im

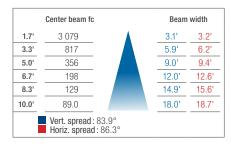
Polar candela distribution



Zonal lumen summary

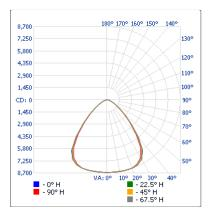
Zone	Lumens	% Fixture
0-30	7 392.2	41
0-40	11 895.7	66
0-60	16 834.6	93.4
60-90	1 189.4	6.6
0-90	18 024.0	100

Illuminance at a distance



68814 • L1RUH-PS150-Q/2C • 17 517.6 Im

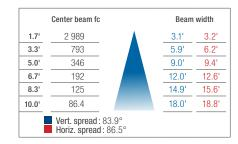
Polar candela distribution



Zonal lumen summary

Zone	Lumens	% Fixture
0-30	7 174.4	41
0-40	11 558.1	66
0-60	16 364.9	93.4
60-90	1 152.7	6.6
0-90	17 517.6	100

Illuminance at a distance



¹ Complete IES files available on our website.

Data is based upon tests performed in a controlled environment. Actual performance can vary depending on operating conditions. All products are subject to change or may be discontinued any time without notice.

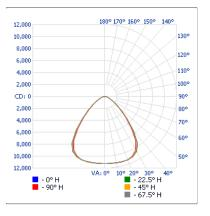




PHOTOMETRIC DATA¹

68814 • L1RUH-PS150-Q/2C • 22 811.6 Im

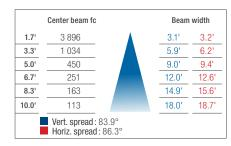
Polar candela distribution



Zonal lumen summary

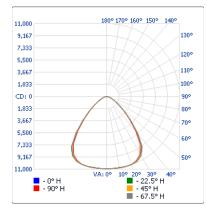
Zone	Lumens	% Fixture
0-30	9 355.8	41
0-40	15 055.5	66
0-60	21 306.2	93.4
60-90	1 505.4	6.6
0-90	22 811.6	100

Illuminance at a distance



68814 • L1RUH-PS150-Q/2C • 22 170.8 Im

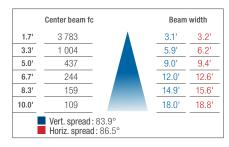
Polar candela distribution



Zonal lumen summary

Zone	Lumens % Fixture	
0-30	9 080.0	41
0-40	14 628.2	66
0-60	20 711.9	93.4
60-90	1 458.9	6.6
0-90	22 170.8	100

Illuminance at a distance



¹ Complete IES files available on our website.

Qty	Description	Price
I accept the specifica	ations of the luminaire configuration mentioned above.	
Name:		
Company:		
Signature:		Date:
_		
	tests performed in a controlled environment. Actual perfo bject to change or may be discontinued any time without r	

