Date:



ORA3-LED50 LED Wall/Flood Light





KNUCKLE MOUNT



YOKE MOUNT

Applications: Perimeter lighting in condos, townhouses, malls, commercial buildings.

DESCRIPTION:

The ORA-LED series is a fully adjustable multi-purpose fixture that replaces traditional wall packs or floods. The ORA features a sleek elegant design with multiple mounting options.

FEATURES:

- Fixture head may be aimed down or aimed out as needed.
- Three mounting options available knuckle, yoke and wall mount.
- Wall light/flood light with wide beam optics.
- Wall mount version comes with back box that has 4 conduit entries on left and right sides, bottom and the back
- 347V unit comes with a thicker back box and is available in the wall mount version only.
- Architectural wall mount box (without conduit entries) available as an option sold separately.
- 0-10V dimming is standard.
- 0.15 meter power cord for knuckle and wall mount units and 0.5 meter power cord for yoke mount units.
- The ORA-LED Series can also be used as a sign light with different ARMS. Please view page 4 for dimensional drawings.

SPECIFICATIONS	ORA3-LED50
Watts (W)	50.9
Lumens (Lm)	6455.9
Efficacy (Lm/W)	127
Replaces Up To	150W MH
Total Harmonic Distortion	15.3%
CRI	70
Power Factor	0.91
Voltage	120-277V*, 347V**
ССТ	4000K*
Dimming	0-10V Dimming*
LED Life @ 100, 000 Hours	77%
Finish	Bronze*, Custom Colour
Housing Details	Die Cast Aluminum
Lens Details	Clear PC Lens
Mounting	Knuckle, Yoke, Wall Mount
Operating Temp.	-40°C to +40°C
Certifications	UL, Wet Location, 5 Year Warranty
Factory Installed Options	Photocell, Dimming PIR Motion Sensor**
Options Sold Separately	Architectural Wall Mount Box (without conduit entries)
Standard Configuration	-

* Standard Configuration ** The WMCB back box must be ordered when ordering 347V, Photocell or Motion Sensor. 347V FIXTURES ARE DLC STANDARD



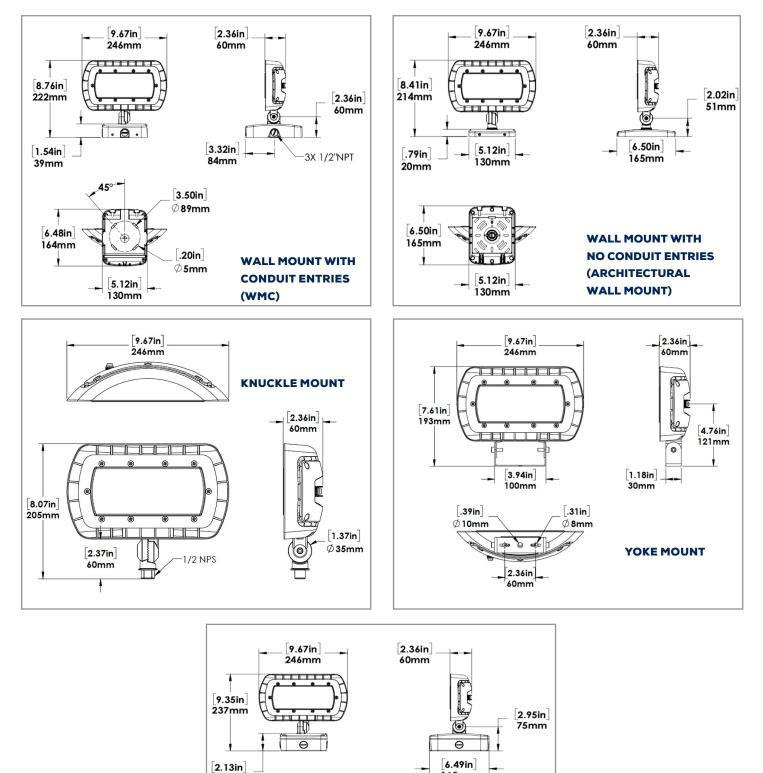


SPECIFICATIONS								
Model Number	Voltage (V)	Power (W)	Light Output (Im)	Efficacy (lm/W)	THD (%)	PF	CCT (K)	B-U-G
ORA3-LED50-B-4K-XXX- DIM-[KN;YK;WMC;WMCB]- [PC;Blank]	120-277	51	6456	127.0	15.3	0.915	4000	2-1-1
ORA3-LED50- C-4K-XXX-DIM- [WMCB]-[PC;Blank]	347	56	6471	115.5	14.5	0.954	4000	2-1-1

AMPERAGE DRAW & SURGE PROTECTION								
	CURRENT (A)				SURGE PROTECTION (kV)			
	120V	208V	240V	277V	347V	120-277V	347V	
ORA3-LED50	0.44A	0.26A	0.22A	0.19A	0.16A	4kV		
WEIGHT (lbs)								
ORA3-LED50	RA3-LED50 6.1							
	50,000 H	OURS		75,000 HOURS 100,000		100,000 H	00 HOURS	
ORA3-LED50	87.89	%		82.2% 76.9%			%	



DIMENSIONS:



9000

]0 (D c

2.18

5.12in

130mm

54mm

[6.51in]

165mm

165mm

WALL MOUNT WITH

CONDUIT ENTRIES

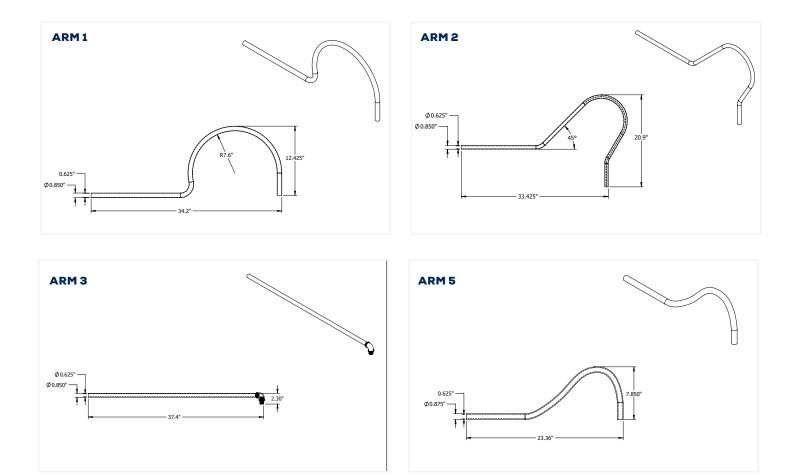
FOR 347V (WMCB)



X-RAY CLINIC

4

SIGN LIGHT DIMENSIONS:

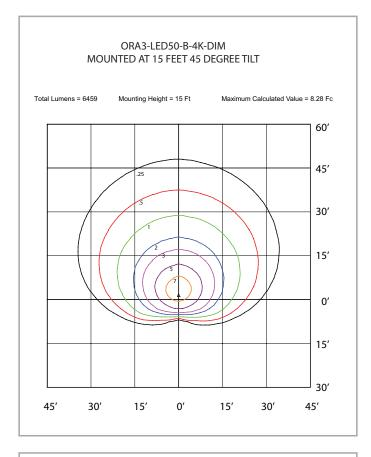


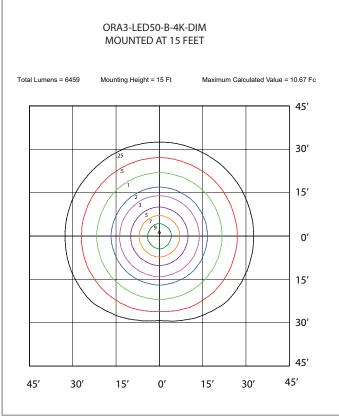
APPLICATION:



5









ORDERING GUIDE:



ORDERING GUIDE - SIGN LIGHT:

ORA3-LED	LED50	В	4K		DIM		
	Wattage	Voltage	Colour Temp.	Paint Finish	Dimming	Mounting	Arm
	LED50 - 50W	B - 120-277V*	4K - 4000K*	BRZ - Bronze*	DIM-0-10V Dimming*	KN - Knuckle	ARM1
		Umming* WHT - White					ARM2
				BLK - Black			ARM3
				CC - Custom Colour			ARM5

* Standard Configuration

FIELD INSTALLED ACCESSORIES

Ordering Guide For Accessories Check the items that you wish to order:	
002255 - ORA 3/4 ARCHITECTURAL WALL MOUNT BRZ (This accessory is compatible only with ORA with Knuckle mount)	