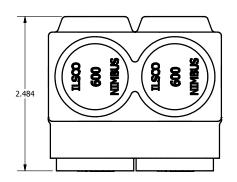



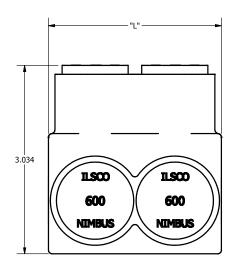
connections 800-776-9775 www.ilsco.com

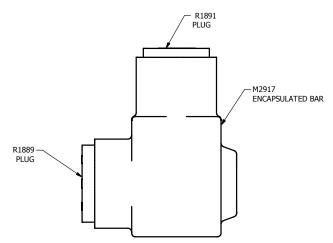
DWG NO:

M2917









| CATALOG # | "L" | # OF SCREW PORTS |
|-------------|-----------|------------------|
| PBTS-2-500 | 2.781 IN | 2 |
| PBTS-3-500 | 4.062 IN | 3 |
| PBTS-4-500 | 5.343 IN | 4 |
| PBTS-5-500 | 6.624 IN | 5 |
| PBTS-6-500 | 7.905 IN | 6 |
| PBTS-7-500 | 9.186 IN | 7 |
| PBTS-8-500 | 10.467 IN | 8 |
| PBTS-9-500 | 11.748 IN | 9 |
| PBTS-10-500 | 13.029 IN | 10 |
| PBTS-11-500 | 14.310 IN | 11 |
| PBTS-12-500 | 15.591 IN | 12 |
| PBTS-13-500 | 16.872 IN | 13 |
| PBTS-14-500 | 18.153 IN | 14 |