

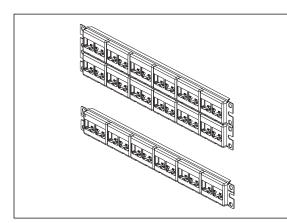
Mini-Com Modular Faceplate Patch Panels

Part Numbers: CPP24WBLY, CPP48WBLY, CPP32WBLY, CPPL24M6BLY, CPPL48M6BLY, CPPL24WBLY, CPPL48WBLY, CPP24FMWBLY, CPP48FMWBLY. CPP72FMWBLY, CPP48FMVNSWBLY, CPP48FM6BL, CPP24FM6**

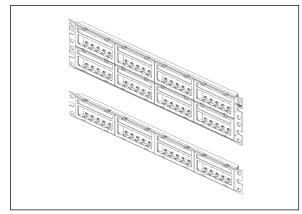
© Panduit Corp. 2020

INSTALLATION INSTRUCTIONS

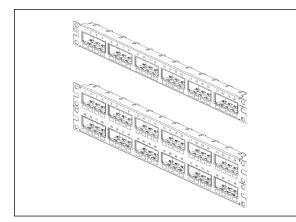
PN207F



24 and 48-port furniture faceplate patch panels



24 and 48-port faceplate patch panels with modules in groups of six (M6)

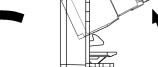


24 and 48-port flush mount faceplate patch panels

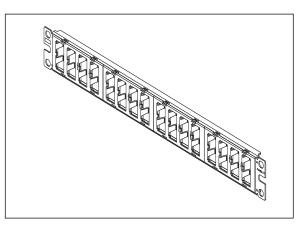
For Instructions in Local Languages and Technical Support: www.panduit.com/resources/install_maintain.asp







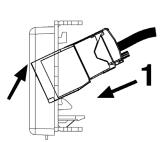
E-mail: techsupport@panduit.com Phone: 866-405-6654

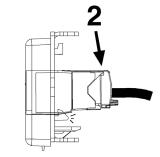


32-port faceplate patch panel

(The Installation and Removal process for the CPP32WBLY is the same as illustrated below except the jack sits rotated 90° in the faceplate)

1. INSTALLATION





2. REMOVAL

Page 1 of 1