

# **OnCloud Room Controller**

Smart Room Controller, Wi-Fi, 2.4 GHz Control Devices

Job Information		
Project Name		Туре
Location		
Quantity		Date
Contact/Phone		
Notes		

#### **Features**

### **Body**

Durable polycarbonate body and included snap-on wall plate.

#### **Performance**

The Room Controller provides a maximum output of 600W for OnCloud and/or WiZ Connected devices.

#### Operation

Features an ON/OFF buttons, CCT and brightness control rockers, and previous/next scene buttons.

# **Radio Frequency**

Certified IEEE 802.11, Wi-Fi 2.4Ghz radio.

## **Easy Installation**

The Room Controller installs just like a regular in-wall switch. Replaces single pole / 3-way switches. Neutral wire required. NO HUB REQUIRED.

# WiZ App

The Room Controller is added as an accessory in the WiZ app and communicates directly to the WiZ enabled light fixture (works with iOS and Android) from anywhere. Voice control can also be achieved by integrating the app with most smart speakers. Works with Google Assistant, Siri, Alexa and IFTTT.

# **Operating Temperature**

-5°C~45°C (23°F~113°F)

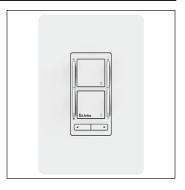
#### **Environment**

- · Dry locations only.
- Suitable for indoor use only.

## **IMPORTANT NOTES**

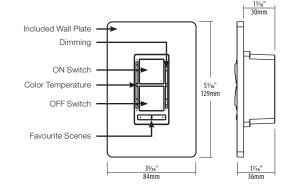
- Compatible with OnCloud and/or WiZ Connected fixtures only.
- Low end dimming adjustments are software controlled in the WiZ App.

SPECIFICATION				
Approved Location	Dry / Indoor			
Input Voltage	120Vac - 60 Hz			
Certification	cULus, FCC			
Compatible Load(s)	OnCloud and/or WiZ			
Companible Loau(s)	Connected products only			
Maximum Power	600W			
Output Current	5A			
	Relay OFF: 0.07W			
Power Consumption	Soft OFF: 0.79W			
	ON: 0.79W			
Wireless Frequency	2.4GHz			
Wireless Standard	IEEE 802.11			
Warranty	3-Year			



# **Description**

The OnCloud Room Controller works with any OnCloud and/or WiZ Connected light fixture. Always connected and communicates directly with the light fixture. No Hub required. Works even if internet / wireless network / Wi-Fi router is down.





**Notes:** Accessories are sold separately. For additional options please consult your Liteline representative.

Due to our continued efforts to improve our products, product specifications are subject to change without notice.

# **Ordering Guide**

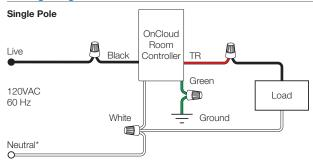


#### LC-CRTL-SCENE-1

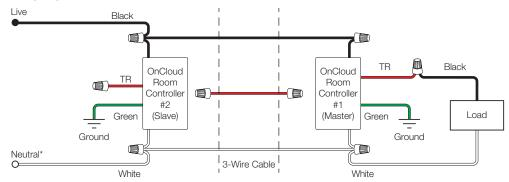
OnCloud Room Controller, 120V.



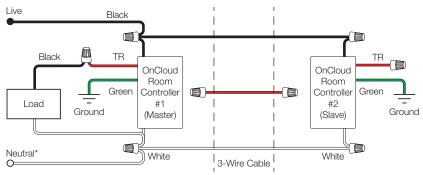
# **Wiring Diagram**



# 3-Way - Option 1



#### 3-Way - Option 2



\* Neutral wire is required.

TR indicates Traveler wires.

**NOTE:** Only the above 3-way wiring configurations are supported. Excluded wiring configurations include power going straight to the load, and no neutral wire going to device boxes.

# **Network Topology**

