Date Project: Catalog Number

#### **OVERVIEW**

Power packs are the heart of the low voltage sensor system. A PP20 Series power pack transforms Class I high voltage (120/277 VAC) to Class 2 15 VDC for powering remote sensors. The PP20 and the SP20 Series slave pack are also capable of switching lighting loads on and off using their internal relays. Class 2 wire leads connect to 18 to 22 AWG low voltage cable running to the sensors, making installation easy and clean. Power packs also have an elongated chase nipple that allows it to be mounted either directly through a ½ inch knockout into a junction box, or inside an adjacent box for meeting specific local code requirements in ceiling plenums.

The most versatile power pack is the PP20, which utilizes a patented relay contact protection and can power up to 14 sensors. Dual-circuit control can be handled by two PP20's or a PP20 power pack and a SP20 slave packs.

### **FEATURES**

- Powers Low Voltage Sensors (PP20 only)
- Self-Contained Relay(s) Switch Line Voltage Loads
- Relay Contact Protection
- Plenum Rated



Power Pack



#### Warranty

Five-year limited warranty. Complete warranty terms located at: www.acuitybrands.com/CustomerResources/Terms and conditions.aspx

Note: Actual performance may differ as a result of end-user environment and application. Specifications subject to change without notice.



#### ORDERING INFORMATION

PP20	PP20 Example: PP20 L						
Series		# of Poles	Voltage	Temperature/Humidity			
PP20 SP20	Power/ Relay Pack Secondary Relay Pack	[blank] 1	[blank] 120/277 VAC	[blank] Standard LT Low Temp/High Humidity			

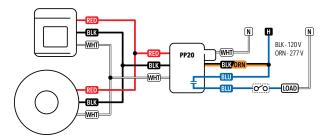
# **SPECIFICATIONS**

<b>Electrical Specifications</b>	Input Ratings	PP20:120/277VAC, 50/60 Hz; SP20 15 VDC
	Output Ratings	120/277VAC, 20A - General Use 240VAC, 1 HP - Motor 120VAC, 5A, 600 W - Tungsten 240VAC, 1 HP - Motor
		120VAC, 5A, 600 W - Tungsten; SP20: 120/277VAC, 20A - General Use 240VAC, 1 HP - Motor 120VAC, 5A, 600 W - Tungsten
	Relay Type	Latching/ SP20: Latching
	<b>Low Voltage Output Ratings</b>	PP20: 15VDC, 20A per pole (150mA total); SP20
	Standards/ Ratings	Energy Management Equipment, UL916 (E167435); UL916 (E167435); SP20: Energy Management Equipment, UL916 (E167435)
Mechanical	Dimensions	$3.00" \text{H x} \ 2.25" \text{W x} \ 1.88" \text{D} \ (76 \text{mm x} \ 57 \text{mm x} \ 48 \text{mm}) - \text{not including chase nipple; SP20: } 3.00" \text{H x} \\ 2.25" \text{W x} \ 1.88" \text{D} \ (76 \text{mm x} \ 57 \text{mm x} \ 48 \text{mm}) - \text{not including chase nipple}$
	Mounting	1/2" Knockout (7/8" hole) SP20: 1/2" Knockout (7/8" hole)
	Color	Black/ SP20: Black
	Connection Type	Line-Voltage Leads; SP20: Line-Voltage Leads
Environmental	Warrantied Operating Temperature	14°F to 122°F (-10°C to 50°C) 14°F to 113°F (-10°C to 45°C) if enclosed within a junction box 14°F to 113°F (-10°C to 45°C) if enclosed within a junction box / SP20: 14°F to 122°F (-10°C to 50°C) 14°F to 113°F (-10°C to 45°C) if enclosed within a junction box
	Relative Humidity	Up to 90%, Non-Condensing; SP20: Up to 90%, Non-Condensing
	Standards/ Ratings	PP20: RoHS, Plenum UL2043; SP20: RoHS, Plenum UL2043
	Standards/ Ratings	System Component to aid in compliance with Title 24/SP20: System Component to aid in compliance with Title 24 $$

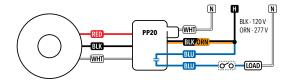
# WIRING (DO NOT WIRE HOT)

Note: The Power Pack must be connected to a single phase Hot and Neutral System. For 120 VAC, connect teh Black wire to Hot, White wire to Neutral, and Cap off the Orange/ Red wire. For 240-277 VAC, connect the Orange to Hot, White to Neutral, and Cap off the Black Wire. Never connect both the Black and Orange wires! Low Voltage wire can be 18 to 22 AWG; shielding is not necessary.

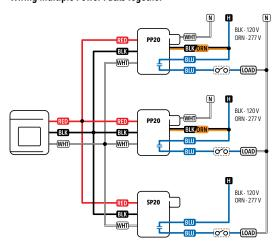
#### Multiple Sensors Controlling One Circuit



#### One Sensor Controlling One Circuit



#### Wiring Multiple Power Packs Together



# **POWERING CAPACITY**

A power pack's transformers can supply up to 150 mA of power. Each relay requires 40 mA during the on state. Low voltage remote sensors typically require 3 mA when detecting occupants, and 0.15 mA when in standby. Therefore, each transformer can handle up to 3 relays (including the relay(s) inside the power pack). For example, one PP20 can power its relay (40 mA) and 110 mA of external devices. Because of the ultra low current design of the sensors, up to 14 or more sensors can be connected to a single power pack! If multiple power packs are used together, an additional 110 mA is available.

## Note:

Only three relays may be controlled with one Power Pack. If more than three circuits are required, multiple power packs must be used. The R option adds an isolated low voltage relay to a sensor. Only one sensor with this option is typically needed in a room.

	Sensors	Sensors w/ R option
1 PP20	14	8
1 PP20 w/SP20	7	6
2 PP20	28	16