

# CPL24-LED38

Indoor ceiling light

This durable flat panel LED ceiling light is designed for a drop ceiling. The CPL features dimmable driver options and comes in a variety of sizes and colour temperatures.

Project	
Туре	
Date	
Notes	

#### **APPLICATIONS**

Ideal for offices, schools, public buildings, commercial spaces and hospitals.

### **SPECIFICATIONS**

#### Construction

Housing is made from extruded aluminum. Fixture has an operating temperature range of -25°C to +55°C and is rated for damp location.

#### Electrical

Total system wattage of the unit is 40W. The standard unit has a high efficiency driver that operates at 120 - 277V. 347V also available as an option.

#### **LED** Configuration

The 40W unit delivers 4,465 lumens. The LEDs have a colour temperature of 4000K as standard with 3,500K and 5,000K colour temperatures available as options.

## Optics

Edge lit with no glare.

#### Dimming

0-10V Dimming is standard

#### Mounting

The fixture can be drop ceiling or pendant mounted.

# Options

- . - 347V
- hi/lo occupancy sensor
- CCT tuning version available

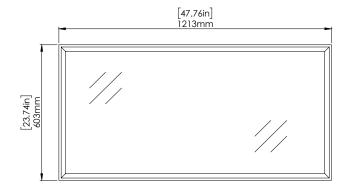
#### **Finish**

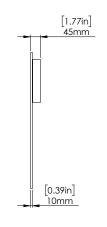
Aluminum frame with white powder coat paint finish.

Fixture Watts	40W
Lumens	4,465
Efficacy	111 lumens/watt

cULus, DLC, rated for damp location
100,000 hours
4000K(standard) 5000K (option) 3500K(option)
5 Years
-25°C to +55°C
0.92
>80
18.5%

#### DIMENSIONAL DATA





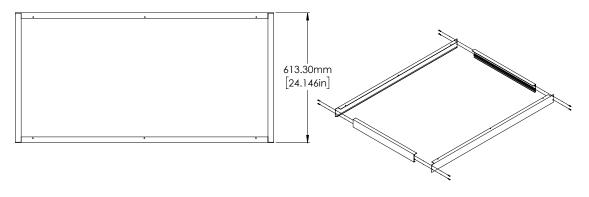




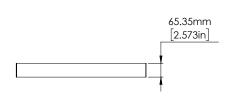





# SURFACE MOUNT KIT DIMENSIONS (ORDER SEPARATELY)







# ORDERING GUIDE



<sup>\*</sup> Standard configuration