

FEATURES & SPECIFICATIONS

INTENDED USE — The CPANL[™] Series LED switchable lumen flat panel features an internal driver and deep drawn backplate. This reliable and rigid flat panel is visually comfortable and can be recessed, suspended, direct or surface box mounted. Suitable for many applications such as schools, offices, retail, convenience stores, hospitals, healthcare facilities and other commercial spaces. **Certain airborne contaminants can diminish the integrity of acrylic and/or polycarbonate.** <u>Click here for Acrylic-Polycarbonate</u> <u>Compatibility table for suitable uses</u>.

CONSTRUCTION — Built to last with an aluminum frame for strength and durability, the seamless frame prevents light leak in the corners. The satin white lens provides excellent shielding and fully luminous appearance. CPANL's low-profile design provides increased installation flexibility especially in restricted plenum spaces. The back plate includes integral T-bar clips for installation into T-grid ceilings.

ELECTRICAL — Long-life LEDs, coupled with a high-efficiency driver, provide superior illumination for extended service life. 70% LED lumen maintenance at 60,000 hours (L70/60,000). 0-10V dimming driver, dims to 10% and contains non-isolated dimming leads. Switch set to max high lumen output at the factory.

LISTINGS — CSA certified to meet US and Canadian standards. Intended for indoor use only. Damp location listed. IC rated.

DesignLights Consortium[®] (DLC) qualified product. Not all versions of this product may be DLC qualified. Please check the DLC Qualified Products List at <u>www.designlights.org/QPL</u> to confirm which versions are qualified.

WARRANTY — 5-year limited warranty. Complete warranty terms located at: www.acuitybrands.com/CustomerResources/Terms_and_conditions.aspx

Note: Actual performance may differ as a result of end-user environment and application. All values are design or typical values, measured under laboratory conditions at 25 °C. Specifications subject to change without notice.



ORDERING INFORMATION

Catalog Number	UPC	Description	Lumens	Color Temperature	CRI	Voltage	Wattage	Efficacy	Pallet Qty.
CPANL 2X4 40/50/60LM 35K M2	191848338001	2x4 Flat Panel	4000/5000/6000	35	>80	120-277	32/42/52	125/119/115	28
CPANL 2X4 40/50/60LM 40K M2	191848338230	2x4 Flat Panel	4000/5000/6000	40	>80	120-277	32/42/53	125/119/115	28
CPANL 2X4 40/50/60LM 50K M2	191848338315	2x4 Flat Panel	4000/5000/6000	50	>80	120-277	32/42/53	125/119/115	28
CPANL 2X2 24/33/44LM 35K M4	191848338278	2x2 Flat Panel	2400/3300/4400	35	>80	120-277	20/28/39	120/118/112	56
CPANL 2X2 24/33/44LM 40K M4	191848338322	2x2 Flat Panel	2400/3300/4400	40	>80	120-277	20/28/39	120/118/112	56
CPANL 2X2 24/33/44LM 50K M4	191848338339	2x2 Flat Panel	2400/3300/4400	50	>80	120-277	20/28/39	120/118/112	64
CPANL 1X4 24/33/44LM 35K M4	191848338483	1x4 Flat Panel	2400/3300/4400	35	>80	120-277	20/28/39	120/118/112	56
CPANL 1X4 24/33/44LM 40K M4	191848338469	1x4 Flat Panel	2400/3300/4400	40	>80	120-277	20/28/39	120/118/112	56
CPANL 1X4 24/33/44LM 50K M4	191848338513	1x4 Flat Panel	2400/3300/4400	50	>80	120-277	20/28/39	120/118/112	56

View Contractor Select versions, Click here or visit www.acuitybrands.com and search for CPANL

n be recessed, suspended, offices, retail, convenience **irborne contaminants** r Acrylic-Polycarbonate

Catalog

Number

Notes

Туре





Ö





ACCESSORIES

Accessories: Order as	separate catalog number.	Emergency Battery Delivered Lumens			
PS1055CP FMC EMI 1X4CFMK 2X2CFMK 2X4CFMK 1X4SMKSHP 2X2SMKSHP	Power Sentry emergency constant power battery pack field installation kit (Certified in CA Title 20 MAEDBS) ¹ Direct ceiling mount kit for 1'x4' Direct ceiling mount kit for 2'x2' Direct ceiling mount kit for 2'x4' PAF Surface Mount Troffer Kit Post Paint 1'x4' PAF Surface Mount Troffer Kit Post Paint 2'x2'	Use the formula below to determine the delivered lumens in emergency mode Delivered Lumens = 1.25 x P x LPW P = Output power of emergency driver (10W for PS1055) LPW = Lumen per watt rating of the luminaire.			
2X4SMKSHP DGA14 DGA22 DGA24 PAC 2DNF 36 PAC 2DF 36 PAC 2DNF 72 PAC 2DF 72 PAC 2DF 72 PAC 2DNF 36 PAC 2DNF 72 PAC 2DNF 72 PAC 2DF 72 PAC 2DF 72 PAC 4DNF 36 PAC 4DF 36	PAF Surface Mount Troffer Kit Post Paint 2/x4' Drywall grid adapter for 1x4 recessed fixture. Drywall grid adapter for 2x2 recessed fixture. Drywall grid adapter for 2x4 recessed fixture. Panel Air Craft Kit, 2 cables with Y splitter, No Power Feed, 36 inches Panel Air Craft Kit, 2 cables with Y splitter, No Power Feed, 36 inches Panel Air Craft Kit, 2 cables with Y splitter, No Power Feed, 72 inches Panel Air Craft Kit, 2 cables with Y splitter, No Power Feed, 36 inches Panel Air Craft Kit, 2 cables with Y splitter, No Power Feed, 72 inches Panel Air Craft Kit, 2 cables with Y splitter, No Power Feed, 36 inches Panel Air Craft Kit, 2 cables with Y splitter, No Power Feed, 36 inches Panel Air Craft Kit, 2 cables with Y splitter, No Power Feed, 36 inches Panel Air Craft Kit, 2 cables with Y splitter, No Power Feed, 72 inches Panel Air Craft Kit, 2 cables with Y splitter, No Power Feed, 72 inches Panel Air Craft Kit, 2 cables with Y splitter, No Power Feed, 72 inches Panel Air Craft Kit, 2 cables with Y splitter, No Power Feed, 72 inches Panel Air Craft Kit, 2 cables with Y splitter, No Power Feed, 72 inches Panel Air Craft Kit, 2 cables with Y splitter, No Power Feed, 72 inches Panel Air Craft Kit, 4 cables, No Power Feed, 36 inches Panel Air Craft Kit, 4 cables, No Power Feed, 36 inches	NOTES 1. See Power Sentry <u>PS1055CP battery spec sheet here</u> .			
PAC 4DNF 72 PAC 4DF 72	Panel Air Craft Kit, 4 cables, No Power Feed, 72 inches Panel Air Craft Kit, 4 cables, with Power Feed, 72 inches				

CPANL compatible with Sensor Switch™ WSX-D and SPOD wall switches.





PHOTOMETRICS

See <u>www.lithonia.com</u> for photometry reports.

Ceiling Direct Mount Bracket

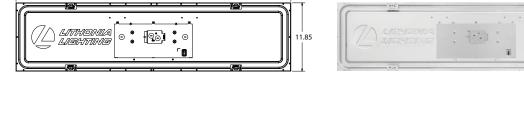


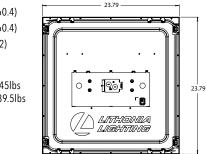
47.72

DIMENSIONS

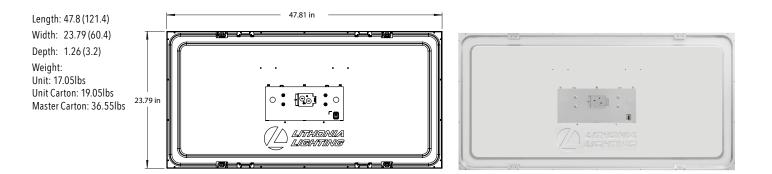
Length: 47.8 (121.4) Width: 11.85 (30.09) Depth: 1.26 (3.2) Weight: Unit: 9.50lbs Unit Carton: 10.45lbs Master Carton: 39.7lbs

Length: 23.79 (60.4) Width: 23.79 (60.4) Depth: 1.26 (3.2) Weight: Unit: 9.45lbs Unit Carton: 10.45lbs Master Carton: 39.5lbs









LITHONIA LIGHTING