


Say Good-Bye To Wires & Batteries



DESCRIPTION

Wireless Kinetic Doorbell that employs micro-energy acquisition technology to provide battery-free installation

FEATURES & BENEFITS

Wireless & Batteryless

Waterproof Transmitter for Outdoor Installation

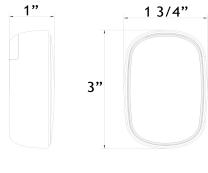
Pair multiple units together

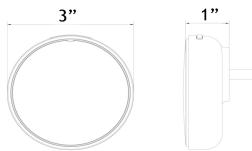
Choose from 38 melodies with 4 levels of volume,

plus a flashing light

True Plug & Play Installation & Operation:

Mount the Transmitter, Plug the Receiver & Ring the Bell





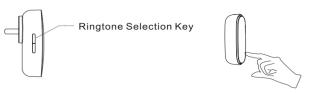
ORDERING GUIDE model LBL-KDB-1
Package contains one Transmitter and one Receiver

Project:		
Location:		
Qty:		
Notes:		

SPECIFICATION			
Applications	Homes, Multi-Family, Workshops, etc.		
Receiver Input Voltage	100 - 240V AC		
Energy Used by Receiver	idle 0.1 W, while ringing 0.6 W		
Volume Levels	4		
Ringtones	38		
Pairing Capacity	up to 100 receivers to 1 transmitter		
raining capacity	up to 10 transmitters to 1 receiver		
Operation Range	100 feet		
Frequency	433 MHz		
Operating Temperature	Receiver: -10° C to + 55° C (14° F to 130° F)		
Operating remperature	Transmitter: -40° C to + 55° C (-40° F to 130° F)		
Approved Location	Receiver: Indoor only		
Approved Location	Transmitter: Outdoor IP67		
Certifications	c ETL us, FCC		
Warranty	2 Year		

Pairing:

The Transmitter and Receiver in your package are already paired. To pair more than one follow the steps below:



- 1. Press the Ringtone Selection Key for 3 seconds and release when the indicatior light starts blinking
- 2. Press the Transmitter once. The indicator light on the Receiver will turn off and the pairing is complete

Deleting Pair:

The pairing will be deleted by pressing the Ringtone Selection Key for 10 seconds until the indicator light stops blinking and is constantly on

Silent Mode:

To activate Silent Mode, press the Ringtone Selection Key for 8 seconds and release when the indicator light stops blinking and is constantly on To deactivate Silent Mode: repeat the above steps





