Arrow Hart color coded industrial grade L5-30 locking devices

F	Project Name:	Prepared By:
F	Project Number:	Date:
	Catalog Number:	Type:



Photography is for reference only.

Description

30A 125V/AC, 2-Pole, 3-Wire NEMA L5-30

= Yellow indicates 125 V/AC





Design features for plugs & connector

- All nylon construction
- EPDM gasket seals cord hole from dust and debris
- · Back wire terminal clamps for easy secure wiring
- Individual wiring compartments with tapered channel for easy insertion of wires
- Clear cover over wiring compartments allows easy inspection of wiring terminations
- · Rating printed on side of device
- Double dovetail cord clamps with reversible inserts provide secure cord retention over a full range of cord diameters

Design features for receptacles

- Rugged glass filled nylon body
- Clearly marked rating, NEMA configuration and approval listings on receptacle face
- One piece brass contacts offer superior performance and minimum heat rise
- · Back and side wiring terminal clamps for easy, secure wiring

Design features for flanged inlet & outlet

- All nylon construction
- · Mounting holes interchangeable with competitive units
- · Back wire terminal clamps for easy, secure wiring
- Individual wiring compartments with tapered channel for easy insertion of wires

Table 1. NEMA L5-30 Color Coded Industrial Grade Locking Devices

Catalog No.	Description	Amps	Volts	Color
☐ AHCL530P	Color coded ultra grip plug	30	125	Yellow & Black
☐ AHCL530C	Color coded ultra grip connector	30	125	Yellow & Black
☐ AHCL530R	Color coded single receptacle	30	125	Yellow & Black
☐ AHCL530F0	Color coded flanged outlet	30	125	Yellow & Black
☐ AHCL530FI	Color coded flanged inlet	30	125	Yellow & Black

Compliances, specifications and availability are subject to change without notice.



Project Name:	Prepared By:
Project Number:	Date:
Catalog Number:	Type:

Applications

The new Eaton Arrow Hart color coded locking devices are designed specifically to improve safety and increase labor savings on the job site. Eaton's color coded locking devices are an industry-first solution that uses the six voltage rating color codes consistent with IEC 60309 standards for plugs, connectors, inlets/outlets and receptacles. Color coded locking devices are available in standard NEMA configurations for 20A and 30A applications. Plugs and connectors are built with a durable nylon shell and body to provide long lasting, dependable service in commercial and industrial environments—their ergonomic design has a comfortable feel, and the double dovetail cord clamps with reversible inserts provide secure cord retention over a full range of cord diameters..

Table 2. Specifications

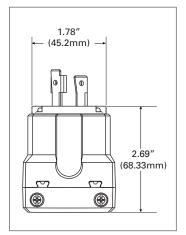
Catalog No.	AHCL530 Series		
Device Type	Plug & Connector	Color Coded Single Receptacles	Flanged Inlet & Outlet
NEMA Config	NEMA L5-30	NEMA L5-30	NEMA L5-30
Wiring Type	Back wire	Back & side wire	Back wire
Environmental Specifications	Flammability: Meets UL94 requirements; V2 rated -40°C to 60°C (-40°F to 140°F) Temperature Rating: -40°C (w/o impact) to 60°C (-40°F to 140°F) -25°C (w/impact) to 60°C (-13°F to 140°F)	Flammability: Meets UL94 requirements; V0 rated Temperature Rating: -40°C (w/o impact) to 70°C (-40°F to 158°F)	Flammability: Meets UL94 requirements; V2 rated Temperature Rating: -40°C (w/o impact) to 60°C (-40°F to 140°F) -25°C (w/impact) to 60°C (-13°F to 140°F)
Electrical Specifications	Dielectric Voltage: Twice the device rating + 1000V per UL498 Current Interrupting: Yes, at full-rated current Temperature Rise: Max. 30°C (86°F) after 50 cycles of overload at 150% of rated current (DC)	Dielectric Voltage: ≤300V: 2000V, 301-600V: 3000V per UL498 Current Interrupting: Yes, at full-rated current Temperature Rise: Max. 30°C (86°F) after 250 cycles of overload @ 200% of rated current (DC)	Dielectric Voltage: ≤300V: 2000V, 301-600V: 3000V per UL498 Current Interrupting: Yes, at full-rated current Temperature Rise: Flanged outlets: max. 30°C (86°F) after 50 cycles of overload @ 150% of rated current (DC); flanged inlets; max. 30°C (86°F) @ maximum rated current (DC)
Mechanical Specifications	Terminal Accommodation: #14 - #8 AWG Voltage Ratings: Permanently marked on device	Terminal Accommodation: #14 - #8 AWG Voltage Ratings: Permanently marked on device	Terminal Accommodation: #14 - #8 AWG Voltage Ratings: Permanently marked on device

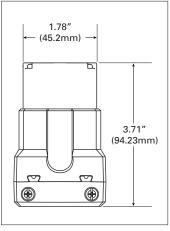
Table 3. Materials

Catalog No.	AHCL530 Series		
Device Type	Plug & Connector	Color Coded Single Receptacles	Flanged Inlet & Outlet
NEMA Config	NEMA L5-30	NEMA L5-30	NEMA L5-30
Outer Shell	Nylon	N/A	Nylon
Interior Body	Nylon	N/A	Nylon
Terminal Retainer	Polycarbonate	N/A	Polycarbonate
Blades	Brass	N/A	0.062" thick brass (inlet only)
Line Contacts	Bronze, tin plated	0.041" thick brass	0.031" thick bronze (outlet only)
Terminal Clamps/Plates	Steel, tin plated	0.041" thick brass	Steel
Face	N/A	Glass-filled nylon	N/A
Base	N/A	Glass-filled nylon	N/A
Mounting Strap	N/A	0.050" thick steel, zinc plated	N/A
Terminal Screws	#10-32 brass, zinc plated (neutral screw)	#10-32 brass, nickel plated (neutral screw)	#10-32 brass, nickel plated (neutral screw)
Ground Screw	#10-32 brass (green)	#10-32 brass (green)	#10-32 brass (green)
Assembly Screws	Steel, nickel plated	N/A	Steel, nickel plated
Gasket/Dust Shield	EPDM	N/A	N/A
Cord Clamp Screws	Steel, nickel plated	N/A	N/A
Cord Clamp	Nylon	N/A	N/A
Ground Contacts	0.041" thick brass	N/A	N/A
Back Plate	N/A	0.041" thick brass, nickel plated	N/A
Mounting Screws	N/A	Steel, zinc plated	Steel, zinc plated

Project Name:	Prepared By:
Project Number:	Date:
Catalog Number:	Type:

Product Dimensions





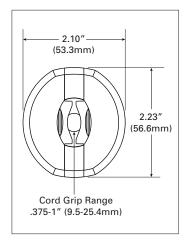


Figure 1. AHCL530P

Figure 2. AHCL530C

Figure 3. Bottom View

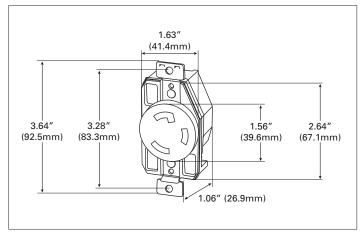
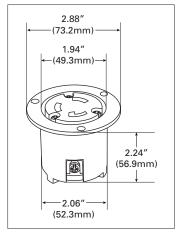


Figure 4. AHCL530R



← 2.06″ → (52.3mm)

Figure 6. AHCL530FI

2.88"

1.94"

(49.3mm)

2.24"

(56.9mm)

(73.2mm) -

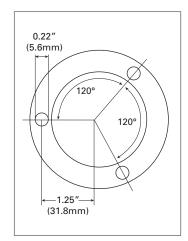


Figure 7. Top View

Arrow Hart color coded industrial grade L5-30 locking devices

Project Name:	Prepared By:
Project Number:	Date:
Catalog Number:	Type:

Certifications & Compliances

Catalog No.		c (UL) us	(II)	⊕	F (I) S	NÚM 426	_	$ \underline{\mathscr{L}} $	
AHCL530P		•				•	•	•	•
AHCL530C		•				•	•	•	
AHCL530R			•	•	•	•	•	•	•
AHCL530F0		•				•	•	•	
AHcL530FI		•				•	•	•	•
KEY:	c(UL)us	cULus		(H)	UL	⊕	CSA		F®s Fed Sp

Parts are manufactured and designed in accordance with article 4 of the European Union's RoHS2 directive 2011/65/EU

Compliances, specifications and availability are subject to change without notice.

Electrical Sector 203 Cooper Circle Peachtree City, GA 30269 United States Eaton.com/wiringdevices

Electrical Sector Canada Operations 5925 McLaughlin Road Mississauga, Ontario, L5R 1B8 EatonCanada.ca Eaton.com/wiringdevices

AFTA

✓ ROHS

© 2018 Eaton All Rights Reserved Printed in USA
Publication No. TD630027EN (rev 1)
December 2018 Cerrada 8 de Mayo Cuautitlan, Mexico CP 54800 Eaton.mx Eaton.com/wiringdevices

Electrical Sector

Mexico Operations

Col. Villa Jardin esq.

Carr. Tlalnepantla -Cuautitlan Km 17.8 s/n



Cleveland, OH 44122 United States Eaton.com

Eaton is a registered trademark.

All other trademarks are property of their respective owners.