369918g 1 03.12.18

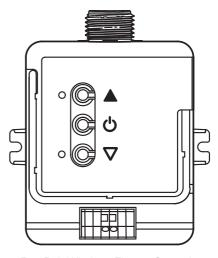
Vive PowPak Fixture Controls

The PowPak wireless fixture control is a radio-frequency (RF) device that controls either the Lutron EcoSystem or 0–10 V== electronic fluorescent ballasts and LED drivers (depending on model). This is based on RF input from Pico remote controls, Radio Powr Savr wireless sensors, or wired inputs from the PowPak fixture sensor. The control module mounts to a fixture or a U.S.-style junction box. Communication with RF input devices is accomplished using Lutron Clear Connect RF Technology. See **Applications and Selecting the Right Control** for more details on selecting the appropriate controls for your application.

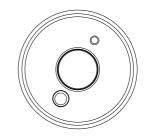
The PowPak fixture sensor (optional) mounts to the ceiling or to a fixture and measures light in the space (daylighting) while detecting people moving within an area to determine passive infrared occupancy. The sensor controls the lights to balance light level in the space, combining convenience, exceptional energy savings, and ease of installation. The sensor contains two wires which connect to the PowPak wireless fixture control.

These products are also compatible with the Vive hub which enables a simple setup process using a standard web browser on any Wi-Fi⊚ enabled phone, tablet or computer. It also enables control and monitoring of all Vive devices. The Vive hub can be added at any time. System reprogramming will be required. For a complete list of features supported with the Vive hub, see specification submittal 369902 at www.lutron.com

Note for Replacement: FCJS - the "S" model can replace the non-"S" model.



PowPak Wireless Fixture Control



Pane

PowPak fixture sensor

Models Available

Model Number	Description
FC-SENSOR	PowPak fixture sensor (occupancy)
FC-VSENSOR	PowPak fixture sensor (vacancy) ¹
FCJS-010 ²	PowPak wireless fixture control for 0-10 V ballasts and drivers
FCJS-ECO ³	PowPak wireless fixture control for EcoSystem ballasts and drivers
FCJS-010-EM	Emergency PowPak wireless fixture control for 0-10 V ballasts and drivers
FCJS-ECO-EM	Emergency PowPak wireless fixture control for EcoSystem ballasts and drivers

¹ Lights do not turn on automatically with a vacancy sensor. A Pico remote control is needed to turn on the lights.

ELUTRON SPECIFICATION SUBMITTAL

Job Name:	Model Numbers:	
Job Number:		

² For a bulk pack of 8 pieces, order FCJS-010-BULK8.

³ For a bulk pack of 8 pieces, order FCJS-ECO-BULK8.

369918g 2 03.12.18

Dago

Applications and Selecting the Right Control

Suggested applications:

PowPak Fixture Sensor:

- Great for individual control in cubicles
- Maximize energy savings (fixtures in unoccupied spaces do not turn on)
- Simplifies the determination of what's needed for a job

Radio Powr Savr Sensors:

- Cover large areas with a single sensor
- Sensor can mount anywhere in the space
- Fixtures assigned to Radio Powr Savr occupancy sensors turn on and off together
- In order to have a row of fixtures dim up or down together in response to daylight, a Radio Powr Savr daylight sensor must be used

Daylighting: Radio Powr Savr vs. PowPak Fixture Sensor

PowPak wireless fixture controls have two options for daylighting. The PowPak fixture sensor can be used for simple, out-of-the-box daylighting. The Radio Powr Savr wireless daylight sensor can be added for the ability to adjust and fine tune daylighting settings.

- Radio Powr Savr daylight sensors provide the ultimate flexibility in daylighting: target light level (tuning) and gain value (through calibration) can be adjusted independently. Daylighting rows/zones can be setup so that multiple fixtures dim in unison (also known as "grouping"). Radio Powr Savr daylight sensors can be placed anywhere since they are completely wireless, and performance can be optimized through placement and fine tuning.
- PowPak fixture sensors are an easy way to add simple daylighting to a localized area without requiring setup.
 PowPak fixture sensors are quick to install with a twowire connection, and calibrate automatically. Each
 PowPak fixture sensor should be mounted within 2 ft (0.6 m) of the fixture it is controlling.

SLUTRON 9	SPECIFICATION	SUBMITTAL
------------------	---------------	-----------

WEST OF ESTITION		
Job Name:	Model Numbers:	
Job Number:		

369918g 3 03.12.18

The following can be used per each PowPak wireless fixture control:

Wired:

Vive



Maximum of 1 PowPak fixture sensor.
 Note: Only 1 PowPak wireless fixture sensor can be wired per PowPak fixture control.
 Grouping more than 1 PowPak wireless fixture sensor to control a group of PowPak wireless fixture controls requires adding a Vive hub.

Wireless:



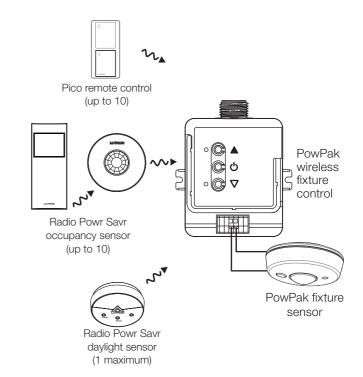
Maximum of 10 Pico remote controls



 Maximum of 10 Radio Powr Savr occupancy sensors



 Maximum of 1 Radio Powr Savr daylight sensor



Notes:

- When using a Radio Powr Savr daylight sensor in conjunction with both a PowPak wireless fixture control and PowPak fixture sensor, the Radio Powr Savr daylight sensor will provide the daylighting input to the control module, and the PowPak fixture sensor daylighting input will be ignored.
- When using a Radio Powr Savr occupancy sensor in conjunction with both a PowPak wireless fixture control and PowPak fixture sensor, occupancy data from both sensors is used; either one detecting occupancy will turn the lights on, and the lights turn off only when both sensors have gone vacant (no longer detect occupancy).
- Grouping can be accomplished by following the basic procedure described in the install guide found at www.lutron.com for putting multiple control modules into association mode. This enables a Radio Powr Savr occupancy sensor or Radio Powr Savr daylight sensor to group and control more than one fixture together.
- Radio Powr Savr occupancy sensors can be used with the PowPak fixture sensor to add coverage area.

Job Name:	Model Numbers:
Job Number:	

369918g 4 03.12.18

Specifications

PowPak Fixture Sensor

Regulatory Approvals

- FC-SENSOR, FC-VSENSOR:
 - cULus Listed
- Complies with requirements for use in other spaces used for environmental air (plenums) per NEC_® 2014 300.22(C)(3)

Power/Load

- Operating voltage: 12 V===
- Operating current: 25 mA
- IEC SELV/NEC® Class 2

Environmental

 Ambient operating temperature: 32 °F to 104 °F (0 °C to 40 °C), 0%–90% humidity, non-condensing; indoor use only

Warranty

 5 Year Limited Warranty. For additional Warranty information, please visit: www.lutron.com/ TechnicalDocumentLibrary/Sensor_Warranty.pdf

Wiring

• Sensor wires are IEC SELV/NEC. Class 2 rated

Settings

- Occupancy sensor timeout (fixture sensor): 15 minutes
- Utilizes a green laser pointer (by others, not a Lutron product) to associate Pico remote controls and Radio Powr Savr sensors to PowPak wireless fixture controls via RF. See Lutron Application Note #407 (P/N 048407 at www.lutron.com) for more information.
 - Green laser specifications:
 - · Wave output: constant
 - · Wavelength: 532 nm
 - Output power: 5 mW maximum
- 2-wire connection between a PowPak fixture sensor and a PowPak wireless fixture control
 - The wires are interchangeable to eliminate miswiring
 - The sensor comes with 2 ft (0.6 m) of wires
 - If hanging pendant fixtures, the maximum wire length between fixture sensor and fixture control is 12 ft (3.7 m). Sensor should be mounted no more than 2 ft (0.6 m) from the fixture.







DANGER

Eye injury and/or blindness hazard; avoid direct eye exposure to laser beam.

- Use of laser pointer is NOT recommended for use with Lutron products located near reflective surfaces.
- Do NOT aim or shine laser pointers at any person, pet, vehicle, or aircraft directly, or through reflection by mirrors or other shiny surfaces. Do NOT view the laser beam through binoculars, magnifying glass, or other optical devices.
- Do NOT allow children to use laser pointers.
- Read and follow the laser pointer manufacturer's instructions on safe use. In the event of injury, get
 medical attention immediately.

4 ¹ / ₂	ITRON	SPECIFICATION SUBMITTAL	1
3S	JIRUN	SECULICATION SUBMITTAL	

Job Name:	Model Numbers:
Job Number:	

369918g 5 03.12.18

Specifications (continued)

PowPak Fixture Sensor (continued)

Features

Occupancy Sensor:

- Passive infrared motion detection with exclusive Lutron XCT Technology for major and minor motion detection.
- 360° field-of-view.
- (13.9 m²) minor motion coverage.

Daylight Sensor:

- Daylight sensor has simple, automatic calibration out-of-the-box.
- Designed to give a linear response to changes in perceived light level.
- Detects ambient light level changes from 0 to 1600 lx (0 to 150 fc).
- Daylight compensation through Lutron reliable closed loop proportional control. For more information, see www.lutron.com/TechnicalDocumentLibrary/daylighting_ white-paper.pdf

WILLITEON ODECLEICATION CUDMITTAL

PowPak Wireless Fixture Control

Regulatory Approvals

- Title 20/24 certified lighting control device. Complies with Title 20 and Title 24 section 110.9
- Enables compliance with lighting control requirements in ASHRAE 90.1 and IECC
- Up to 300 ft² (27.9 m²) major motion coverage and 150 ft² Complies with requirements for use in other spaces used for environmental air (plenums) per NEC_® 2014 300.22(C)(3)
 - Listed in accordance to CAN/ULC S102.2-2010 with a Flame Spread Rating of 0 and a Smoke Developed Classification of 40, with a minimum spacing of 6 ft (1.83 m) off center
 - FCJS-010, FCJS-ECO:
 - cULus Listed
 - IC (Canada)
 - NOM Certified
 - FCC Approved. Complies with the limits for a Class B digital device, pursuant to Part 15 of the **FCC Rule**
 - FCJS-010-EM, FCJS-ECO-EM:
 - cULus Listed
 - IC (Canada)
 - NOM Certified
 - FCC Approved. Complies with the limits for a Class B digital device, pursuant to Part 15 of the FCC rule
 - UL 924 Listed

Environmental

- Ambient operating temperature: 32 °F to 104 °F (0 °C to 40 °C), 0%–90% humidity, non-condensing; indoor use only
- All drivers and ballasts used with Vive wireless controls must comply with the limits for a Class A device, pursuant to Part 15 of the FCC rules

Wiring

Control wires can be run as either Class 1 or Class 2

Dogg

- FCJS-010 (gray and violet wires)
- FCJS-ECO (violet wires)

SECTION SPECIFICATIO	1 SUBMITTAL	raye
Job Name:	Model Numbers:	
Job Number:		

369918g 6 03.12.18

Specifications (continued)

PowPak Wireless Fixture Control (continued)

Power/Load

- Power measurement: Accurate to ±2%, or 0.5 W, whichever is higher
- 1 A switching maximum, electronic ballast or LED driver
- No more than 3 drivers or ballasts
- Standby power consumption < 1 W
- Works with all ballasts and drivers that provide a current source compliant to IEC 60629 Annex E.2. and whose inrush current does not exceed NEMA410 standards for electronic ballast/driver
- FCJS-010
 - Controls up to 6 mA of 0-10 V== controlled fixtures.
 - · Controls up to 3 ballasts or drivers (IEC 60929 Annex Favorite light level can be set using a Pico remote E.2 requires the ballast or driver to limit the current draw to 2.0 mA maximum)
 - 0-10 V== control link on FC-010 automatically sources or sinks to third-party fixtures
- FCJS-ECO
 - Connects to Lutron EcoSystem LED drivers or ballasts.
 - · Controls up to 3 EcoSystem ballasts or drivers
 - · Multiple ballasts or drivers control only one combined zone of lighting.

Frequency

• 431.0 – 437.0 MHz (U.S.A., Canada)

Range

- Wireless sensors and controls must be located within 60 ft (18 m) line of sight, or 30 ft (9 m), through walls, of the associated control module.
- Utilizes Lutron Clear Connect RF Technology

Settings

- Low-end trim adjustment (default is 1 V=== or ballasts/ drivers minimum for Lutron EcoSystem).
- High-end trim adjustment (default is 10 V== or 100% for Lutron EcoSystem ballasts/drivers).
- Minimum Light Level Setting (optional). Certain applications, such as hallways, may require that the lights never turn off. For these areas, select the minimum light level option and the load will lower to programed low-end level.
- Daylighting dims lights down to OFF.
- Occupied light level can be changed via the Radio Powr Savr occupancy sensor.
- control.
- Power failure memory: If power is interrupted, connected loads will return to the previous level prior to interruption

Mounting¹

• Wireless fixture control mounts to a fixture or a U.S.style junction box through a standard 1/2 in (12.7 mm) knockout. Note: The wireless fixture control needs to be accessible for some programming steps. Record where it is mounted so that it can be easily located later.

WILLITEON	SPECIFICATION	CHEMITTAL
	SPECIFICATION	SUBMITTAL

%LUTRON	SPECIFICATIO	N SUBMITTAL	Page
Job Name:	_	Model Numbers:	
Job Number:			

369918g 7 03.12.18

Dago

Specifications (continued)

PowPak Wireless Fixture Control (continued) Emergency Model Sequence of Operation

With a Vive hub:

- Normal mode: The FCJS-010-EM/FCJS-ECO-EM can dim loads as normal and respond to local button presses, Pico wireless controls, and occupancy/ daylight sensors.
- If the emergency PowPak wireless fixture control loses power for greater than 250 mS, it will automatically go into emergency mode (full output, relay closed), when emergency power is restored to the PowPak, for as long as the Vive hub has no power. All local buttons, Pico wireless controls and occupancy/daylight sensors will not respond. The emergency light level of the emergency PowPak can be configured using the Vive hub.
- When normal power is restored to the Vive hub and emergency PowPak wireless fixture control, the emergency PowPak wireless fixture control will return to the previous light level in most cases within 3 minutes, but guaranteed within 10 minutes of normal power being restored. It will again accept local button control, input from Pico wireless controls, and occupancy/ daylight sensors.

STITEON SPECIFICATION SUBMITTAL

Without a Vive hub:

- Normal mode: The FCJS-010-EM/FCJS-ECO-EM can dim loads as normal and respond to local button presses, Pico wireless controls, and occupancy/ daylight sensors.
- If the emergency PowPak wireless fixture control loses power for greater than 250 mS, it will automatically go into emergency mode (full output, relay closed) for 90 minutes, when emergency power is restored to the PowPak. All local buttons, Pico wireless controls and occupancy/daylight sensors will not respond for 90 minutes.
- When normal power is restored, the emergency PowPak will remain in emergency mode for 90 minutes (full output, relay closed). It will then return to the previous light level and accept local button control, inputs from Pico wireless controls, and occupancy/daylight sensors.

Warranty

 Please visit: www.lutron.com/ TechnicalDocumentLibrary/369-119_Wallbox_ Warranty.pdf

WEST STEER S		ı ago	
	Job Name:	Model Numbers:	
	Job Number:		

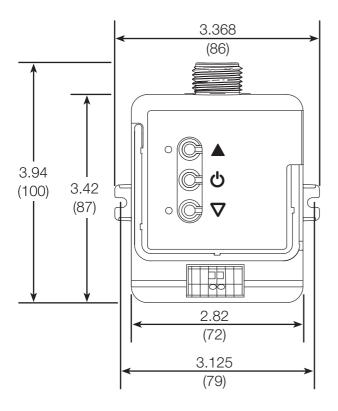
¹ For more guidelines and installation best practices, refer to Lutron Application Note #620 (P/N 048620) at www.lutron.com

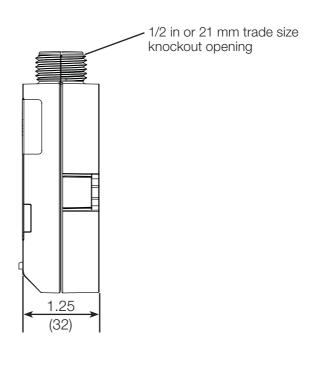
369918g 8 03.12.18

Dimensions

Wireless Fixture Control

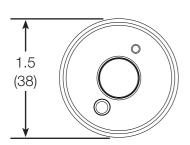
Measurements shown as: in (mm)

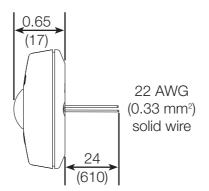




Sensor

Measurements shown as: in (mm)



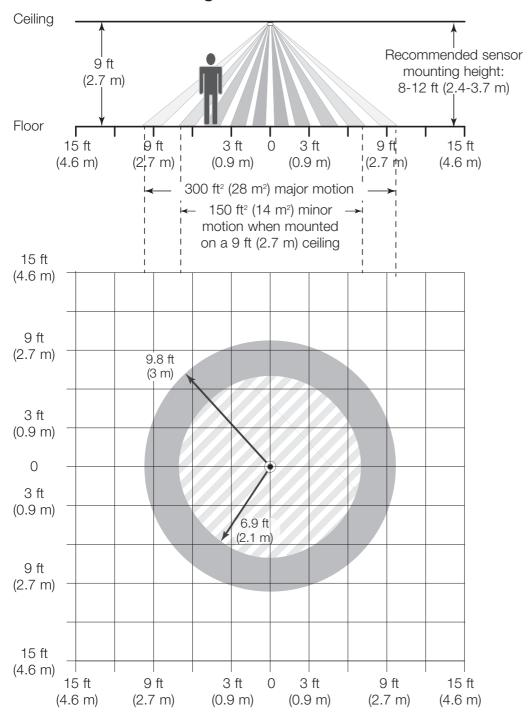


LUTRON SPECIFICATION SUBMITTAL

Job Name:	Model Numbers:
Job Number:	

369918g 9 03.12.18

Sensor Detection Range



Definitions:

Major motion: Movement of a person entering or passing through an area.

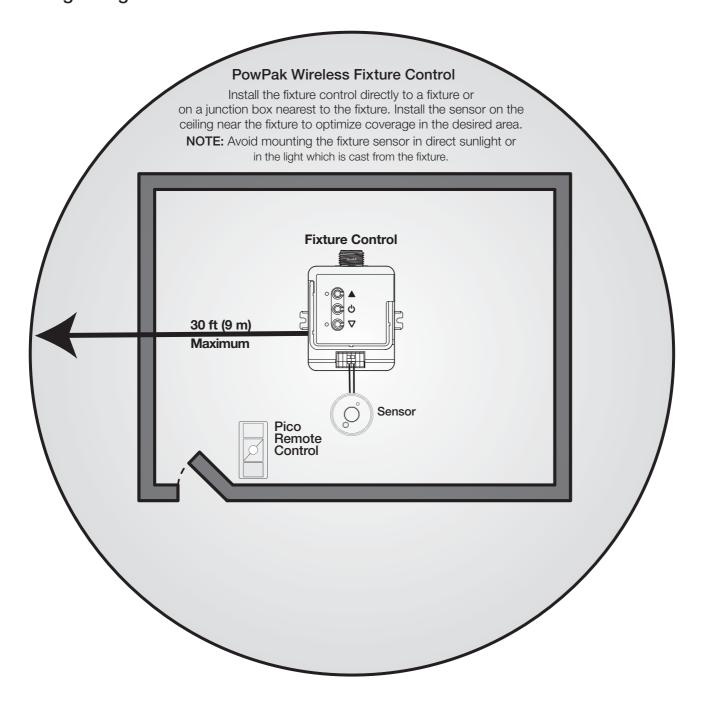
Minor motion: Movement of a person occupying an area and engaging in small activities (e.g., reaching for a telephone, turning the pages of a book, opening a file folder, picking up a coffee cup).

LUTRON SPECIFICATION SUBMITTAL

Job Name:	Model Numbers:
Job Number:	

369918g 10 03.12.18

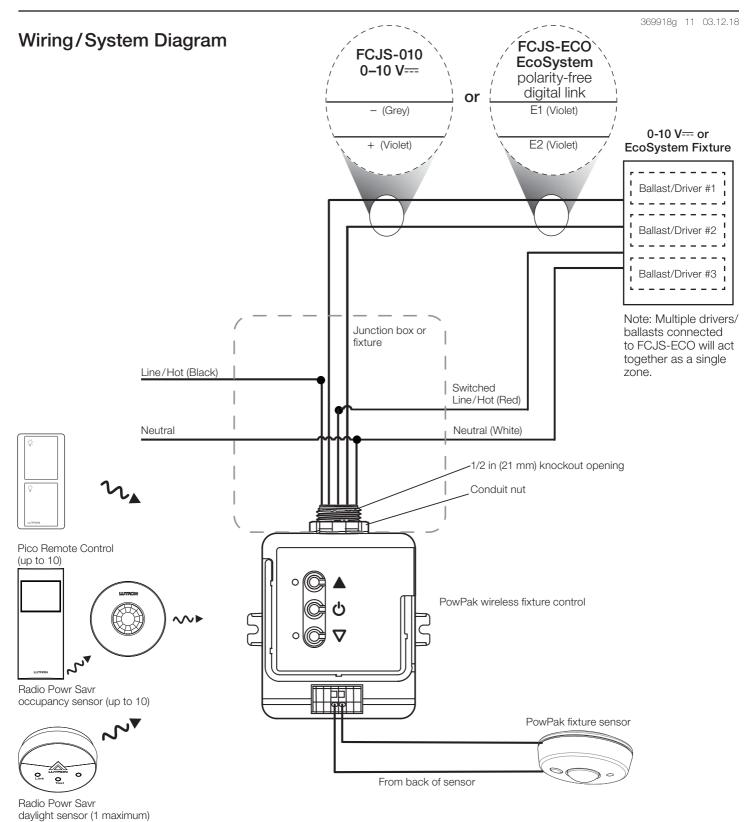
Range Diagrams



NOTE: Wireless sensors and controls must be located within 60 ft (18 m) line of sight, or 30 ft (9 m), through walls, of the associated control module.

LUTRON SPECIFICATION SUBMITTAL

Job Name:	Model Numbers:
Job Number:	

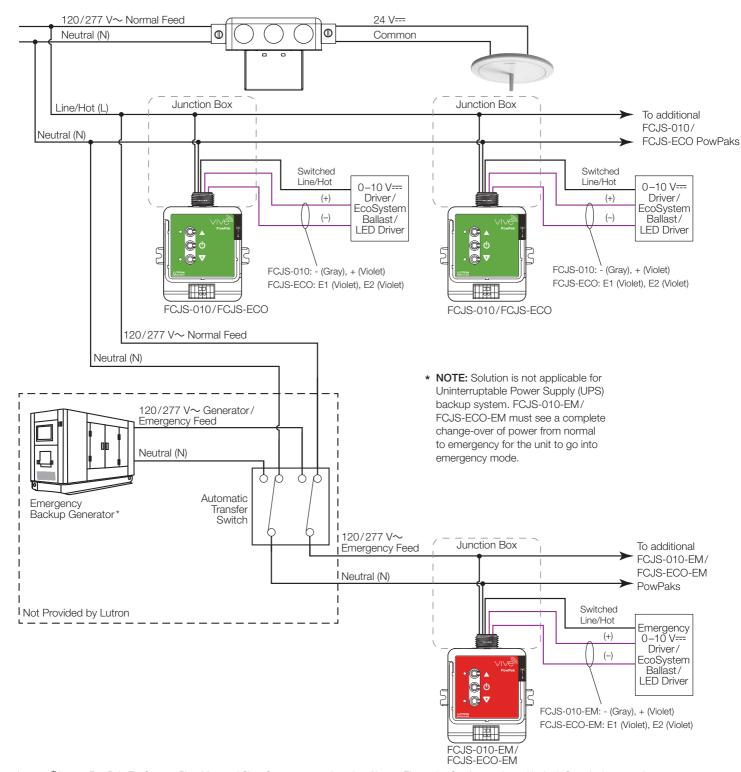


LUTRON SPECIFICATION SUBMITTAL

Job Name:	Model Numbers:
Job Number:	

369918g 12 03.12.18

System Wiring Diagram (Vive Hub with Emergency PowPak)



Lutron, *Lutron, PowPak, EcoSystem, Pico, Vive, and Clear Connect are trademarks of Lutron Electronics Co., Inc., registered in the U.S. and other countries. Radio Powr Savr and XCT are trademarks of Lutron Electronics Co., Inc. NEC is a registered trademark of National Fire Protection Association, Quincy, Massachusetts.

LUTRON SPECIFICATION SUBMITTAL

Job Name:	Model Numbers:
Job Number:	