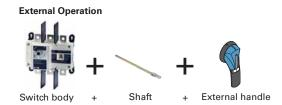
Product Selection

Switch body

Direct Operation

R9 Series Non-Fusible 100-1200A

Direct handle



				Door Interlocked	Shaft Extensions for External Handle—		DOD	
Ampere Rating (Frame)	Number of Poles	Switch Body Only	Direct Handle	External Pistol Handle (Choose One)	In (mm) (Choose One)	Auxiliary Contacts	Terminal Screens (Choose One)	Terminal Lugs ③
100 (D Frame)	3	R9D3100U	DHR9DE	Size 2, Black 1, 3R, 12 Defeatable PHB2N12F Size 2, Red 1, 3R, 12 Defeatable		1NO + 1NC AC1NONCDE AC1NONCDELL 2NO + 2NC AC2NONCDE AC2NONCDELL	3-pole, Line side only TS3R9DT 3-pole, Load side only TS3R9DB 4-pole, Line or load side TS4R9DTB	LK3R9DL
	4	R9D4100U						LK4R9DL
200 (D Frame)	3	R9D3200U						LK3R9DL
	4	R9D4200U						LK4R9DL
400 (E Frame)	3	R9E3400U		PHR2N12F	19.70 (500.0)		3-pole, Line side only TS3R9ET 3-pole, Load side only TS3R9EB	LK3R9EM
	4	R9E4400U		Size 2, Black 4, 4X Defeatable PHB2N4XF	SF500PH10X10			LK4R9EM
				Size 2, Red 4, 4X Defeatable PHR2N4XF			4-pole, Line or load side TS4R9ETB	
600 (F Frame)	3	R9F3600U	DHR9FG	Size 3, Black 4, 4X Defeatable PHB3N4XF	7.90 (200.0) SF200PH15X12	1NO AC U Type AC1NOR9 ^②	TS3R9F ①	LK3R9FN
	4	R9F4600U					TS4R9F ①	LK4R9FN
800 (G Frame)	3	R9G3800U			12.60 (320.0) SF320PH15X12 1.70 (400.0) SF400PH15X12 19.7 (500.0) SF500PH15X12	1NC AC U Type AC1NCR9 @	TS3R9G ①	LK6R9G
	4	R9G4800U		Size 3, Red 4, 4X Defeatable PHR3N4XF Size 4, Black 4, 4X Defeatable PHB4N4XF Size 4, Red			TS4R9G ①	— LK8R9G
1000 (G Frame)	3	R9G31000U						
	4	R9G41000U						
1200 (G Frame)	3	R9G31200U						
	4	R9G41200U						
				4, 4X Defeatable PHR4N4XF				

Notes

- ① Top (line side) supplied as standard.
- Auxiliary contact requires holder (catalog number ACHFG) when used on F and G Frame switches (non-fusible 600–1200A).
- ® Each catalog number is for line or load side. For both line and load, please order two sets.

DC Rated Disconnects

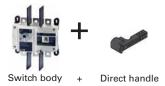


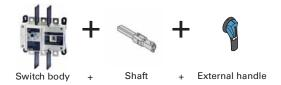
Features

- Switching technology
- Up to 600 Vdc according to UL 98/CSA
- Up to 1000 Vdc according to IEC 947-3

R9 Series DC Rated Disconnects

Product Selection





Front Operation—Three- and Four-Pole















				_	-				
Ampere Rating	Number of Poles		Direct Handle	External Handle (Choose One)	Shaft for External Handle In (mm) (Choose One)	Auxiliary Contacts (Choose One)	Terminals Shroud	Terminal Lugs	Jumpers for Connecting Poles in Series
100 3 4	3	R9D3100UDC	DHR9DE	S2 Type	7.90 (200.0)	С Туре	3P ②	3P ④	2 pieces
	4	R9D4100UDC		Black 1, 3R, 12 ^①	SF200PH10X10	1st Contact NO+NC	TS3R9DT	LK3R9DL	DCJUMPD2
				PHB2N12F	12.60 (320.0)	AC1NONCDE	3P ③	4P ④	3 pieces
200 3 4	3	R9D3200UDC	_	Red/Yellow	SF320PH10X10	С Туре	TS3R9DB	LK4R9DL	DCJUMPD3
	4	R9D4200UDC	_	1, 3R, 12 ^① PHR2N12F	15.7 0 (400.0) SF400PH10X10	2nd Contact NO+NC AC2NONCDE	4P [®] TS4R9DTB		
				Black 4, 4X ① PHB2N4XF					
400 3 4	3	R9E3400UDC	_	Red/Yellow 4, 4X ① PHR2N4XF			3P ②	3P ④	2 pieces
	4	R9E4400UDC					TS3R9ET	LK3R9EM	DCJUMPE2
							3P ^③ TS3R9EB	4P ④ LK4R9EM	3 pieces DCJUMPE3
							4P 4) TS4R9ETB		

Notes

- 1 Defeatable handle.
- 2 Top (line side).
- 3 Bottom (load side).
- Top or bottom (line or load side).