Suppressors

XTMCXR_	RC Suppr	essor 1			
and a	Voltage	For Use with	Circuit Symbol	Pkg. Qty. ②	Catalog Number
	24–48	XTMC6A_, XTMC9A_		10	XTMCXRSW
XTMC Relay with Installed Suppressor	48–130	XTMC6A_, XTMC9A_	A2	10	XTMCXRSA
	110–250	XTMC6A_, XTMC9A_		10	XTMCXRSB

Varistor Suppressor ³

Voltage	For Use with	Circuit Symbol	Pkg. Qty. ②	Catalog Number
24–48	XTMC6A_, XTMC9A_		10	XTMCXVSW
48–130	XTMC6A_, XTMC9A_		10	XTMCXVSA
110–250	XTMC6A_, XTMC9A_		10	XTMCXVSB
380–415	XTMC6A_, XTMC9A_		10	XTMCXVSN

Mechanical Interlock

XTMCXML	Mechanical Interlock		
P.TN	Description	Pkg. Qty. ②	Catalog Number
	Mechanical interlock	5	XTMCXML

Notes

For two contactors with AC or DC operated magnet system that are horizontally or vertically mounted, the distance between contactors is 0 mm and the mechanical lifespan is 2.5 x 10⁶ operations.

^① For AC operated contactors, 50/60 Hz. Note dropout delay.

⁽²⁾ Orders must be placed in multiples of package quantity listed.

^③ For AC operated contactors, 50/60 Hz. DC operated contactors have integrated varistor suppressors.

XTMC Instal

XTMCX_





M4

|← 35 [1.38]→|

₫

50 [1.97]

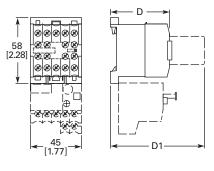
۷

+

Dimensions

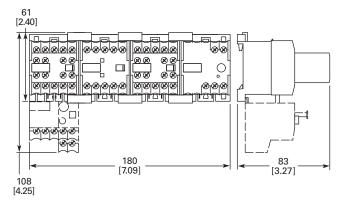
Approximate Dimensions in mm [in.]

Non-Reversing Mini Contactor

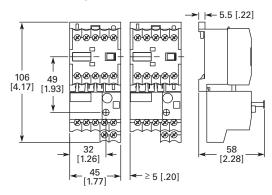


	ХТМС	ХТМСС
D	52 [2.05]	54 [2.13]
D1	83 [3.27]	86 [3.39]

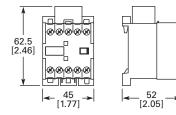
Star-Delta Starter Combinations



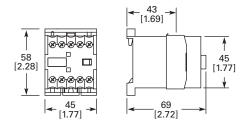
Non-Reversing Mini Contactor with Overload Relay



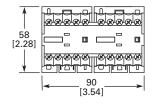
XTMCXRSA, XTMCXVSA Mini Suppressors



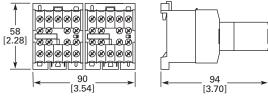
XTMCXTSA Mini Sealable Shroud



XTMCXML Mechanical Interlock







Reversing Mini Contactor

