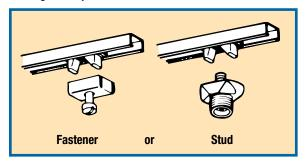


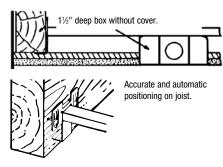
Box Hangers and Supports

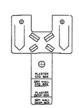
Adjustable Bar Hangers for Plaster and Drywall

Packaged complete with either...



1/2", 3/4", 7/8" Lath and Plaster



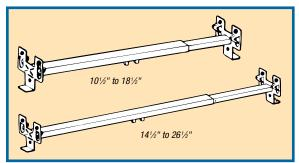


Endplate locator tab is scored and marked for lath and plaster drywall applications with standard and deep boxes.


Ease of Installation:

Claws provide temporary support for proper positioning until permanently installed.

Two adjustable lengths:



3%", 1⁄2" , 5%" Drywall Board



Foot straightened gauges for $1\prime\!2"\text{-deep}$ box with cover or $2\prime\!k"\text{-deep}$ box without cover. With foot broken off gauges for shallow pan box.

CAT. NO.	DEPTH OF END PLATE (IN.)	BR LENGTH (IN.)	STUD OR FASTENER	STD. CTN.
For 3%", 1/2" and 5%" Wall B	Board and Plaster — 50 lb. Max. Load	Rating		
6010DW-25	13/16	101/2-181/2	Stud	25
6010ADW-25	13/16	141⁄2-261⁄2	Stud	25
6011DW-25	13/16	101/2-181/2	Fastener	25
6011ADW-25	¹³ ⁄ ₁₆	141/2-261/2	Fastener	25

*Score marks for drywall and plaster depths.



United States Tel: 901.252.8000 800.816.7809 Fax: 901.252.1354 Technical Services Tel: 888.862.3289

