# NONMETALLIC SURFACE RACEWAY SYSTEMS

# 300 SERIES™ DUCT



300 Series™ Duct conceals electrical cords and low voltage wiring. With a full complement of fittings and adhesive backing, 300 Series Duct is easy-to-install and paintable so that it blends with any decor.

### **CODE REFERENCE**

300 Series Duct is not UL Listed and is designed only for use in protecting electrical cords, low voltage wiring and cabling.

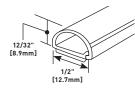
### **COLOR OPTIONS**



300 Series™ Duct is available in an ivory finish and is paintable using latex paint.

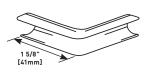
### **300 Series Faceplates Ordering Information**

# 300 Duct



One-piece latching duct. 5' [1.5m] strip extruded from rigid natural PVC. Adhesive back. Smooth texture ivory.

# 317 Internal Elbow



For right angle turns around internal corners.

# 306 Coupling



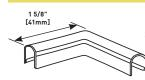
For joining strips of 300 Series duct.

# 318 External Elbow



For right angle turns around external corners.

### 311 Flat Elbow



For right angle turns on the same surface.

# **PVC-1** Raceway Cutter



Regular duty cutter. Ideal for use with small nonmetallic raceways.