5400 SERIES[™] RACEWAY

Large Capacity, Multiple Channel

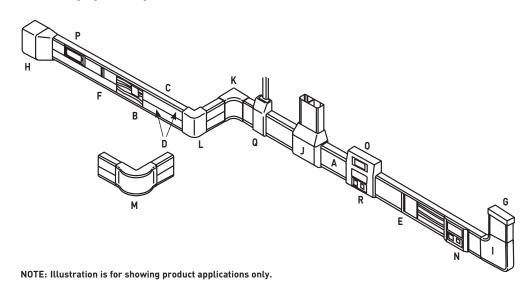


Large capacity, multiple channel raceway. Lightweight and easy-to-cut. Ideal for power or communication installations that require multiple services.

CODE REFERENCE

Listed Raceway: File E90378 Guide RJTX. Complies with flammability requirements of UL-5A. Fittings: File E90377 Guide RJYT. Meets Article 388 of NEC. UL Listed for up to 600V. Meets Section 12-1600 of CEC.

5400 Series Raceway System Layout



KEY

- A. 5400C Raceway Cover
- B. 5400TWC Twin Cover Wire Clip
- C. 5400TB Two Compartment Base
- D. 5400TC Twin Snap Cover
- E. 5406A Cover Clip
- F. 5406T Twin Cover Seam Clip
- G. 5410 Entrance End Fitting
- H. 5410DFO Entrance End Feed
- I. 5411FO Flat Elbow
- J. 5415 Tee
- K. 5417FO Radiused Internal Elbow
- L. 5418 Standard External Elbow
- M. 5418FO Radiused External Elbow
- N. 5450 In-Line Device Bracket
- 0. 5450A3 Multiple Device Bracket
- P. 5450T Twin Snap Device Bracket
- **Q.** 5474 Transition Fitting **R.** Communication Device

COLOR OPTIONS

5400 Series™ Raceway Part Numbers with a "-WH" suffix have a white finish. Part Numbers without a suffix are only available in an ivory finish. 5400 Series Raceway is paintable using latex paint or stain.

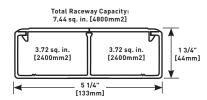
Custom color options are also available. Consult the factory for more information.

142

5400 SERIES[™] RACEWAY Ordering Information

5400 Series Raceway Wire Fill Capacities for Communications

	CABLE/WIRE SIZE	0.D. (Approx Inches	. Dia.) []	SECTION EACH COMPARTMENT 40% FILL*
UNSHIELDED TWISTED PAIR	4-pair, 24 AWG, Cat 3 4-pair, 24 AWG, Cat 5e 4-pair, 24 AWG, Cat 6 4-pair, 24 AWG, Cat 6a* 25-pair, 24 AWG	0.190 0.210 0.250 0.354 0.410	[4.8] [5.3] [6.3] [9.0] [10.4]	52 42 30 15 11
COAXIAL	RG6/U	0.270	[6.9]	26
FIBER	ZipCord Round 4 Strand Fiber Round 6 Strand Fiber	0.118 x 0.236 0.187 0.256	[3 x 6] [4.8] [6.5]	53 54 28



NOTE: For additional information, refer to the Technical Section.

 st Wire capacity is reduced to allow for proper conductor bend radius and maximum

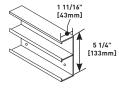
permissible heat rise. ** Category 6 augmented (6a) cable for 10 gigabit ethernet – max allowed cable diameter per addenda No. 11 ANSI TIA/EIA 568-B.2.

5400 Series Raceway Wire Fill Capacities for Power

	WIRE SIZE THHN/THWN	0.D. (Appr Inches	rox. Dia.) []	NUMBER OF CONDUCTORS EACH COMPARTMENT
POWER WIRING WITHOUT DEVICES	14 AWG	0.111	[2.8]	50
	12 AWG	0.130	[3.3]	34
	10 AWG	0.164	[4.2]	60
	8 AWG	0.216	[5.5]	21
	6 AWG	0.254	[6.5]	19
POWER WIRING WITH DEVICES	14 AWG	0.111	[2.8]	50
	12 AWG	0.130	[3.3]	34
	10 AWG	0.164	[4.2]	60
	8 AWG	0.216	[5.5]	21
	6 AWG	0.254	[6.5]	19

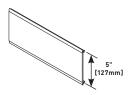
* Total raceway capacity not to exceed capacity specified in Compartment.

5400TB Two-Compartment Raceway Base



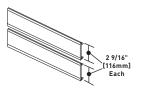
Two equal compartments – Base accepts single or Twin Snap Cover. 5400 Series raceway is available in 8' [2.4m] lengths with pre-punched mounting holes, packed 48' [14.6m] per carton. Available in standard ivory (5400TB) and white (5400TB-WH).

5400C Full-Width Raceway Cover



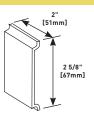
Use with 5400 Series Raceway. Available in 8' [2.4m] lengths, packed 48' [14.6m] per carton. Available in standard ivory (5400C) and white (5400C-WH).

5400TC Twin Snap Raceway Cover



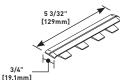
Use with 5400 Series Raceway in Twin Snap applications. Order cover for each compartment. Available in 8' [2.4m] lengths. Available in standard ivory (5400TC) and white (5400TC-WH).

5400TWC Twin Snap Cover Wire Clip



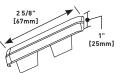
Retains wires in raceway.

5406A Cover Clip



For covering joint where two pieces of 5400C Raceway Cover come together. Available in standard ivory (5406A) and white (5406A-WH).

5406T Twin Cover Clip



For covering joint where two pieces of 5400TC Cover come together. Available in standard ivory (5406T) and white (5406T-WH).