# 2000 SERIES® RACEWAY

### 2000 Series Raceway Wire Fill Capacities For Communications 2000 Series Raceway Wire Fill Capacities For Power

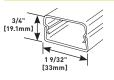
		O.D. (APPF		
	CABLE/WIRE SIZE	Inches	[mm]	40% FILL
UNSHIELDED TWISTED PAIR	4-pair, 24 AWG, Cat 3	0.190	[4.8]	11
	4-pair, 24 AWG, Cat 5e	0.210	(5.3)	9
	4-pair, 24 AWG, Cat 6	0.250	(6.3)	6
	4-pair, 24 AWG, Cat 6a*	0.354	(9.0)	3
	25-pair, 24 AWG	0.410	(10.4)	2
COAXIAL	RG6/U	0.270	[6.9]	5
FIBER	ZipCord	0.118 x 0.236	[3 x 6]	11
	Round 4 Strand Fiber	0.187	[4.8]	11
	Round 6 Strand Fiber	0.256	[6.5]	6

WIRE SIZE	0.D.		NO. OF CONDUCTORS		
THHN/THWN	Inches	[mm]	WITHOUT DEVICES	WITH PLUGMOLD RECEPTACLE	
14 AWG	0.111	[2.8]	7	5	
12 AWG	0.130	[3.3]	7	5	

NOTE: For additional information, refer to the Technical Section. \* Category 6 augmented (6a) cable for 10 gigabit ethernet – max allowed cable diameter per addenda No. 11 ANSI TIA/EIA 568-B.2.

### 2000 Series Raceway Ordering Information

### V2000BC, G2000BC Raceway Base & Cover



Packed ten (10) 5' [1.5m] lengths per carton.

### V2000B-5, G2000B-5, V2000B-10, G2000B-10 Raceway Base



.040" [1.0mm] steel. Packed twenty (20) 5' [1.5m] lengths per carton. 10' [3m] lengths (V2000B-10, G2000B-10) are also available. Packed 100' [30.5m] per carton.

### V2000BC, G2000BC Raceway Base & Cover



.025" [.8mm] steel. Packed twenty 5' [1.5m] lengths per carton. Shipped without receptacle hole cuts.

#### 620 2000 Series Raceway Base & Cover Cutter



Portable cutter for both 2000 Series Raceway Base and Cover. Provides clean and easy square cuts every time.

### 620BCK Replacement Blade Kit

Case hard steel replacement blades and die set for 620 Cutter.

### W30/W30G Pressure-Type Wire Connectors



W30 - Common connection of two, three, or four No. 12 or No.14 solid copper conductors. **W30G** – Connection of equipment

grounding of 2, 3, or 4 solid conductors No. 14 or No. 12 AWG. 300V maximum; 20A 105° C maximum.

NOTE: Not for use with aluminum conductors.

### **2000WC** Wire Clip (Galvanized)



Additional support for conductors.

### 2001 Coupling (Galvanized)



Connects lengths of 2000B Raceway Base.

### V2003, 2003 Supporting Clip



Supports lengths of 2000 Series Raceway at any point desired. Mounts to surface with No. 6 flathead screw. 2003 support clip has plated finish. V2003 has ivory finish.

## PLUGMOLD<sup>®</sup> 2000 SERIES<sup>™</sup>



Two-piece, low profile multiple outlet raceway. Low profile requires minimal space.

#### **CODE REFERENCE**

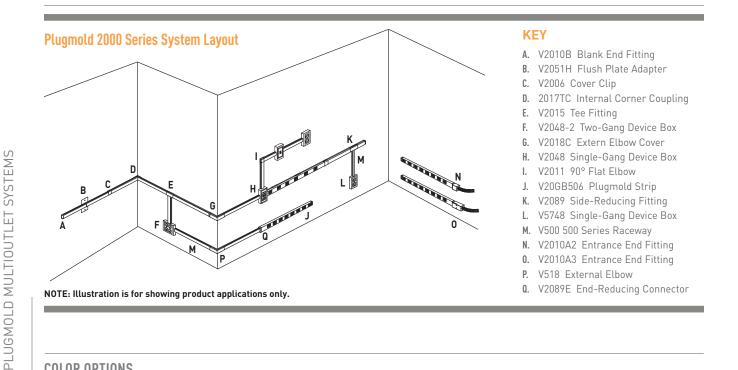
cULus Listed Base & Blank Cover: File E4376 Guide RJBT.

**Multioutlet Assemblies:** File E15191 Guide PVGT.

Fittings: File E41751 Guide RJPR.

Base & Blank Cover& Plugmold Series with Snapicoil Harness: Meets Article 386 of NEC Meets Section 12-3032 of CEC.

Plugmold Wired Sections: Meets Article 380 of NEC. Meets Section 12-3032 of CEC.





Plugmold<sup>®</sup> 2000 Series<sup>™</sup> Part Numbers with a "V" prefix have an ivory finish. Part Numbers with a "G" prefix have a gray finish. Part Numbers with a "S" prefix have a stainless finish. Part Numbers with a "WH" prefix have a white finish. Part Numbers with a "BK" prefix have a black finish. Part  $\dot{N}$  umbers without a prefix have a galvanized steel finish unless otherwise specified.

WWW.LEGRAND.US/WIREMOLD

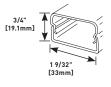
256

Custom color options are also available. Consult the factory for more information.

# PLUGMOLD<sup>®</sup> 2000 SERIES<sup>™</sup>

### **Plugmold 2000 Series Ordering Information**

### 2000BC Base and Cover



2000B Base: .040" [1.0mm] steel; 2000C Cover: .025" [.6mm] steel. Packed ten 5' [1.5m] lengths of each per carton. Available in ivory (V2000BC), gray (G2000BC), black (BK2000BC), white (WH2000BC) and stainless steel (S2000BC).

### 2000B-5 Raceway Base



.040" [1.0mm] steel. Packed twenty 5' [1.5m] lengths per carton. Available in ivory (V2000B-5), gray (G2000B-5), black (BK2000B-5), white (WH2000B-5) and stainless steel (S2000B-5).

### 2000B-10 Raceway Base



.040" [1.0mm] steel. Packed ten 10' [3.05m] lengths per carton. Available in ivory (V2000B-10), gray (G2000B-10), black (BK2000B-10), white (WH2000B-10) and stainless steel (S2000B-10).

### 2000C Raceway Base



.025" [.6mm] steel. Packed twenty 5' [1.5m] lengths per carton. Has no receptacle hole cuts. Available in ivory (V2000C), gray (G2000C), black (BK2000C), white (WH2000C) and stainless steel (S2000C).

### 620 Raceway Base and Cover Cutter



Portable cutter for both 2000 Base and Cover.

### 620BCK Replacement Blade Kit

Replacement blades and die set for 620 Cutter.

### W30/W30G Pressure-Type Wire Connectors



aluminum

conductors.

**W30** – For common connection of two, three, or four No. 12 or No.14 solid copper conductors.

**W30G** – For connection of equipment grounding of 2, 3, or 4 solid conductors No. 14 or No. 12 AWG. 300V maximum; 20A 105° C maximum.

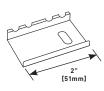
### 2000WC Wire Clip (Plated)



Use when conductors bypass receptacles. Not UL Listed.

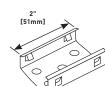
### 2001 Coupling (Galvanized Steel)

1/2" [12.7mm]

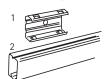


Joins lengths of 2000 Series Raceway Base.

### 2003 Supporting Clip



Temporary support, while positioning lengths of raceway base. Use with 2000 Series Raceway. V2003 has ivory finish; 2003 has plated finish.



- 2003 mounted on surface with No. 6 flathead screw.
- 2. Plugmold 2000 or 2100 snaps into 2003 Supporting Clip.

### 2006 Cover Clip



Covers seam where lengths of cover or base meet. Available in ivory (V2006), gray (G2006), black (BK2006), white (WH2006) and stainless steel (S2006).