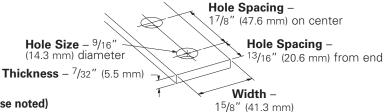


This section offers a full selection of fittings and accessories to complete our strut system. Fittings are made from hot rolled, pickled and oiled plate or strip steel in accordance with ASTM A1018 33,000 PSI min. yield, unless noted.

Dimensions

The following dimensions apply to all fittings except as noted:



Materials & Finishes (Unless otherwise noted)

Finish		
Code	Finish	Specification
PLN	Plain	ASTM A1018 33,000 PSI min. yield
ZN	Electro-Plated Zinc	ASTM B633 SC3 Type III or ASTM A653
GRN	DURA GREEN™	
HDG	Hot-Dipped Galvanized	ASTM A123
SS4	Stainless Steel Type 304	ASTM A240
SS6	Stainless Steel Type 316	ASTM A240
AL	Aluminum	ASTM B209

Note: A minimum order may apply on special material and finishes.

Nuts and bolts are not included with the fittings and must be ordered separately, unless noted.

Pre-Assembled Fittings

Some fittings are available with hex head cap screws and channel nuts pre-assembled.
These fittings and finishes will be flagged using the following symbol.



PA GRN

Load Data

The load data published includes safety factor of 2.5 when used with 12 ga. (2.6) channel (safety factor = ratio of ultimate load to the design load).

Use $^{1}/^{2}$ -13 x $^{7}/^{8}$ " hex head cap screws and $^{1}/^{2}$ "-13 (N225 or TN225) channel nuts for the rated results.

Recommended Bolt Torque

Bolt Size	1/4"-20	⁵ /16"-18	³ /8"-16	¹ /2"-13
Foot/Lbs.	6	11	19	50
Nm	8	15	26	68

See chart on page 113 for setscrew torque.

4Dimension™ Strut System Compatible

These fittings and finishes will be flagged using the following symbol.



Metric

Metric dimensions are shown in parentheses. Unless noted, all metric dimensions are in millimeters.

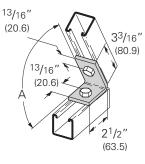


B156 - B161

Two Hole Closed Angle
• Standard finishes: ZN, GRN



Part	Α	Wt./C	
No.		Lbs.	kg
B156	82 ¹ /2°		
B157	75°		
B158	67 ¹ /2°	56	(25.4)
B159	60°		, - ,
B160	52 ¹ /2°		
B161	37 ¹ /2°		

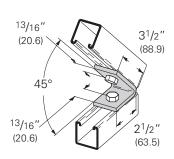


B155

Two Hole Closed Angle

- Standard finishes: ZN, GRN, HDG, SS4
- Wt./C 63 Lbs. (28.6 kg)

PA ZN GRN



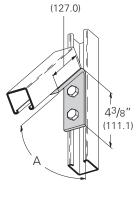
B363 - B369

Four Hole Closed Angle

Standard finishes: ZN, GRN



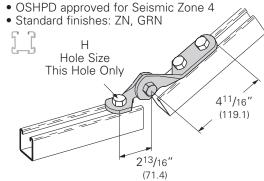
Part	Α	Wt./C	
No.		Lbs. kg	
B363	82 ¹ /2°		
B364	75°		
B365	67 ¹ /2°		
B366	60°	95 (43.1)	
B367	52 ¹ /2°		
B368	45°		
B369	37 ¹ /2°		



5"

B335-2 SERIES

Three Hole Adjustable Hinge

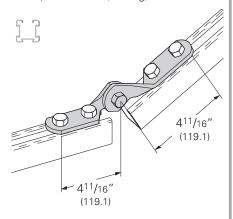


Part No.	Hole Size H	Wt./C	
& Size	In. mm	Lbs. kg	
B335-2-3/8	⁷ /16" (11.1)	96 (43.2)	
B335-2-1/2	⁹ /16" (14.3)	94 (42.3)	
B335-2-5/8	¹¹ /16" (17.4)	92 (41.4)	
B335-2-3/4	¹³ /16" (20.6)	90 (40.5)	

B335

Four Hole Adjustable Hinge

- Standard finishes: ZN, GRN
- Wt./C 110 Lbs. (49.9 kg)

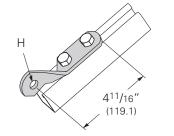


B335V

Three Hole Half Hinge

• Standard finishes: ZN, GRN

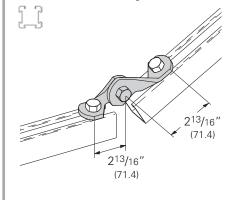
Part No.	Hole Size H		Wt./C	
& Size	ln.	mm	Lbs.	kg
B335V-1/2	9/16"	(14.3)	53	(24.1)
B335V-5/8	11/16"	(17.4)	54	(24.5)
B335V-3/4	13/16"	(20.6)	55	(24.9)



B335-1

Two Hole Adjustable Hinge

- Standard finishes: ZN, GRN
- Wt./C 78 Lbs. (35.4 kg)



PA Pre-assembled fitting



Reference page 73 for general fitting and standard finish specifications.

