



# Introducing eFab

# From online to on-site, eFab by Thomas & Betts reduces labor, inventory, and shipping costs.

eFab is the powerful, comprehensive rough-in solution that allows you to design and order Steel City<sup>®</sup> prefab assemblies online and have them delivered directly to the job site for fast installation. Choose from popular preconfigured combinations, or use our exclusive 3D eFab Configurator to design your assembly just the way you want it. Either way, eFab can help ensure a quality installation every time while greatly improving your cash flow.

Steel City<sup>®</sup> is the industry-leading product line of metallic switch and outlet boxes used in electrical construction. Since 1904, Steel City products have symbolized the highest quality standards in manufacturing and innovative design, with one of the most complete offerings available. Always paying attention to the details, Steel City<sup>®</sup> is known for introducing small improvements that make a big difference, such as the first box offering to standardize slotted/Phillips screws on all boxes.

## Online.

Easily configure the assembly in 3D or choose from our popular preassemblies.

## On-site.

The order is delivered directly from the factory to the job site, fully assembled and labeled as requested.

# On time.

Delivery is made when requested, so planning can be more effective.

## On the money.

Installers have the finished assemblies they need, built to the same high, consistent standard and labeled for every installation point. The result? Big savings on labor, inventory, and shipping.

### Save steps. Save money.

In commercial construction, labor cost is the single largest expense for an electrical contractor. It can be particularly costly to have experienced electricians assembling the thousands of components needed to route, terminate, support, and protect a complicated commercial or institutional electrical system.

eFab takes care of the rough-in labor. You will save on inventory and shipping. And because your components come preassembled in the exact number you require, there is no worry about minimum order requirements on the individual parts, which often lead to leftovers.

## It is all about Total Cost Reduction.

Tap into the efficiencies of eFab and you will see significant savings in all these areas:

- Labor Savings—Custom-designed assemblies of components can save you more than 50% on in-wall rough-in installation costs.
- Material Savings—Special eFab ARRA and Buy-America assemblies can reduce overall material costs by up to 40%.
- **Logistics Savings**—Deliveries of project-specific packaging and labeling direct to the job site reduce material handling and inventory costs.
- **Reduced Waste**—Palletized eFab assemblies reduce on-site packaging and waste.
- **Process Improvements**—eFab lets you design, quote, and order your in-wall rough-in electrical systems and manage it all online.
- Extensive Project Support

# The eFab Configurator

## **Configure your assembly. Then, figure your savings.**

Contractors make or break the bank within the wall and ceiling, with installation accounting for 60–70% of the project cost. Use the Configurator and save.



#### There's a T&B engineered solution for every project:

Schools | Office Buildings | Residential Developments Hospitals and Other Health Care Facilities | Mixed-Use Complexes Retail Centers | Hotels | Resorts | Data Centers

#### Customizing your assembly online.

Through its easy-to-use, intuitive cloud-based interface, the eFab Configurator gives you the power of full 3D manipulation, so you can design, edit, and manage an unlimited number of configurations. As you select parts, the eFab Configurator generates a 3D image of your assembly and assigns a part number, eliminating miscommunication.

#### Streamlining the process.

#### Once your 3D assembly is complete, you can:

- Specify how parts should be labeled and packaged together for added ease on the job site
- Instantly receive a quote
- Download your 3D image for submittal, including DXF file
- Produce a drawing with part numbers
- Print a bill of materials (BOM), including catalog numbers and descriptions

eFab creates a library of your assemblies, which can be accessed through the cloud by co-workers for reference or for ordering. Your assembly can be accessed anytime, anywhere from any computer connected to the internet.

#### Calculate your savings.

Whether you configure your own assembly or select one of our standard options, you will realize substantial labor cost savings. To calculate the savings associated with each type of assembly, check out our Labor Savings Calculator at **tnb.com/SteelCityeFab**. You can adjust the labor rate, quantities, and material costs to forecast your savings in both dollars and time.

To learn more visit **tnb.com/SteelCityeFab**, where you can view a demo video and access the eFab Configurator.



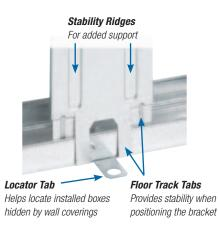
## Quality you can count on

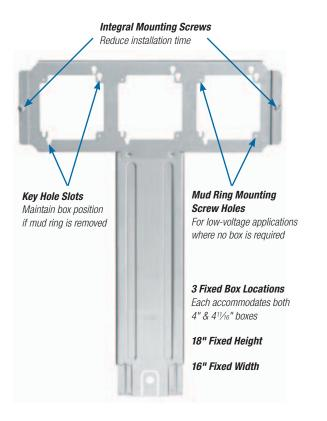
Thomas & Betts eFab assemblies are made from high-quality Steel City<sup>®</sup> components. They are designed to work together in perfect harmony, whether you choose to customize your own assembly or order one of our popular standard combinations.

#### **Floor Mount T Bracket**

# Consistent box locations and box height...every time

Consistency results in efficiency and labor savings on the job. With three fixed box locations and a fixed height of 18", the Steel City® Pre-Fab T Bracket provides a consistent installation every time. For added efficiency, the bracket includes integral mounting screws that help reduce installation time. A handy locator tab at the base of the bracket saves you the time of looking for installed boxes that have been hidden by wall coverings. The base also features unique floor track tabs. The inner tab slides in front of the floor track, and the two outer tabs slide behind the floor track to provide stability when positioning the bracket.





Floor Mount T Bracket						
Cat. No.	Description	Std. Pkg. Quantity	UPC Number			
H16V18S	Pre-Fab T Bracket	10	785991-04801			

## **Extension Plate Bracket**

- Improved bracket with bendable stabilizer leg for use on 21/2" and 31/2" metal studs
- Mounts outlet boxes 12" or 18" offset from either a metal stud track or a stud
- When mounted, drywall ring is brought to within 1/3" of drywall every time and will not budge or break out drywall
- Mounts 4" or 411/16" outlet boxes, 11/2" or 21/8" deep
- SV18 provides compliance with Americans with Disabilities Act (ADA) requirements

Extension Plate Bracket					
Cat. No.	Description	Std. Ctn.			
SSF-SV12	Extension plate bracket, 12" height	50			
SSF-SV18	Extension plate bracket, 18" height	50			



#### **Stud-to-Stud Mounting Brackets**

- Constructed of 24-gauge steel
- Pre-measured on center for 16" (SBO16) or 24" (SBO24) stud spacing
- SBO16 accepts three 4" square or two 411/16" boxes (deep or shallow)
- SBO24 accepts five 4" square or four 411/16" boxes (deep or shallow)
- Can be mounted at any height to meet individual project requirements
- Versatile, open design enables mounting of box in any location across horizontal plane between studs
- Device cover (mud ring) mounts to front of bracket to set box in desired location
- Stamped rule on bracket with 1/4", 1/2", and 1" markings



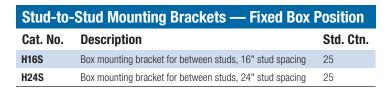


4" square boxes (full capacity) installed

Stud-to-Stud Mounting Brackets						
Cat. No.	Description	Std. Pkg. Quantity	UPC Number			
SB016	16" Stud-to-Stud Horizontal Mounting Bracket	25	78599103893			
SB024	24" Stud-to-Stud Horizontal Mounting Bracket	25	78599103895			

#### Stud-to-Stud Mounting Brackets — Fixed Box Position

- Supports electrical boxes, plaster rings, or low-voltage devices from one bracket
- Accommodates 4" or 411/16" boxes
- Bendable leg serves as a bracket stabilizer
- SB brackets allow box mounting in all four 90° orientations









H24S

#### **Box-to-Stud Mounting Bracket** With Far-Side and Cable Support


#### Three products in one.

The savings can add up, particularly on a large job, when a box bracket, far-side support, and cable support are combined in one product to reduce your labor and inventory costs. It is designed for maximum flexibility with flanges for either left or right stud mount, and compatibility with both 4" and  $4^{11/16}$ " boxes.

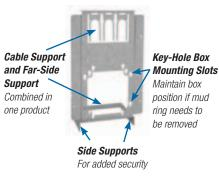
- Built-in cable support secures cable 6" above the box, satisfying NEC<sup>®</sup> code requirements
- Flexible design accommodates both 4" and 411/16" boxes
- Key-hole box mounting slots maintain box position if mud ring needs to be removed
- Provides clear access to knockouts once the box is installed for installation of fittings
- Mounts to either side of the stud

#### Box-to-Stud Mounting Bracket With Far-Side and Cable Support

Cat. No.	Description	Std. Pkg. Quantity
SSF-SH2346-CS	Pre-Fab Box Bracket with Far-Side and Cable Support	50




Can be mounted either left or right of the stud



Clear Access to Knock-Outs and/or Fittings Once box is installed



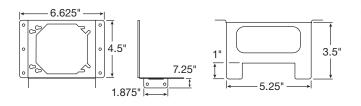
Bottom view of bracket with box installed




Back view of bracket with box, fitting and cable installed

### **Box-to-Stud Mounting Bracket**

- Attaches 4" and 411/16" electrical boxes to metal stud
- Support leg can be attached to stud to eliminate movement of box in wall
- Attaches to metal or wood stud using self-tapping screws and screw gun or nails
- One part mounts boxes for 11/2", 21/2", 31/2", 4", and 6" studs, which means less inventory



#### **Box-to-Stud Mounting Brackets**



	g		
Cat. No.	Description	Std. Pkg. Quantity	UPC Number
SSF-SH2346	Bracket for mounting 4" or 411/16" box to 11/2", 21/2", 31/2", 4", or 6" stud	100	78599120731

### **Dual Box-to-Stud Mounting Bracket**

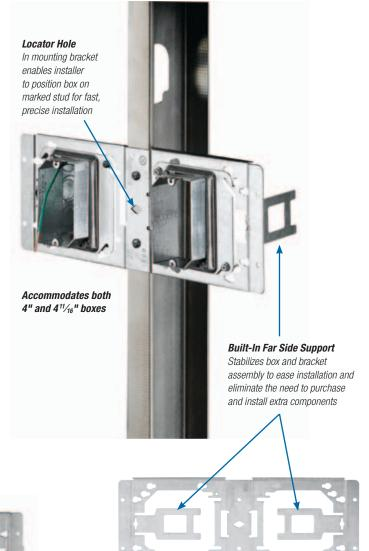
One component replaces two, reducing both material and labor costs.




Power on both sides of the stud




Low voltage on both sides of the stud





the same side of the stud




Dual Box-to-Stud Mounting Bracket						
Cat. No.	Description	Std. Pkg. Quantity	UPC Number			
DBB1	Pre-Fab Dual Box Bracket	50	785991-04625			

(Ų\_)

### **Box Support Covers**

- Combines a box-to-stud mounting bracket with a device cover in one easy-to-use product
- Designed for use with 4" square boxes
- Used with both steel and wood studs
- Cover raised 1/2", 5/8", or 3/4"
- Designed for one or two devices



52CM14-5/8

Box Support Co	vers				
Cat. No.	Raised	No. of Devices	Cu. In. Cap.	Std. Pkg. Quantity	UPC Number
52CM13	1/2"	1	3.0	25	78599102634
52CM14-5/8	5⁄8"	1	4.0	25	78599102635
52CM14	3⁄4"	1	5.0	25	78599102636
52CMD17	1/2"	2	6.3	25	78599102637
52CMD18-5/8	5⁄8"	2	7.3	25	78599102638
52CMD18	3⁄4"	2	9.0	25	78599102639

## **Adjustable Box Brackets**

- Designed for metal studs 16" or 24" on center
- Can also be adjusted for non-standard stud spacing
- Adjustable tabs accommodate 11/2" or 21/8" box depths
- Enables mounting of multiple boxes
- Installs easily-dimples provide a starting point for screws



SSF-SG16A

Adjustable Box Brackets								
Cat. No.	Description	Stud Spacing	Box Depth	Std. Pkg. Quantity	UPC Number			
SSF-SG16A	16" Adjustable Box Bracket	11"–18"	11/2" or 21/8"	50	78599101489			
SSF-SG24A	24" Adjustable Box Bracket	17"–26"	11⁄2" or 21⁄8"	50	78599101490			

 $(\psi_{L})$ 

(ll)

#### **Adjustable Mud Rings**


#### Available in both single- and two-gang.

UL-listed mud rings feature an inner ring that adjusts from 1/2" to 11/2" in depth to accommodate various drywall thicknesses. Marked with a measured rule and equipped with two adjustment screws, the inner ring can be set to the anticipated depth prior to installation and then easily adjusted after drywall installation to accommodate any variation in depth ( $\frac{1}{2}$ " to  $\frac{1}{2}$ ").





Wedge locking blocks Designed to ensure grounding continuity



#### Adjustable Mud Ring Installation/Adjustment Steps:



Loosen... The two adjustment screws located on opposing corners of the mud ring.

Adjust... Inner ring to be flush with wall surface.

Re-tighten... Adjustment screws.

Adjustable Mud Ring					
Cat. No.	Description	Std. Ctn.			
52-C-ADJ	Single-Gang Adjustable Mud Ring, 1/2" to 11/2"	25			
52-C-ADJ2	Two-Gang Adjustable Mud Ring, 1/2" to 11/2"	20			

## **Cable Support Bracket**

# Meets code requirements for supporting and securing installed MC cable.

- Provides a simple means of complying with NEC<sup>®</sup> 330.30 requirements for securing and supporting MC cable
- Quick and easy locking tab snaps through slot to secure cable

CSB1

- Ribs maintain separation of cables
- Durable steel construction retains integrity
- Versatile design-use with Romex or MC cable
- UL listed

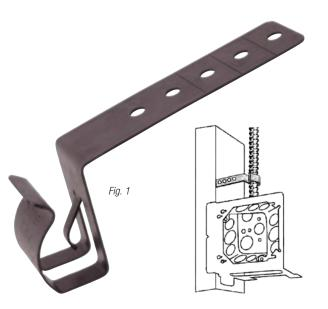


Cable Support Bracket				
Cat. No.	Description	Std. Ctn.		
CSB1	Cable Support Bracket	100		

## Screwed-On Conduit Support

- $\bullet\,$  Supports 1/2" and 3/4" EMT conduit and MC/AC cable
- Works with wood or metal stud
- Preset bend provides alignment with knockouts for 11/2"-deep boxes or 21/8"-deep boxes

Screw-On Conduit Support					
Cat. No.	Fig. No.	Description	Std. Ctn.		
SSF-SS1/2 3/4	1	%" and $%"$ EMT conduit and MC/AC to metal or wood stud. For $1%"$ deep box.	100		
SSF-SS1/2 3/4D		$\ensuremath{\mathscr{U}}$ " and $\ensuremath{\mathscr{U}}$ " EMT conduit and MC/AC to metal or wood stud. For 2 $\ensuremath{\mathscr{U}}$ " deep box.	100		



### Steel City<sup>®</sup> Super Deep 4" Square Wall Boxes

- Increased capacity accommodates large devices in commercial and industrial applications, such as fire alarm systems
- Red-painted version available for quick and easy identification of life-safety electrical systems
- Available with or without integrally mounted support bracket



Super Deep 4" Square Wall Boxes										
Cat. No.	Description	Ears	Brkts.	Each Side KO	Each End KO	Bottom KO	Cu. Inch Capacity	Std. Ctn.		
521911234RD	31/2"-Deep, 4"-Square Red Box	—	—	(4) 1⁄2" & 3⁄4" Combo	(2) 1⁄2" & 3⁄4" Combo	(4) 1⁄2" & 3⁄4" Combo	46	24		
521911234CVRD	31/2"-Deep, 4"-Square Red Box with Side Mounting Bracket	—	CV	(4) ½" & ¾" Combo	(2) ½" & ¾" Combo	(4) ½" & ¾" Combo	46	10		
521911234	31/2"-Deep, 4"-Square Box	—	—	(4) 1⁄2" & 3⁄4" Combo	(2) 1⁄2" & 3⁄4" Combo	(4) 1⁄2" & 3⁄4" Combo	46	24		
521911234CV	31/2"-Deep, 4"-Square Box with Side Mounting Bracket	_	CV	(4) ½" & ¾" Combo	(2) ½" & ¾" Combo	(4) ½" & ¾" Combo	46	10		

#### **Fire Alarm Boxes and Fittings**

#### Easy to identify and install.

Steel City<sup>®</sup> Fire Alarm Boxes and Fittings can meet all of your visual identification requirements for fire alarm systems—and make installation and upgrades faster and easier than ever before. Available in a variety of sizes to accommodate new or old work configurations, these boxes are simple to install with high-quality Thomas & Betts fittings. Plus the bright red finish eliminates time-consuming painting of existing fixtures and provides long-lasting identification in even the harshest environments.



52171-1234RD





,



52151-1234RD



52171-CV-1234RD



52171-EXTOWRD

. Fittin



52171-EXTRD

53171-1234RD

**Fire Alarm Boxes** 

52-C-1RD

	5703							
Cat. No.	Description	Ears	Brkts.	Each Side Conduit	Each End Conduit	Bottom Conduit	Cu. Inch Capacity	Std. Ctn.
52171-1234RD	21/8"-deep 4-square red box	—	—	21⁄2", 11⁄2" & 3⁄4"E	21⁄2", 11⁄2" & 3⁄4"E	31⁄2", 21⁄2" & 3⁄4"E	30.3	50
52151-1234RD	11/2"-deep drawn red box	—	—	21⁄2", 13⁄4"	21⁄2", 13⁄4"	31⁄2", 23⁄4"	21.0	50
72171-1234RD	21/8"-deep 411/16" red box	—	—	31⁄2" & 3⁄4"E	31⁄2" & 3⁄4"E	31⁄2", 21⁄2" & 3⁄4"E	42.0	20
52171-CV-1234RD	21/8"-deep 4-square red box with CV bracket	—	CV	21⁄2", 11⁄2" & 3⁄4"E	21⁄2", 11⁄2" & 3⁄4"E	31⁄2", 21⁄2" & 3⁄4"E	30.3	50
52171-EXTRD	21/8"-deep 4-square red box with ext. ring	—	—	41⁄2", 21⁄2" & 3⁄4"E	41⁄2", 21⁄2" & 3⁄4"E	31⁄2", 21⁄2" & 3⁄4"E	60.6	25
52171-EXTOWRD	21/8"-deep 4-square red box with ext. ring and old work ears	Yes	—	41⁄2", 21⁄2" & 3⁄4"E	41⁄2", 21⁄2" & 3⁄4"E	31⁄2", 21⁄2" & 3⁄4"E	60.6	25
52-C-1RD	Flat 4-square red cover	—	—	—	—	—	—	100
53171-1234RD	21/8"-deep 4-square red extension ring	_	_	21⁄2", 11⁄2" & 3⁄4"E	21⁄2", 11⁄2" & 3⁄4"E	—	30.3	25



Fire Alarm Fittings								
Cat. No.	Description	Std. Ctn.						
TC121A-FA	1/2" Red Steel EMT Set Screw Connector	50						
TC122A-FA	3/4" Red Steel EMT Set Screw Connector	50						
TC123A-FA	1" Red Steel EMT Set Screw Connector	25						
TC721A-FA	1/2" Red Insulated Steel EMT Set Screw Connector	50						
TC722A-FA	3/4" Red Insulated Steel EMT Set Screw Connector	50						
TC723A-FA	1" Red Insulated Steel EMT Set Screw Connector	25						
TK121A-FA	1/2" Red Steel EMT Set Screw Coupling	50						
TK122A-FA	3/4" Red Steel EMT Set Screw Coupling	50						
TK123A-FA	1" Red Steel EMT Set Screw Coupling	25						

("

# eFab Typical Assemblies

## How successful projects are put together

Here are some of our most requested preassembled units. Order as is or customize further using the eFab Configurator.

### Box With Pre-Installed 101/2" Pigtail, **Raised Cover, and Vertical Mounting Bracket**

- 4" square welded box, 11/2" or 21/8" deep
- Pre-installed 101/2" insulated grounding pigtail
- One- or two-device cover, raised 1/2", 5%", or 3/4"
- 12" (SSF-SV12) or 18" (SSF-SV18) vertical mounting bracket
- Save on labor costs by eliminating multiple installation steps





Box With Pro				Cover, and Ve	rtical Mo				
Cat. No.	Box Type Included	Box Depth	Pigtail Included	Box Cover Included	Raised	No. of Devices	Bracket Included	Std. Pkg. Quantity	UPC Number
151-SV12-13	521511234EW	11⁄2"	101⁄2"	52-C-13	1⁄2"	1	SSF-SV12	10	78599102601
151-SV12-1458	521511234EW	11⁄2"	101⁄2"	52-C-14-5/8	5⁄8"	1	SSF-SV12	10	78599102602
151-SV12-14	521511234EW	11⁄2"	101⁄2"	52-C-14	3⁄4"	1	SSF-SV12	10	78599102752
151-SV12-17	521511234EW	11⁄2"	101⁄2"	52-C-17-25	1/2"	2	SSF-SV12	10	78599102754
151-SV12-1858	521511234EW	11⁄2"	101⁄2"	52-C-18-5/8-25	5⁄8"	2	SSF-SV12	10	78599102756
151-SV12-18	521511234EW	11⁄2"	101⁄2"	52-C-18	3⁄4"	2	SSF-SV12	10	78599102604
171-SV12-13	521711234E	21⁄8"	101⁄2"	52-C-13	1⁄2"	1	SSF-SV12	10	78599102589
171-SV12-1458	521711234E	21⁄8"	101⁄2"	52-C-14-5/8	5⁄8"	1	SSF-SV12	10	78599102591
171-SV12-14	521711234E	21⁄8"	101⁄2"	52-C-14	3⁄4"	1	SSF-SV12	10	78599102590
171-SV12-17	521711234E	21⁄8"	101⁄2"	52-C-17-25	1/2"	2	SSF-SV12	10	78599102770
171-SV12-1858	521711234E	21⁄8"	101⁄2"	52-C-18-5/8-25	5⁄8"	2	SSF-SV12	10	78599102774
171-SV12-18	521711234E	21⁄8"	101⁄2"	52-C-18	3⁄4"	2	SSF-SV12	10	78599102772
151-SV18-13	521511234EW	11⁄2"	101⁄2"	52-C-13	1⁄2"	1	SSF-SV18	10	78599102606
151-SV18-1458	521511234EW	11⁄2"	101⁄2"	52-C-14-5/8	5⁄8"	1	SSF-SV18	10	78599102607
151-SV18-14	521511234EW	11⁄2"	101⁄2"	52-C-14	3⁄4"	1	SSF-SV18	10	78599102758
151-SV18-17	521511234EW	11⁄2"	101⁄2"	52-C-17-25	1⁄2"	2	SSF-SV18	10	78599102760
151-SV18-1858	521511234EW	11⁄2"	101⁄2"	52-C-18-5/8-25	5⁄8"	2	SSF-SV18	10	78599102762
151-SV18-18	521511234EW	11⁄2"	101⁄2"	52-C-18	3⁄4"	2	SSF-SV18	10	78599102609
171-SV18-13	521711234E	21⁄8"	101⁄2"	52-C-13	1/2"	1	SSF-SV18	10	78599102593
171-SV18-1458	521711234E	21⁄8"	101⁄2"	52-C-14-5/8	5⁄8"	1	SSF-SV18	10	78599102595
171-SV18-14	521711234E	21⁄8"	101⁄2"	52-C-14	3⁄4"	1	SSF-SV18	10	78599102594
171-SV18-17	521711234E	21⁄8"	101⁄2"	52-C-17-25	1⁄2"	2	SSF-SV18	10	78599102776
171-SV18-1858	521711234E	21⁄8"	101⁄2"	52-C-18-5/8-25	5⁄8"	2	SSF-SV18	10	78599102780
171-SV18-18	521711234E	21⁄8"	101⁄2"	52-C-18	3⁄4"	2	SSF-SV18	10	78599102778

(\L

#### **Box-to-Stud Mounting Bracket** With Far-Side and Cable Support

- Built-in cable support secures cable 6" above the box, satisfying NEC<sup>®</sup> code requirements
- $\bullet$  Flexible design accommodates both 4" and 411/16" boxes
- Key-hole box mounting slots maintain box position if mud ring needs to be removed
- Pre-installed 101/2" insulated grounding pigtails
- One- or two-device cover, raised 1/2", 5%", or 3/4"
- Save on labor costs by eliminating multiple installation steps



									(h)	
Box-to-Stud Mounting Bracket With Far-Side and Cable Support										
Cat. No.	Box Type Included	Box Depth	Pigtail Included	Box Cover Included	Raised	No. of Devices	Bracket Included	Std. Pkg. Quantity	UPC Number	
151-SH2346-13-CS	521511234EW	11⁄2"	101⁄2"	52-C-13	1⁄2"	1	SSF-SH2346-CS	10	78599107178	
151-SH2346-1458-CS	521511234EW	11⁄2"	101⁄2"	52-C-14-5/8	5⁄8"	1	SSF-SH2346-CS	10	78599107179	
151-SH2346-14-CS	521511234EW	11⁄2"	101⁄2"	52-C-14	3⁄4"	1	SSF-SH2346-CS	10	78599107180	
151-SH2346-17-CS	521511234EW	11⁄2"	101⁄2"	52-C-17-25	1⁄2"	2	SSF-SH2346-CS	10	78599107181	
151-SH2346-1858-CS	521511234EW	11⁄2"	101⁄2"	52-C-18-5/8-25	5⁄8"	2	SSF-SH2346-CS	10	78599107182	
151-SH2346-18-CS	521511234EW	11⁄2"	101⁄2"	52-C-18	3⁄4"	2	SSF-SH2346-CS	10	78599107183	
171-SH2346-13-CS	521711234E	21⁄8"	101⁄2"	52-C-13	1⁄2"	1	SSF-SH2346-CS	10	78599107184	
171-SH2346-1458-CS	521711234E	21⁄8"	101⁄2"	52-C-14-5/8	5⁄8"	1	SSF-SH2346-CS	10	78599107186	
171-SH2346-14-CS	521711234E	21⁄8"	101⁄2"	52-C-14	3⁄4"	1	SSF-SH2346-CS	10	78599107187	
171-SH2346-17-CS	521711234E	21⁄8"	101⁄2"	52-C-17-25	1⁄2"	2	SSF-SH2346-CS	10	78599107188	
171-SH2346-1858-CS	521711234E	21⁄8"	101⁄2"	52-C-18-5/8-25	5⁄8"	2	SSF-SH2346-CS	10	78599107189	
171-SH2346-18-CS	521711234E	21⁄8"	101⁄2"	52-C-18	3⁄4"	2	SSF-SH2346-CS	10	78599107191	

#### Box With Pre-Installed 10½" Pigtail, Raised Cover, and Box-to-Stud Bracket

- 4" square welded box, 11/2" or 21/8" deep
- Pre-installed 101/2" insulated grounding pigtail
- One- or two-device cover, raised 1/2", 5%", or 3/4"
- SSF-SH2346 box-to-stud mounting bracket
- Save on labor costs by eliminating multiple installation steps






Box With Pre-Installed 101/2" Pigtail, Raised Cover, and Box-to-Stud Bracket									
Cat. No.	Box Type Included	Box Depth	Pigtail Included	Box Cover Included	Raised	No. of Devices	Bracket Included	Std. Pkg. Quantity	UPC Number
*151-SH2346-13	521511234EW	11⁄2"	101⁄2"	52-C-13	1⁄2"	1	SSF-SH2346	10	78599102611
*151-SH2346-1458	521511234EW	11⁄2"	101⁄2"	52-C-14-5/8	5⁄8"	1	SSF-SH2346	10	78599102612
*151-SH2346-14	521511234EW	11⁄2"	101⁄2"	52-C-14	3⁄4"	1	SSF-SH2346	10	78599102746
*151-SH2346-17	521511234EW	11⁄2"	101⁄2"	52-C-17-25	1⁄2"	2	SSF-SH2346	10	78599102748
*151-SH2346-1858	521511234EW	11⁄2"	101⁄2"	52-C-18-5/8-25	5⁄8"	2	SSF-SH2346	10	78599102810
*151-SH2346-18	521511234EW	11⁄2"	101⁄2"	52-C-18	3⁄4"	2	SSF-SH2346	10	78599102614
171-SH2346-13	521711234E	21⁄8"	101⁄2"	52-C-13	1⁄2"	1	SSF-SH2346	10	8599102597
171-SH2346-1458	521711234E	21⁄8"	101⁄2"	52-C-14-5/8	5⁄8"	1	SSF-SH2346	10	78599102599
171-SH2346-14	521711234E	21⁄8"	101⁄2"	52-C-14	3⁄4"	1	SSF-SH2346	10	78599102598
171-SH2346-17	521711234E	21⁄8"	101⁄2"	52-C-17-25	1⁄2"	2	SSF-SH2346	10	78599102764
171-SH2346-1858	521711234E	21⁄8"	101⁄2"	52-C-18-5/8-25	5⁄8"	2	SSF-SH2346	10	78599102812
171-SH2346-18	521711234E	21⁄8"	101⁄2"	52-C-18	3⁄4"	2	SSF-SH2346	10	78599102766

\* <sup>3</sup>/<sub>4</sub>" K/O not usable in shallow box.

(4)

# Box With Pre-Installed 10½" Pigtail and Box Support Cover

- 4" square welded box, 11/2" or 21/8" deep
- Pre-installed 101/2" insulated grounding pigtail
- Box support cover combines box-to-stud mounting bracket with device cover
- One- or two-device box support cover, raised 1/2", 5/8", or 3/4"
- Save on labor costs by eliminating multiple installation steps



52171-CM14-5/8


(h)



Box With Pre-Installed 101/2" Pigtail and Box Support Cover									
Cat. No.	Box Type Included	Box Depth	Pigtail Included	Box Cover Included	Raised	No. of Devices	Std. Pkg. Quantity	UPC Number	
52151-CM13	521511234EW	11⁄2"	101⁄2"	52CM13	1⁄2"	1	25	78599102712	
52151-CM14-5/8	521511234EW	11⁄2"	101⁄2"	52CM14-5/8	5⁄8"	1	25	78599102714	
52151-CM14	521511234EW	11⁄2"	101⁄2"	52CM14	3⁄4"	1	25	78599102716	
52151-CMD17	521511234EW	11⁄2"	101⁄2"	52CMD17	1⁄2"	2	25	78599102718	
52151-CMD18-5/8	521511234EW	11⁄2"	101⁄2"	52CMD18-5/8	5⁄8"	2	25	78599102720	
52151-CMD18	521511234EW	11⁄2"	101⁄2"	52CMD18	3⁄4"	2	25	78599102722	
52171-CM13	521711234E	21⁄8"	101⁄2"	52CM13	1⁄2"	1	25	78599102700	
52171-CM14-5/8	521711234E	21⁄8"	101⁄2"	52CM14-5/8	5⁄8"	1	25	78599102702	
52171-CM14	521711234E	21⁄8"	101⁄2"	52CM14	3⁄4"	1	25	78599102704	
52171-CMD17	521711234E	21⁄8"	101⁄2"	52CMD17	1⁄2"	2	25	78599102706	
52171-CMD18-5/8	521711234E	21⁄8"	101⁄2"	52CMD18-5/8	5⁄8"	2	25	78599102708	
52171-CMD18	521711234E	21⁄8"	101⁄2"	52CMD18	3⁄4"	2	25	78599102710	

#### **MS Series Pre-Assemblies**

- 4" square and 411/16" square boxes
- 11/2" deep or 21/8" deep
- Pre-installed 101/2" insulated grounding pigtail
- Available with conduit KOs or clamps for flexible/armored/MC cable
- Save on labor costs by eliminating multiple installation steps



(ll)

MS Series Pre-A	Assemblies						
Cat. No.	Box Type Included	Box Depth	Pigtail Included	Box Cover Included	Raised	No. of Devices	Std. Ctn.
151-MS-13	52151-MS-1/2 3/4	11⁄2"	101⁄2"	52-C-13	1/2"	1	25
151-MS-14	52151-MS-1/2 3/4	11⁄2"	101⁄2"	52-C-14	3⁄4"	1	25
151-MS-1458	52151-MS-1/2 3/4	11⁄2"	101⁄2"	52-C-14-5/8	5⁄8"	1	25
171MS13	52171-MS-1/2 3/4	21⁄8"	101⁄2"	52-C-13	1/2"	1	25
171-MS-14	52171-MS-1/2 3/4	21⁄8"	101⁄2"	52-C-14	3⁄4"	1	25
171-MS-1458	52171-MS-1/2 3/4	21⁄8"	101⁄2"	52-C-14-5/8	5⁄8"	1	25
171MS18	52171-MS-1/2 3/4	21⁄8"	101⁄2"	52-C-18	3⁄4"	2	25
171-MS-18 5/8	52171-MS-1/2 3/4	21⁄8"	101⁄2"	52-C-18-5/8-25	5⁄8"	2	25
171MSX13	52171-MSX	21⁄8"	101⁄2"	52-C-13	1/2"	1	25
171-MSX-14	52171-MSX	21⁄8"	101⁄2"	52-C-14	3⁄4"	1	25
171-MSX-1458	52171-MSX	21⁄8"	101⁄2"	52-C-14-5/8	5⁄8"	1	25
171MSX18	52171-MSX	21⁄8"	101⁄2"	52-C-18	3⁄4"	2	25
171-MSX-18 5/8	52171-MSX	21⁄8"	101⁄2"	52-C-18-5/8-25	5⁄8"	2	25
72171MS14	72171-MS-1/2 3/4	21⁄8"	101⁄2"	72-C-14	3⁄4"	1	25
72171-MS-1458	72171-MS-1/2 3/4	21⁄8"	101⁄2"	72-C-14-5/8	5⁄8"	1	25
72171MS18	72171-MS-1/2 3/4	21⁄8"	101⁄2"	72-C-18	3⁄4"	2	25
72171-MS-18 5/8	72171-MS-1/2 3/4	21⁄8"	101⁄2"	72-C-18-5/8	5⁄8"	2	25
72171MSX14	72171-MS-1/2 3/4	21⁄8"	101⁄2"	72-C-14	3⁄4"	1	25
72171-MSX-1458	72171-MSX	21⁄8"	101⁄2"	72-C-14-5/8	5⁄8"	1	25
72171MSX18	72171-MS-1/2 3/4	21⁄8"	101⁄2"	72-C-18	3⁄4"	2	25
72171-MSX-1858	72171-MS-1/2 3/4	21⁄8"	101⁄2"	72-C-18-5/8	5⁄8"	2	25

## Box With Pre-Installed 101/2" Pigtail

- Popular 4" square boxes and switch boxes
- Pre-installed 101/2" insulated grounding pigtails
- Save on labor costs by eliminating multiple installation steps



(ŲL)

```
521711234EP
```

Box With Pre-In	stalled 10½" Pigtail				Ű
Cat. No.	Box Type Included	Knockouts	Pre-Installed Pigtail	Std. Pkg. Quantity	UPC Number
521511234EWP	52151234EW 4"-sq. x 11⁄2"D Welded Box	Eccentric	101⁄2"	50	78599102588
521511234P	521511234 4"-sq. x 11⁄2"D Drawn Box	1/2" & 3/4"	101⁄2"	50	78599102586
521711234EP	521711234E 4"-sq. x 21⁄8"D Welded Box	1⁄2" & 3⁄4" Eccentric	101⁄2"	50	78599102587
52151XP	52151X 4"-sq. x 1½"D Welded Box	1⁄2" & 3⁄4" Eccentric	101⁄2"	50	78599102724
52151CVNP	52151CVN 4"-sq. x 1½"D Welded Box	1⁄2" & 3⁄4" Eccentric	101⁄2"	25	78599102728
LXWOWP	LXWOW-25 3"H x 2"W x 2½"D Gangable Switch Box	1⁄2"	101⁄2"	25	78599102959
LXVP	LXV-25 3"H x 2"W x 2½"D Gangable Switch Box	1/2"	101⁄2"	25	78599102692
CXWOWP	CXWOW 3"H x 2"W x 3½"D Gangable Switch Box	1/2" & 3/4"	101⁄2"	25	78599102694
CXWVP	CXWV 3"H x 2"W x 3½"D Gangable Switch Box	1/2" & 3/4"	101⁄2"	25	78599102696
СХР	CX 3"H x 2"W x 3½"D Gangable Switch Box	1⁄2" & 3⁄4"	101⁄2"	25	78599102698



**Online. On-site. On time. On the money.** 

tnb.com/SteelCityeFab

## Visit the T&B world of electrical product solutions

Visit our website for more information about Thomas & Betts solutions and our newest products. For a user-friendly catalog and competitive part-number search, application and technical support, and other useful information, go to **tnb.com**.

# Industry codes and specifications

All Thomas & Betts products for use in commercial and institutional facilities meet or exceed applicable industry specifications or codes, which are detailed in the appropriate T&B product literature.



# **Online CAD library**

Thomas & Betts offers free download of two- and three-dimensional CAD models of many of its products in more than 90 native CAD formats at **tnb.com/cadlibrary**.

#### **United States**

Thomas & Betts Corporation Electrical Division Headquarters 8155 T&B Boulevard Memphis, TN 38125 Phone: 901.252.5000 Fax: 901.252.1354 Technical Services: 888.862.3289 Customer Service: 1.800.816.7809 elec custserv@tnb.com

#### Canada

#### **Thomas & Betts Ltd**

700 Thomas Avenue Saint-Jean-sur-Richelieu, Quebec J2X 2M9 Phone: 450.347.5318 Fax: 450.347.1976 mrkt.canada@tnb.com

#### Europe/Middle East/ Africa

#### **Thomas & Betts Europe Centre**

200 Chaussee de Waterloo B-1640 Rhode-St-Genese Belgium Phone: +32.235.98200 europe\_inquiry@tnb.com

#### Asia Pacific

#### Thomas & Betts Adia Pte Ltd

10 Ang Mo Kio Street 65 #06-07 Techpoint Singapore 569059 Phone: +65.6720.8828 Fax: +65.6720.8780 asia\_inquiry@tnb.com

#### Australasia

#### Thomas & Betts Australasia Pty Ltd

Unit D3, Lidcombe Business Park 3-29 Birnie Avenue Lidcombe NSW 2141 Australia Phone: +61 2 8754 2700 Fax: +61 2 8754 2735



American Recovery and Reinvestment Act (ARRA)

Get certification for compliant products online at tnb.com/AARA.

#### Thomas & Betts Corporation

8155 T&B Boulevard Memphis, TN 38125 Phone: 901.252.5000

www.tnb.com





@ 2013 Thomas & Betts Corporation. All rights reserved. NEC and National Electric Code are trademarks of the National Fire Protection Association, Inc. 3/13/6.2M GM-7194