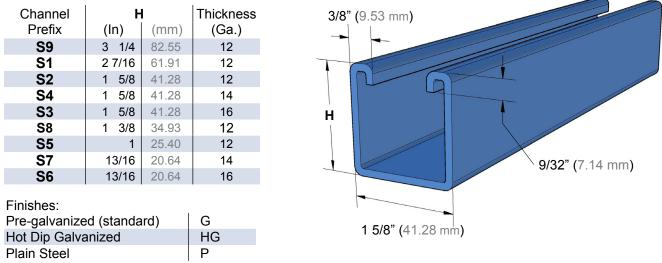
EXPERIENCE - QUALITY - SERVICE		CATALOGUE ∨ WWW.SASCOCAN.COM · ↓ A proud Canadian manufactu	116-742-6140
<u>CONTENTS</u>	<u>INDEX</u>	GENERAL INFO.	CONTACT US

STRUT CHANNEL

Sasco offers an extensive range of sizes, gauges and multiple combinations of strut channels. Each channel incorporates a continuous slot along the full length and inturned edges that allow infinite design possibilities and cost effective installations. Standard lengths are 10 feet (-120) and 20 feet (-240). Custom lengths are also available. Many Sasco Strut Channels are CSA certified for use as electrical raceways when used as outlined on page 33.

SINGLE CHANNEL

<u>STEEL</u>



Add finish and length in inches to Channel Prefix above for Catalogue No. (S2G-120).

Single channel strut can be cut to custom lengths at the factory.

Special coatings (paint, epoxy, PVC) can be supplied to your specification.

Steel Strut Channels are roll formed from 33,000 psi steel.

Engineering data page 39.

<u>ALUMINUM</u>

Catalogue	Н		Thickness	Alloy/Temper
Prefix	(Inches)	(mm)	(Inches)	
S1AL-	2 7/16	61.91	0.081	6063/T5
S2AL-	1 5/8	41.28	0.081	6063/T5
SH2AL-	1 5/8	41.28	0.103	6005A/T5
S6AL-	13/16	20.64	0.070	6063/T5

Aluminum Strut Channels are extruded.

Add <u>length in inches</u> to Catalogue Prefix when ordering (S1AL-<u>120</u>).

Standard lengths are 10 feet (-120) and 20 feet (-240). Single channel strut can be cut to custom lengths at the factory.

STAINLESS STEEL

Catalogue Prefix	H (Inches) (mm)		Thickness (Inches)	Туре	
S2SS4	1	5/8	41.28	0.090	T304
S2SS6	1	5/8	41.28	0.090	T316
S5SS4		1	25.40	0.090	T304
S5SS6		1	25.40	0.090	T316

Strut Channels other than S2 and S5 are available in stainless steel T304 and T316. Consult Sasco for availability.

Single channel strut can be cut to custom lengths at the factory.



WWW.SASCOCAN.COM · 416-742-6140 A proud Canadian manufacturer since 1954

EXPERIENCE · QUALITY · SERVICE

GENERAL INFO.

CONTACT US

STRUT CHANNEL: COMBINATIONS BACK-TO-BACK

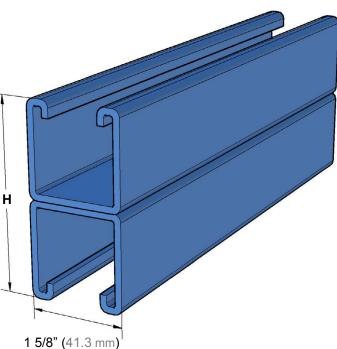
INDEX

STEEL

CONTENTS

Channel	l I	-	Thickness
Prefix	(Inches)	(mm)	(Ga.)
S9BB-	6 1/2	165.10	12
S1BB-	4 7/8	123.83	12
S2BB-	3 1/4	82.55	12
S4BB-	3 1/4	82.55	14
S3BB-	3 1/4	82.55	16
S8BB-	2 3/4	69.85	12
S5BB-	2	50.80	12
S7BB-	1 5/8	41.28	14
S6BB-	1 5/8	41.28	16

Finishes:Pre-galvanized (standard)GHot Dip GalvanizedHGPlain SteelP



Back-to-back Steel Strut Channels are spot welded on approx. 3" centres.

Standard lengths are 10 feet (-120) and 20 feet (-240).

Back-to-back strut can be cut to custom lengths at the factory.

Add finish and length in inches to Channel Prefix above for Catalogue No. (S2BB-G-120).

Special coatings (paint, epoxy, PVC) can be supplied to your specification.

Engineering data page 39.

ALUMINUM

Catalogue	H		Thickness	Alloy/Temper
Prefix	(Inches) (mm)		(Ga.)	
S2BB-AL	3 1/4	82.55	0.081	6063/T5

Back-to-back Aluminum Strut Channel is extruded. Add <u>length in inches</u> to Channel Prefix when ordering (S2BB-AL<u>120</u>).

Standard lengths are 10 feet (-120) and 20 feet (-240). Back-to-back strut can be cut to custom lengths at the factory.

STAINLESS STEEL

Catalogue Prefix	H (Inches) (mm)		Thickness (Ga)	Туре
S2BBSS4	3 1/4	82.55	0.090	T304
S2BBSS6	3 1/4	82.55	0.090	T316
S5BBSS4	2	50.80	0.090	T304
S5BBSS6	2	50.80	0.090	T316

Strut Channels other than S2 and S5 are available in stainless steel T304 and T316. Consult Sasco for availability.

Back-to-back stainless steel channels are spot welded on approximately 3" centres.

Back-to-back strut can be cut to custom lengths at the factory.



WWW.SASCOCAN.COM · 416-742-6140 A proud Canadian manufacturer since 1954

EXPERIENCE · QUALITY · SERVICE

CONTENTS

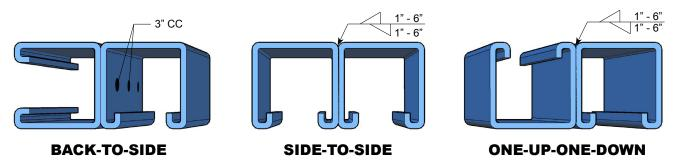
GENERAL INFO.

CONTACT US

STRUT CHANNEL: OTHER COMBINATIONS

OTHER DOUBLE CHANNEL STEEL AND STAINLESS STEEL COMBINATIONS:

INDEX



Back-to-side (**BS-**) combination strut is spot welded on approximately 3" centers. Side-to-side (**SS-**) and one-upone-down (**UN-**) combinations are seam welded on ends and on staggered 6" centres (1" bead).

For part numbers, write Single Channel Prefix (page 1), Combination Code (BS-, SS- or UN-), and add finish and length in inches. Similar to Back-to-Back Catalogue Numbers (S2SS-G-120).

Triple combinations in steel and stainless steel are also available. For more details, contact Sasco.

STRUT CHANNEL: PRE-PUNCHED

STRUT CHANNEL: KNOCK-OUT

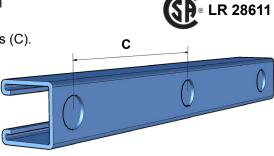
Sasco Knock-Out Channels are CSA certified for use as electrical raceways when used as outlined on page 33.

Knock-outs are 7/8" (22.2 mm) diameter on 6" (152.4 mm) centres (C).

Only available in S2 strut channel.

Standard finish is pre-galvanized (G).

Add suffix **KO6**, <u>finish and length in inches</u> to Channel Prefix for Catalogue Number (S2KO6<u>G-120</u>).



TRAPEZE SUPPORTS

Manufactured to meet your requirements. Specify Strut Channel and length, as well as the slot or hole pattern (see Pre-punched Channel on <u>page 3).</u>







WWW.SASCOCAN.COM · 416-742-6140 A proud Canadian manufacturer since 1954

EXPERIENCE · QUALITY · SERVICE

GENERAL INFO.

CONTACT US

STRUT CHANNEL: PRE-PUNCHED

INDEX

<u>SLOTS</u>

CONTENTS

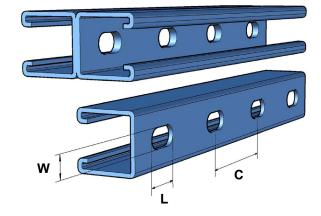
Sasco's Slotted Strut Channels provide adjustment for wall mounting, constructing trapeze supports and other suspension and mounting applications. Available in most single and back to back steel and stainless steel sizes and finishes. Slotted aluminum available in single channel only.

Catalogue	Slot Size			Cen	tres	
Suffix	(V	V)	(L)		(C)	
	(Inches)	(mm)	(Inches)	(mm)	(Inches)	(mm)
SL2	9/16	14.3	1 1/8	28.6	2	50.8
SL4	13/32	10.3	3	76.2	4	101.6
SL6	11/16	17.5	1 1/8	28.6	4	101.6
SL9	9/16	14.3	3	76.2	4	101.6

Standard finish for steel is pre-galvanized (-G). Also available in hot dip galvanized (HG) and in plain steel (P).

For availability of slots in stainless steel (SS), aluminum (AL) and fibreglass (FG), please consult Sasco.

Add suffix above, <u>finish and length in inches</u> to Channel Prefix for catalogue number (S2SL2<u>-G120</u>).

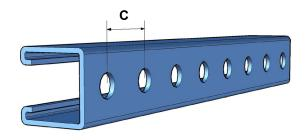


HOLES

Sasco's Pre-Punched Strut Channels facilitate installation of wall mounts, trapeze hangers and other suspension and mounting applications.

Catalogue	Hole Di		Centres (C)		
Suffix	(Inches)	(mm)	(Inches)	(mm)	
H112	9/16	14.3	1 1/2	38.1	

Standard finish for steel is pre-galvanized (-G). Also manufactured in hot dip galvanized (HG), stainless steel (SS) and aluminum (AL). Contact Sasco for availability. Add suffix above, <u>finish</u> and length in inches to Channel Prefix for Catalogue No. (S2H112<u>-G120</u>).







WWW.SASCOCAN.COM · 416-742-6140

EXPERIENCE · QUALITY · SERVICE

CONTENTS

INDEX

GENERAL INFO.

CONTACT US

5

MINI STRUT CHANNEL

Sasco offers a selection of Mini Strut Channels 13/16" wide.

See page 38 for more information and fittings.

STRUT CHANNEL: FIBREGLASS

	ness 3/16
	S2FG S0FG
CatalogueHeightSide Wa ThicknessPrefix(Inches)(mm)(InchessS0BB-FG2 1/457.150.1250S2BB-FG3 1/482.550.1875Available standard in polyester resin (-P) a request in vinylester resin (-V). Consult S	$\frac{3}{16} + \frac{1}{5} + \frac{3}{16} + \frac{7}{8} + \frac{1}{5} + \frac{3}{16} + \frac{7}{14} + \frac{1}{5} + \frac{1}{5} + \frac{1}{14} + \frac{1}{14} + \frac{1}{5} + \frac{1}{14} + \frac{1}$

S2BBFG

is 10 feet (-120). Custom lengths available. Add <u>resin type and length in inches</u> to Catalogue Prefix when ordering (S2FG<u>-P-120</u>).

CLOSURE STRIP

Sasco Closure Strip is designed to snap into the continuous slot of all 1 5/8" wide Srut Channels including steel, stainless steel, aluminum and fibreglass. Due to the design of the self-retaining feature, Sasco Closure Strip can be removed by prying with a tool, such as a screw driver.

Steel Closure Strip is CSA certified for use on electrical raceways when used as outlined on page 33.

Lengths: 10' (3048 mm)



S0BBFG

Finishes: Pre-galvanized part number **S158CS-G** (CSA Certified) Plastic (rigid PVC) part number **S158CSPLAS** (not CSA Certified)



WWW.SASCOCAN.COM · 416-742-6140 A proud Canadian manufacturer since 1954

EXPERIENCE · QUALITY · SERVICE

CONTENTS

GENERAL INFO.

CONTACT US

Nail to form through holes in

Anchor Caps.

STRUT CHANNEL: CONCRETE INSERT - STEEL

Sasco's Concrete Insert Strut Channels installed in reinforced concrete provide a continuous slot for the precise location of cable, conduit, pipe, hanger rods or frames.

INDEX

Install Sasco Concrete Insert Strut Channel across the anticipated area of use to save time and money by eliminating the need to drill and install anchors. Use in walls, floors and ceilings.

All inserts are shipped complete with two Anchor Caps and foam filler. This filler resists the entrance of wet concrete and is easily removed.

Catalogue	Height		Maximum Allowable Point Load*		
Prefix	(Inches)	(mm)	(Lbs/ft)	(kg/m)	
S2CI-	1 5/8	41.3	2000	2975	
S5CI-	1	25.4	1750	2600	

*Based on 3500 psi concrete and a safety factor of 3.

The minimum spacing between point loads is 12". Reduce load by 50% if load is located within 2" of an end.

Standard finish is pre-galvanized (-G)**. Also available in hot dip galvanized (HG)**. **Note: Anchor Caps are electroplated zinc.

Add <u>finish</u> and length in inches to Catalogue Prefix above for Catalogue No. (S2CI-36<u>-G</u>). For lengths less than 10 inches (254 mm), see Spot Inserts below.

SPOT INSERTS

Catalogue	Length		Maximum Allowable Point Load*		
Prefix	(Inches)	(mm)	(Lbs)	(kg)	
S2CI-3-	3	76.2	500	226.8	
S2CI-6-	6	152.4	1000	453.6	
S2CI-9-	9	228.6	1200	544.3	
S5CI-3-	3	76.2	400	181.4	
S5CI-6-	6	152.4	750	340.2	
S5CI-9-	9	228.6	1000	453.6	

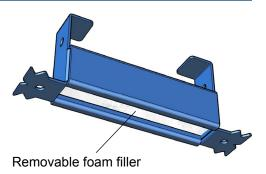
*Based on 3500 psi concrete and a safety factor of 3.

Finishes specified as above (S2CI-6-G).

CONCRETE INSERT ANCHOR CAPS

S2CI-EG for use with S2CI- Concrete Insert Strut Channel.

S5CI-EG for use with S5CI- Concrete Insert Strut Channel.



Insert Clamping Nuts and install rod or fitting.

Remove form.

Remove filler.







WWW.SASCOCAN.COM · 416-742-6140

A proud Canadian manufacturer since 1954

CONTENTS

INDEX

GENERAL INFO.

CONTACT US

PIPE CLAMPS

Sasco's Two-Piece Pipe Clamps provide ease of installation and infinite adjustability along the channel's continuous slot. 20 to 30% more conduits can be mounted in a given area compared to U-bolts, and up to 40% more than with one-hole pipe straps. These Two-Piece Pipe Clamps may be used with all sizes of 1 5/8" wide Sasco Strut Channel.

For Thin Wall Conduit (EMT):

Conduit Size (Inches)	Outside (Inches)	Diameter (mm)	Catalogue Prefix
3/8	0.577	14.66	S38TW
1/2	0.706	17.93	S12TW
3/4	0.922	23.42	S34TW
1	1.163	29.54	S1TW
1 1/4	1.510	38.35	S114TW
1 1/2	1.740	44.20	S112TW
2	2.197	55.80	S2TW

For sizes larger than 2" (50.8 mm), use equivalent Rigid Conduit Pipe Clamp.

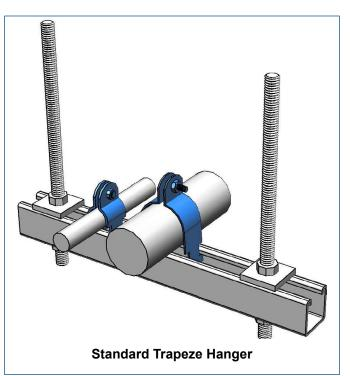
For Rigid Conduit:

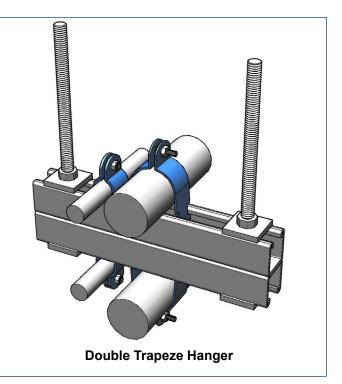
Conduit Size (Inches)	Outside (Inches)	Diameter (mm)	Catalogue Prefix
3/8	0.675	17.15	S38R
1/2	0.840	21.34	S12R
3/4	1.050	26.67	S34R
1	1.315	33.40	S1R
1 1/4	1.660	42.16	S114R
1 1/2	1.900	48.26	S112R
2	2.375	60.33	S2R
2 1/2	2.875	73.03	S212R
3	3.500	88.90	S3R
3 1/2	4.000	101.60	S312R
4	4.500	114.30	S4R
5	5.563	141.29	S5R
6	6.625	168.28	S6R
8	8.625	219.08	S8R
10	10.750	273.05	S10.0R
12	12.750	323.85	S12.0R

Finishes:

Pre-galvanized (standard)	-G
Hot Dip Galvanized	-HG
Stainless Steel Type 316	-SS
Aluminum	-AL
Fibreglass	-FG

Add finish to Catalogue Prefix for Part No. (S38R-SS).







WWW.SASCOCAN.COM · 416-742-6140

A proud Canadian manufacturer since 1954

CONTENTS	INDEX	GENERAL INFO.	CONTACT US

PIPE CLAMPS

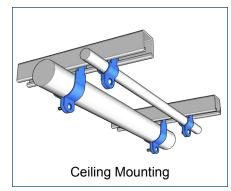
Sasco Outside Diameter Pipe Clamps are typically used for tubing, glass pipe, transite pipe, fibre duct and cable.

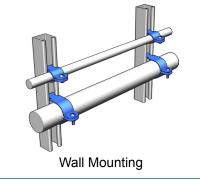
Outside (Inches)	Diameter (mm)	Catalogue Prefix	Outside (Inches)	Diameter (mm)	Catalogue Prefix	Outside (Inches)	Diameter (mm)	Catalogue Prefix
1/4	6.35	S14OD	4 7/8	123.83	S478OD	8 7/8	225.43	S878OD
3/8	9.53	S38OD	5	127.00	S5OD	9	228.60	S9OD
1/2	12.70	S12OD	5 1/8	130.18	S518OD	9 1/8	231.78	S918OD
5/8	15.88	S58OD	5 1/4	133.35	S514OD	9 1/4	234.95	S914OD
3/4	19.05	S34OD	5 3/8	136.53	S538OD	9 3/8	238.13	S938OD
7/8	22.23	S78OD	5 1/2	139.70	S512OD	9 1/2	241.30	S912OD
1	25.40	S10D	5 5/8	142.88	S558OD	9 5/8	244.48	S958OD
1 1/8	28.58	S118OD	5 3/4	146.05	S534OD	9 3/4	247.65	S934OD
1 1/4	31.75	S114OD	5 7/8	149.23	S578OD	9 7/8	250.83	S978OD
1 3/8	34.93	S138OD	6	152.40	S6OD	10	254.00	S10OD
1 1/2	38.10	S112OD	6 1/8	155.58	S618OD	10 1/8	257.18	S1018OD
2	50.80	S2OD	6 1/4	158.75	S614OD	10 1/4	260.35	S1014OD
2 1/8	53.98	S218OD	6 3/8	161.93	S638OD	10 3/8	263.53	S1038OD
2 1/4	57.15	S214OD	6 1/2	165.10	S612OD	10 1/2	266.70	S1012OD
2 1/2	63.50	S212OD	6 3/4	171.45	S634OD	10 5/8	269.88	S1058OD
2 5/8	66.68	S258OD	6 7/8	174.63	S678OD	10 7/8	276.23	S1078OD
2 3/4	69.85	S234OD	7	177.80	S7OD	11	279.40	S110D
3	76.20	S3OD	7 1/8	180.98	S718OD	11 1/8	282.58	S1118OD
3 1/8	79.38	S318OD	7 1/4	184.15	S714OD	11 1/4	285.75	S1114OD
3 1/4	82.55	S314OD	7 3/8	187.33	S738OD	11 3/8	288.93	S1138OD
3 3/8	85.73	S338OD	7 1/2	190.50	S712OD	11 1/2	292.10	S1112OD
3 5/8	92.08	S358OD	7 5/8	193.68	S758OD	11 5/8	295.28	S1158OD
3 3/4	95.25	S334OD	7 3/4	196.85	S734OD	11 3/4	298.45	S1134OD
3 7/8	98.43	S378OD	7 7/8	200.03	S778OD	11 7/8	301.63	S1178OD
4 1/8	104.78	S418OD	8	203.20	S8OD	12	304.80	S12.00D
4 1/4	107.95	S414OD	8 1/8	206.38	S818OD	12 1/8	307.98	S1218OD
4 3/8	111.13	S438OD	8 1/4	209.55	S814OD	12 1/4	311.15	S1214OD
4 5/8	117.48	S458OD	8 3/8	212.73	S838OD	12 3/8	314.33	S1238OD
4 3/4	120.65	S434OD	8 1/2	215.90	S812OD	12 1/2	317.50	S1212OD
			8 3/4	222.25	S834OD	12 5/8	320.68	S1258OD

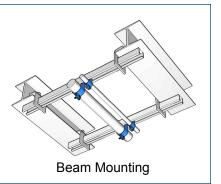
Finishes:	Pre-galvanized (standard) Hot Dip Galvanized	-G -HG
	Stainless Steel Type 316	-SS
	Aluminum	-AL
	Fibreglass	-FG

Larger sizes available upon request.

Add finish to Catalogue Prefix for Part No. (S14OD-SS).









WWW.SASCOCAN.COM · 416-742-6140

A proud Canadian manufacturer since 1954

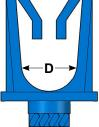
CONTENTS INDEX GENERAL INFO. CONTACT US

PIPE CLAWS

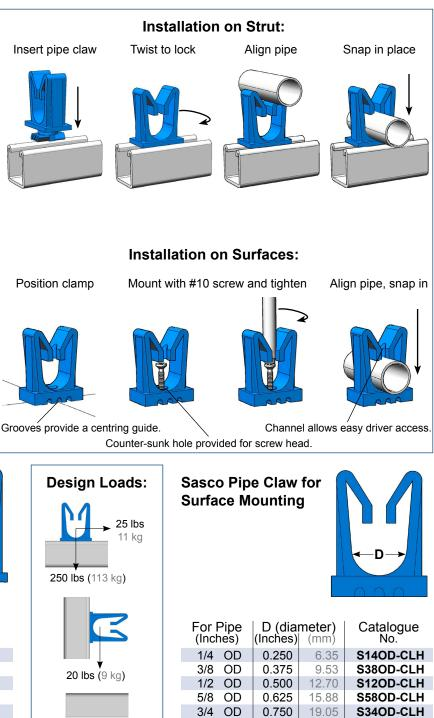
Sasco Pipe Claws are designed to grab on to tube, pipe or hose and hold it in place. The unique one-piece patent pending design allows for quick, simple and easy installation. They will not rust because they are molded from TPE (thermoplastic elastomer).

- Quick, simple and easy snap-in of tube, pipe or hose. No tools required.
- Sure Grip base easily rotates into Strut Channel. No tools required.
- TPE (thermoplastic elastomer) will not corrode, and is non-conducting.
- Temp. range of -46 to 135 °C (-50 to 275 °F).
- Works great for interior and exterior applications.
- Seven sizes of tube, and three sizes of EMT.
- Designed for light duty loads and applications.
- Prevents galvanic corrosion of dissimilar metals.
- An excellent alternative to plain, stainless, hot dip galvanized, pregalvanized steel, or aluminum clamps.

Sasco Pipe Claw for Strut Mounting



For Pipe (Inches)	D (dia (Inches)	meter) (mm)	Catalogue No.
1/4 OD	0.250	6.35	S140D-CL
3/8 OD	0.375	9.53	S38OD-CL
1/2 OD	0.500	12.70	S12OD-CL
5/8 OD	0.625	15.88	S58OD-CL
3/4 OD	0.750	19.05	S34OD-CL
7/8 OD	0.875	22.23	S78OD-CL
1 1/8 OD	1.125	28.58	S1180D-CL
1/2 EMT	0.706	17.93	S12TW-CL
3/4 EMT	0.922	23.42	S34TW-CL
1 EMT	1.163	29.54	S1TW-CL



50 lbs (23 kg)

1/1 0	0.200	0.00	
3/8 O	D 0.375	9.53	S38OD-CLH
1/2 O	D 0.500	12.70	S12OD-CLH
5/8 O	D 0.625	15.88	S58OD-CLH
3/4 O	D 0.750	19.05	S34OD-CLH
7/8 O	D 0.875	22.23	S78OD-CLH
1 1/8 O	D 1.125	28.58	S1180D-CLH
1/2 EN	/IT 0.706	17.93	S12TW-CLH
3/4 EN	/IT 0.922	23.42	S34TW-CLH
1 EN	/IT 1.163	29.54	S1TW-CLH



WWW.SASCOCAN.COM · 416-742-6140 A proud Canadian manufacturer since 1954

EXPERIENCE · QUALITY · SERVICE

CONTENTS

INDEX

GENERAL INFO.

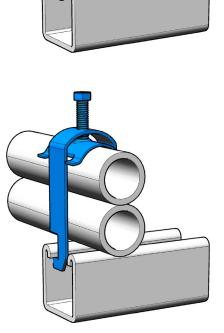
CONTACT US

ONE-PIECE CABLE CLAMPS

Sasco One-Piece Cable Clamps secure conduit and cables to both 1 5/8" wide Sasco Strut Channels, and ventilated or ladder cable tray. One-piece construction facilitates fast installation and a range of adjustment allows one cable clamp size to accommodate a range of cable sizes.

Catalogue Prefix	Outside Range			Conduit Max (In)	EMT Conduit (In)
S055	0.050 -	0.625	-	-	3/8
S081	0.310 -	0.875	3/8	1/2	3/8 - 1/2
S125	0.750 -	1.313	1/2	3/4	3/4 - 1
S135	0.850 -	1.375	3/4	1	3/4 - 1
S175	1.250 -	1.875	1	1 1/4	1 1/4 - 1 1/2
S225	1.750 -	2.250	1 1/2	1 1/2	2
S275	2.250 -	2.875	2	2 1/2	-
S325	2.750 -	3.250	2 1/2	2 1/2	-
S375	3.250 -	3.813	3	3	-
S425	3.750 -	4.500	3 1/2	4	-
S475	4.250 -	4.938	4	4	-

Clamps for Single Cables or Conduits:



Clamps for Two Cables or Conduits:

Available in the above listed sizes. Add suffix D to the Catalogue Prefix for the matching outside diameter in the table (S125<u>D</u>).

Clamps for Three Cables or Conduits:

Available in the above listed sizes. Add suffix **T** to the Catalogue Prefix for the matching outside diameter in the table $(S125\underline{T})$.

Finishes:	
Pre-galvanized (standard)	-G
Aluminum	-AL -SS
Stainless Steel Type 316	-SS
Add finish to Catalogue Prefix for Part No	. (S125T <u>-SS</u>).

To protect cables on the bearing surface of the strut channel or tray, Counter Beds are available. For the Catalogue Number, add the suffix **BED** to the required Cable Clamp Catalogue Prefix (S125<u>BED</u>).



