2.94 in (75 mm)



Shown actual size: Skylark dimmer and 1-gang Claro wallplate in White (WH).

Product family features

- Rocker switch returns light to your favorite light level
- Slide up to brighten, down to dim (adjust light to suit any activity)
- · eco-dim_® model available
- 1000W preset dimmers have voltage compensation which maintains stable light levels, despite line voltage variations
- · 100% factory tested
- Coordinating Claro® and Stainless Steel wallplates only available separately
- Custom engraving available for wallplates, see pg. 155

Control types

Single-pole (one location)

a-way or 4-way (two or more locations)

Direct load type compatibility

- ▼ Magnetic low-voltage lighting
- ☐ Electronic low-voltage lighting
- □ Fluorescent lighting
- LED lighting
- Dimmable compact fluorescent
- Ceiling fans
- ★ Ceiling fan/lights

Load type requiring load interface

Neon/cold cathode lighting

Lighting load interfaces may be applicable for some additional load type, voltage and capacity combinations.

For additional information, see pg. 174.

Available finishes

Use **BOLD** color code in model number (Example: S-600P-**GR**) Gloss finishes*



^{*}Coordinating wallplates only available separately. For wallplate information, see pg. 160.

Stainless Steel wallplate includes black plastic trim/adapter, visible from side. Match with separate Black (BL) controls.

Dimmers

Slide-to-off dimmers



 Slide up to on/brighten; down to dim/off

Dimmers with on/off switch and locator light



- · Rocker switch turns on/off
- Slide up to brighten; down to dim
- · Includes amber locator light

Dimmers with on/off switch



- · Rocker switch turns on/off
- Slide up to brighten; down to dim
- eco-dim_® model guarantees at least 15% energy savings compared to a standard switch

Skylark_® dimmers and fan controls

Fan and fan/light controls

Slide-to-off fan controls



- Slide up to on/increase speed; down to decrease/off
- 3-quiet fan speeds for increased comfort
- For use with only one ceiling paddle fan
- Quiet 3-speed designed to prevent motor hum
- Fully variable model also available

Dual devices

Dual slide-to-off dimmers (two loads)



Dimmers (left/right)

 Slide up to on/brighten; down to dim/off

Slide-to-off fan controls with on/off light switch



Fan control (top)

- Slide up to on/increase fan speed; down to decrease fan speed/off
- 3-quiet fan speeds for increased comfort
- For use with only one ceiling paddle fan
- Quiet 3-speed designed to prevent motor hum

Switch (bottom)

· Rocker switch turns light on/off

Dual slide-to-off fan control and dimmer



Fan control (left)

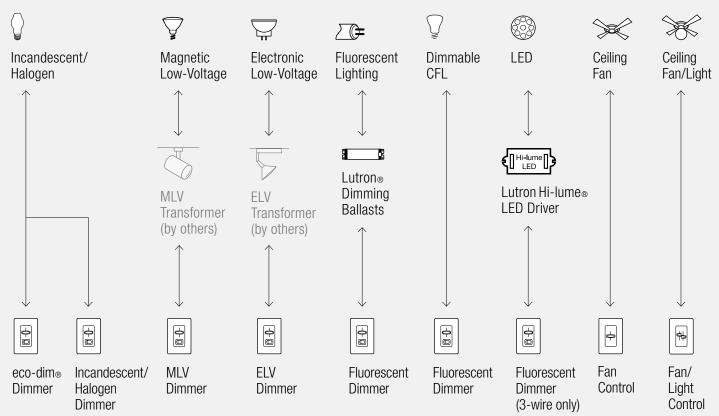
- Slide up to on/increase speed; down to decrease/off
- 3-quiet fan speeds for increased comfort
- Quiet 3-speed designed to prevent motor hum
- Fully variable available for use with multiple paddle or exhaust fans

Dimmer (right)

 Slide up to on/brighten; down to dim/off

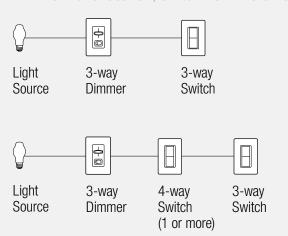
Connections overview

Load connections*



Control types (for 2 or more locations)

Dim from one location, switch from the others



For more information on ballasts, visit **www.lutron.com/ballasts**. For more information on LED drivers, visit **www.lutron.com/LED**.

*For illustration purposes only. Consult model number pages for specific voltage and capacity information.

Dimmer model numbers

Dimmers with on/off switch

| Single-pole | S-600P- <u>CC</u> ³ |
|-------------|---------------------------------------|
| 120V 600W | |
| Single-pole | S-10P- <u>CC</u> 3 |
| 120V 1000W | |
| 3-way | S-603P- <u>CC</u> ³ |
| 120V 600W | |
| 3-way | S-103P- <u>CC</u> 3 |
| 120V 1000W | |
| | |

eco-dime dimmer with on/off switch

| 3-way/single-pole | S-603PG- EE 2 |
|-------------------|----------------------|
| 120V 600W | |

eco-dim model guarantees at least 15% energy savings compared to a standard switch.

Dimmers with on/off switch and locator light

| Single-pole | S-600PNL- <u>CC</u> 3 |
|-------------|------------------------------|
| 120V 600W | |
| Single-pole | S-10PNL- <u>CC</u> 3 |
| 120V 1000W | |
| 3-way | S-603PNL- <u>CC</u> 3 |
| 120V 600W | |
| 3-way | S-103PNL- <u>CC</u> 3 |
| 120V 1000W | |

Slide-to-off dimmers

| Single-pole | S-600- CC 3 |
|-------------|----------------------------|
| 120V 600W | |
| Single-pole | S-1000- <u>CC</u> ³ |
| 120V 1000W | |

For dual slide-to-off dimmers (two loads), see page 111.

▼ Magnetic low-voltage dimmers

Dimmers with on/off switch

| Single-pole | SLV-600P- CC 3 |
|-------------------|-----------------------|
| 120V 600VA (450W) | |
| 3-way | SLV-603P- CC 3 |
| 120V 600VA (450W) | |

The stated VA (Volt-Ampere) rating includes the magnetic transformer heat losses and the lamp load. The stated W (Watt) rating is the maximum lamp wattage based on assumed 20% transformer loss.

□ Electronic low-voltage dimmers*

Dimmers with on/off switch

| Single-pole | SELV-300P- <u>CC</u> 3 |
|-------------|-----------------------------------|
| 120V 300W | |
| 3-way | SELV-303P- CC ³ |
| 120V 300W | |
| • | |

Certain LED drivers are dimmable using an ELV dimmer, for more information, visit www.lutron.com/LED.

CC³: Gloss color codes, see pg. 105

EE²: Available in White (WH), Ivory (IV), Almond (AL) and Light Almond (LA) (Wallplates not included, order separately, see pg. 160)

All models must be derated if ganged unless otherwise noted, see pg. 170.

*Requires neutral wire connection.

Dimmer model numbers

Z 3-wire fluorescent dimmers*

Dimmers with on/off switch

| Single-pole | SF-10P- <u>CC</u> ³ |
|-------------|--|
| 120V 8A | |
| Single-pole | SF-12P-277- CC 3 |
| 277V 6A | |
| 3-way | SF-103P- <u>CC</u> ³ |
| 120V 8A | |
| 3-way | SF-12P-277-3- <u>CC</u> 3 |
| 277V 6A | |
| | |

For use with Hi-lume®, Hi-lume® Compact SE, Hi-lume® 3D, Eco-10®, EcoSystem® ballasts.

No derating required if ganged.

Adjustable low-end trim.

Dimmers with on/off switch

| Single-pole | SF-10P- CC ³ |
|-------------|--|
| 120V 8A | |
| Single-pole | SF-12P-277- <u>CC</u> 3 |
| 277V 6A | |
| 3-way | SF-103P- <u>CC</u> ³ |
| 120V 8A | |
| 3-way | SF-12P-277-3- <u>CC</u> 3 |
| 277V 6A | |
| | |

For use with Hi-lume LED driver only.

For more information on Hi-lume LED drivers, visit www.lutron.com/HilumeLED.

No derating required if ganged.

Adjustable low-end trim.

☐ Tu-Wire® fluorescent dimmers

Dimmers with on/off switch

| 3-way/single-pole | SFTU-5A3P- <u>CC</u> 3 |
|-------------------------------------|-------------------------------|
| 120V 5A | |
| Also compatible with Advance Mark X | |

ballasts, for further information, visit

www.lutron.com/advance.

For information on use with Universal and OSRAM ballasts, contact Technical Support at 1.800.523.9466.

CC³: Gloss color codes, see pg. 105 (Wallplates not included, order separately, see pg. 160)

For more information on ballasts, visit www.lutron.com/ballasts.

All models must be derated if ganged unless otherwise noted, see pg. 170.

*Requires neutral wire connection.

Fan control model numbers

★ Fan controls

Slide-to-off fan controls—quiet 3-speed

Single-pole SFSQ-F-CC3 120V 1.5A Single-pole SFSQ-F-HO-CC³

120V 2.0A

For use with only one ceiling paddle fan.

SFSQ-F-HO- for use with Hunter Original Series.

Slide-to-off fan control—fully variable

SFS-5E-CC3 Single-pole 120V 5A

For use with multiple ceiling paddle fans or exhaust fans.

Fan/light controls

Fan control—quiet 3-speed and dimmer

Single-pole fan control S2-LFSQ-CC³ 120V 1.5A (left)

120V single-pole dimmer 300W (right)

For use with only one ceiling paddle fan.

Fan control—fully variable and dimmer

Single-pole fan control S2-LF-**CC**3 120V 2.5A (left)

120V single-pole dimmer 300W (right)

For use with multiple ceiling paddle fans.

Fan control/light switch

Fan control—quiet 3-speed and switch

SFSQ-LF-CC³ Single-pole fan control 120V 1.5A (top) 120V single-pole switch 360W (bottom) (incandescent/halogen loads only)

CC³: Gloss color codes, see pg. 105 (Wallplates not included, order separately, see pg. 160)

All models must be derated if ganged unless otherwise noted, see pg. 170.

*Requires neutral wire connection.

Dual device model numbers

√ Incandescent/halogen and Incandescent/halogen dimmers

Dual slide-to-off dimmers (two loads)

Single-pole S2-L-**CC**³
120V 300W light (left)
incandescent/halogen
120V 300W light (right)
incandescent/halogen

Replacement knob model numbers

Knobs

| Single-pole | SK- <u>EE</u> ² |
|---------------|--------------------------|
| Standard knob | |
| Split knobs | contact customer service |

CC³: Gloss color codes, see pg. 105 (Wallplates not included, order separately, see pg. 160)


EE²: Available in White (WH), Ivory (IV), Almond (AL) and Light Almond (LA)

All models must be derated if ganged unless otherwise noted, see pg. 170.

Accessories

Wallplates


4.75 in (121 mm)



Shown actual size: 2-gang Claro® wallplate in White (WH). For more information about Designer wallplates, see pg. 160.

Coordinated electrical devices







For more information about coordinated Designer electrical devices, see pg. 163.

6-port frame