Enclosed Rotary Switch Product Specification Sheets

Table of Contents

Catalog No.	Sheet No.	Catalog No.	Sheet No.
HNF3020CJ	LBR20.1	3LD2264-0TB53-0US2	3LD2.1
HNF3020CJE	LBR20.1	3LD2264-1GP51-0US2	3LD2.1
HNF3030CJ	LBR30.1	3LD2264-1GP53-0US2	3LD2.1
HNF3030CJE	LBR30.1	3LD2264-1TS51-0US2	3LD2.1
HNF3030CX	LBR30.2	3LD2264-1TS53-0US2	3LD2.1
HNF3060CJ	LBR30.1	3LD2264-2TW51-0US2	3LD2.1
HNF3060CJE	LBR30.1	3LD2264-2TW53-0US2	3LD2.1
HNF3060CX	LBR30.2	3LD2565-0TB51-0US2	3LD2.2
HNF3100CJ	LBR30.1	3LD2565-0TB53-0US2	3LD2.2
HNF3100CJE	LBR30.1	3LD2565-1GP51-0US2	3LD2.2
HNF3100CX	LBR30.2	3LD2565-1GP53-0US2	3LD2.2
3LD2064-0TB51-0US2	3LD2.1	3LD2766-0TB51-0US2	3LD2.3
3LD2064-0TB53-0US2	3LD2.1	3LD2766-0TB53-0US2	3LD2.3
3LD2064-1GP51-0US2	3LD2.1	3LD2766-1GP51-0US2	3LD2.3
3LD2064-1GP53-0US2	3LD2.1	3LD2766-1GP53-0US2	3LD2.3
3LD2164-0TB51-0US2	3LD2.1	3LD2866-0TB51-0US2	3LD2.3
3LD2164-0TB53-0US2	3LD2.1	3LD2866-0TB53-0US2	3LD2.3
3LD2164-1GP51-0US2	3LD2.1	3LD2866-1GP51-0US2	3LD2.3
3LD2164-1GP53-0US2	3LD2.1	3LD2866-1GP53-0US2	3LD2.3
3LD2264-0TB51-0US2	3LD2.1		

You can extract pages from this pdf document using the following steps:

- 1. Find the catalog number of the switch required in the index and click on the sheet required.
- 2. From the top of the screen, click on **Document, Pages,** then **Extract.**
- 3. An Extract Pages pop-up block will appear. Select the pages required and click OK. (From will be the front pages, so make To the next page number).
- 4. Click on File at the top of the screen and then Save As.
- 5. Save on your desktop or in another file and rename the document so that you can find it again in the future.
- 6. Close file. If a pop-up box comes up asking if you want to save changes, select NO.

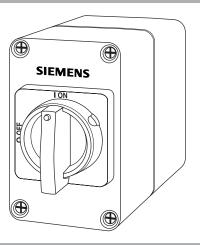
Siemens Energy & Automation, Inc. 3333 Old Milton Parkway Alpharetta, GA 30005

1-800-964-4114

info.sea@siemens.com

Order No. SSSS-ENRSW-1008

©2008 Siemens Energy & Automation, Inc. All Rights Reserved.



20 Amp, Type 12 Industrial and 4/4X Non-metallic Enclosures

Standards and Ratings

- UL and CUL listed under file #E191706
- Meets UL508 for manual motor controllers
- Listed and marked "suitable as motor disconnect"
- Fiberglass reinforced polycarbonate enclosure which is UL and CUL approved as Type 12, 4 and 4X for either indoor or outdoor use ²
- Rated 10,000 AIC at 480V AC max when protected by line side 30A max Class H, K or RK5 fuses
- IEC60947-3 rated and CE marked (Ith 32A)

Rating Ue/V	415V	500V	690V
AC22A le/A	32	32	32
AC23A le/A	32	32	20

Rated for 32A gG fuse and a prospective current of 50K Arms. Enclosures rated IP65.

Features

- Compact, front-mounted design saves space and is easy to mount and wire
- Suitable for use as a group disconnect
- Enclosure can be easily drilled or punched for conduits
- General use, resistance load and ballast lamp ratings of 20A or 100% at 480V AC max

General Information

Catalog Number	Max AC Volts	Description	Shipping Weight (lbs.)
Non-Fusible, T	ype 12 ¹² witl	n Screw Cover and Rotary Handle	
HNF3020CJ	480	3-Pole with Black Handle	1 lb.
HNF3020CJE	480	3 Pole with Red & Yellow Handle	1 lb.

Horsepower Ratings

Catalog	120V AC	240V AC		480V AC	480V AC	
Number	1 Phase	1 Phase	3 Phase	1 Phase	3 Phase	
HNF3020CJ	3/4	2	5	5	10	
HNF3020CJE	3/4	2	5	5	10	

Replacement Parts

Catalog Number	Description	
LBR3025D	Replacement Switch	
LBRH3	Replacement Black Handle	
LBRH4	Replacement Red & Yellow Handle	

Mechanical Lug Wire Range 60/75°C Copper Only

#14 - #10 AWG

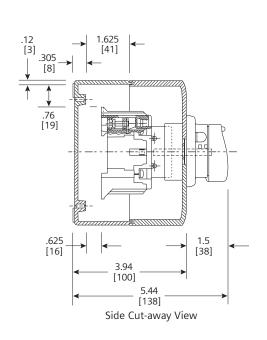
- ¹ Also rated Type 4/4X and UL and CUL approved for both indoor and outdoor use.
- 2 Also UL approved and marked as Type 13.

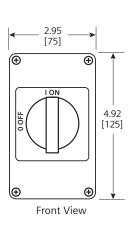
Product Specification Sheet LBR20.1

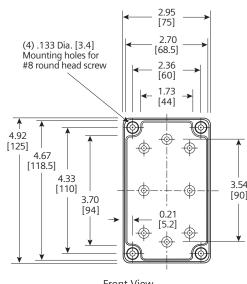
Answers for industry.

Product Specification Sheet #LBR20.1 (page 2 of 2)

Dimension Drawing







Front View Box Back Less Cover and Switch

Note: Conduit entry/exit is recommended in top and bottom box surfaces only. No knockouts in enclosure. Dimensions shown in inches and millimeters []. Dimension shown accurate to ± 1 % inch.

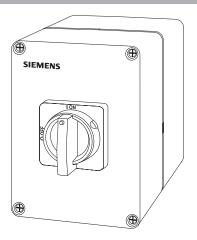
Enclosure Finish - Light Gray

Siemens Energy & Automation, Inc. 3333 Old Milton Parkway Alpharetta, GA 30005

1-800-964-4114

info.sea@siemens.com

©2008 Siemens Energy & Automation, Inc. All Rights Reserved.



30 - 100 Amp, Type 12 Industrial and 4/4X Non-metallic Enclosures

Standards and Ratings

- UL and CUL listed under file #E191706
- Meets UL508 for manual motor controllers
- Listed and marked "suitable as motor disconnect"
- Fiberglass reinforced polycarbonate enclosure which is UL and CUL approved as Type 12, 4 and 4X for either indoor or outdoor use ²
- Rated up to 18kA at 480V max with proper line side fusing (see table on page 2)
- IEC60947-3 rated and CE marked

Features

 Compact design saves space while providing ample wiring gutters

- Suitable for use as a group disconnect
- Enclosure can be easily drilled or punched for conduits
- Ballast lamp (high inductive) rated at 480V max
- Optional auxiliary contact and ground lug kits are easily field installed

Rating Ue/V	415V	500V	690V		
30A (lth 40A)					
AC22A le/A	40	40	40		
AC23A le/A	25	25	25		
60A (Ith 80A)					
AC22A le/A	80	80	80		
AC23A le/A	63	45	40		
100A (Ith 100A)					
AC22A le/A	100	100	80		
AC23A le/A	63	45	40		

Enclosures rated IP65

General Information

	npere ting	Catalog Number	Max AC Volts	Description	Shipping Weight (lbs.)
No	n-Fusible	e, Type 12 ¹² with	Screw Cov	er and Rotary Handle	
3	0	HNF3030CJ	600		2
6	0	HNF3060CJ	600	3-Pole with Black Handle	4
_10	0	HNF3100CJ	480		5
3	0	HNF3030CJE	600		2
6	0	HNF3060CJE	600	3-Pole with Red & Yellow Handle	4
10	0	HNF3100CJE	480		5

Horsepower Ratings

Catalog Number	120V AC 1 Phase	240V AC 1 Phase	3 Phase	480V AC 1 Phase	3 Phase	600V AC 3 Phase
HNF3030CJ HNF3030CJE	2	3	7½	7½	15	20
HNF3060CJ HNF3060CJE	3	10	15	20	40	50
HNF3100CJ HNF3100CJE	5	15	25	30	50	

Accessories

Catalog Number	Description
GSGK60	30-100A Ground Lug Kit ³
LBRA1	30A Auxiliary Contact Kit
	(1 NO – 1 NC)
LBRA2	60-100A Auxiliary Contact Kit
	(1 NO – 1 NC)

Replacement Parts

Catalog Number	Description
LBR3040	30A Replacement Switch
LBR3080	60A Replacement Switch
LBR3100	100A Replacement Switch
LBRH3	Replacement Black Handle
LBRH4	Replacement Red & Yellow Handle

- 1 Also rated Type 4/4X and UL approved for both indoor and outdoor use.
- 2 30–100A switches are also UL approved and marked as Type 13. 60 and 100A switches are also CUL approved as Type 13.
- ³ Ground lug kit has two lugs for #14-4 Cu/Al wire.

Product Specification Sheet LBR30.1

Answers for industry.

Product Specification Sheet #LBR30.1 (page 2 of 2)

Mechanical Lug Wire Ranges 60/75°C Copper Only

Description	Wire Range
30 Amps	(1) #14 - #10 AWG Solid (1) #14 - #10 AWG Solid (1) #14 - #4 AWG Stranded Up to (4) #12 AWG Solid UP to (3) #12 AWG Stranded Up to (6) #14 AWG Stranded Up to (4) #14 AWG Stranded with (1) #10 AWG Stranded
60 & 100 Amps	(1) #14 - #10 AWG Solid (1) #14 - #1 AWG Stranded (2) #6 AWG Stranded Up to (3) #8 AWG Stranded Up to (6) #10 AWG Stranded Up to (6) #12 AWG Solid

IEC Fuse and Withstand Ratings

Ampere Rating	gG Fuse Size	Short Circuit Rating
30	63A	10k Arms
60	100A	10k Arms
100	100A	10k Arms

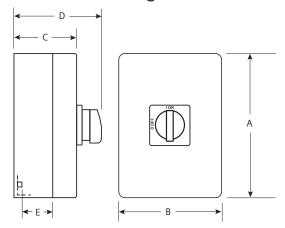
Note: Approved conduit entry/exit surfaces 30 and 100A – Top, bottom, back and all sides 60A – Top, bottom and all sides

UL and CUL Short Circuit Withstand Ratings

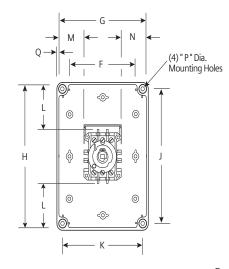
	Short Circuit Withstand Rating and Fuse Class						
	With Line Si	de Fusing		With Load S	With Load Side Fusing 1		
Amp Rating	10 kA at 480V Max	18 kA at 480V Max	10 kA at 600V Max	5 kA at 480V Max	18 kA at 480V Max		
30	H, K & RK5 (100A Max)	J, T & CC	H, K & RK5 (100A Max)	H, K & RK5 (30A Max)	Ferraz Shawmut A50P or lower let-through semiconduc- tor fuses (60A Max)		
60	H, K & RK5	(100A Max)	H, K & RK5 (150A Max)	H, K & RK5	Ferraz Shawmut A50Por lower let-through semiconduc- tor fuses (100A Max)		
100	(150A Max)		_	(60A Max)			

¹ For use as supplemental protection on the load side of the branch circuit over current protective device.

Dimension Drawing



No knockouts in enclosures. Dimensions shown in inches and millimeters (). Dimension shown accurate to $\pm\,1\!\!/\!_{2}$ inch.



Enclosure Finish - Light Gray

Enclosed/Disconnect Switch Dimensions (inches)

Catalog	Dimens	ions													
Number	A	В	С	D	E	F	G	Н	J	K	L	M	N	Р	Q
HNF3030CJ	6.89	4.92	3.94	5.44	1.625	3.54	4.67	6.63	6.30	4.33	2.375	1.312	1.312	.17	.125
HNF3030CJE	6.89	4.92	3.94	5.44	1.625	3.54	4.67	6.63	6.30	4.33	2.375	1.312	1.312	.17	.125
HNF3060CJ	9.46	6.31	4.77	6.27	2.50	4.56	6.06	9.21	8.98	5.12	3.25	.56	2.44	.17	.125
HNF3060CJE	9.46	6.31	4.77	6.27	2.50	4.56	6.06	9.21	8.98	5.12	3.25	.56	2.44	.17	.125
HNF3100CJ	11.77	7.87	5.20	6.70	3.53	4.92	7.40	11.34	11.02	7.09	4.31	4.78	.42	.28	.21
HNF3100CJE	11.77	7.87	5.20	6.70	3.53	4.92	7.40	11.34	11.02	7.09	4.31	4.78	.42	.28	.21

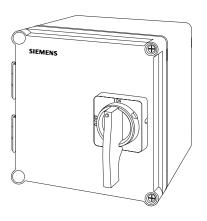
Siemens Energy & Automation, Inc.

3333 Old Milton Parkway Alpharetta, GA 30005

1-800-964-4114 info.sea@siemens.com

www.sea.siemens.com/power

©2008 Siemens Energy & Automation, Inc. All Rights Reserved.



Enclosed Rotary Disconnect Switch 30 - 100 Amp, Type 4/4X Non-metallic Enclosures

Standards and Ratings

- UL and CUL listed under file #E191706
- Meets UL508 for manual motor controllers
- Listed and marked "suitable as motor disconnect"
- Fiberglass reinforced polycarbonate enclosure which is UL approved as Type 12, 4 and 4X for either indoor or outdoor use
- Rated up to 18kA at 480V max with proper line side fusing (see table on page 2)
- IEC60947-3 rated and CE marked

Features

- Compact design saves space while providing ample wiring gutters
- Suitable for use as a group disconnect

- Enclosure can be easily drilled or punched for conduits
- Ballast lamp (high inductive) rated at 480V max
- Optional auxiliary contact and ground lug kits are easily field installed
- Pistol grip handle is provided with a defeatable cover interlock to prevent cover from being opened when switch is ON

Rating Ue/V	415V	500V	690V
30A (Ith 40A)			
AC22A le/A	40	40	40
AC23A le/A	25	25	25
60A (Ith 80A)			
AC22A le/A	80	80	80
AC23A le/A	63	45	40
100A (Ith 100	A)		
AC22A le/A	100	100	80
AC23A le/A	63	45	40

Enclosures rated IP65

General Information

Ampere Rating	Catalog Number	Max AC Volts	Description	Shipping Weight (lbs.)		
Non-Fusible, Type 4/4X ¹ with Hinged Door						
30	HNF3030CX	600	2.0.1 21.01.1.02.1.1	4		
60	HNF3060CX	600	3-Pole with Black Pistol	4		
100	HNF3100CX	480	Grip Handle	5		

Horsepower Ratings

Catalog Number	120V AC 1 Phase	240V AC 1 Phase	3 Phase	480V AC 1 Phase	3 Phase	600V AC 3 Phase
HNF3030CX	2	3	71/2	71/2	15	20
HNF3060CX	3	10	15	20	40	50
HNF3100CX	5	15	25	30	50	_

Accessories

Catalog Number	Description
GSGK60	30-100A Ground Lug Kit ²
LBRA1	30A Auxiliary Contact Kit (1 NO – 1 NC)
LBRA2	60-100 Auxiliary Contact Kit (1 NO – 1 NC)

Replacement Parts

Catalog Number	Description
LBR3040	30A Replacement Switch
LBR3080	60A Replacement Switch
LBR3100	100A Replacement Switch
LBRH9	Replacement Black Pistol Grip Handle

¹ Also rated Type 12 and UL approved for both indoor and outdoor use.

Product Specification Sheet LBR30.2

Answers for industry.

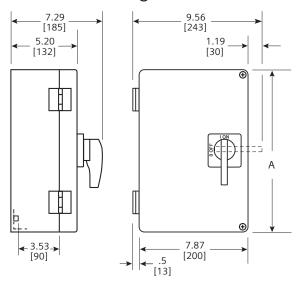
² Ground lug kit has two lugs for #14-4 Cu/Al wire.

Product Specification Sheet #LBR30.2 (page 2 of 2)

Mechanical Lug Wire Ranges 60/75°C Copper Only

Description	Wire Range	Description	Wire Range
30 Amps	(1) #14 - #10 AWG Solid (1) #14 - #10 AWG Solid (1) #14 - #4 AWG Stranded Up to (4) #12 AWG Solid UP to (3) #12 AWG Stranded Up to (6) #14 AWG Stranded Up to (4) #14 AWG Stranded with (1) #10 AWG Stranded	60 & 100 Amps	(1) #14 - #10 AWG Solid (1) #14 - #1 AWG Stranded (2) #6 AWG Stranded Up to (3) #8 AWG Stranded Up to (6) #10 AWG Stranded Up to (6) #12 AWG Solid

Dimension Drawing



No knockouts in enclosures. Dimensions shown in inches and millimeters []. Dimension shown accurate to $\pm\,1\%$ inch.

7.40 [188] F B (4) .28 " [7] Dia. Mounting Holes C 7.09 [180]

Enclosure Finish - Light Gray

Enclosed/Disconnect Switch Dimensions (inches)

Catalog		Di	mensions	5				
Number	A	В	С	D	E	F	G	
HNF3030CX	7.87	4.92	7.44	7.09	2.75	4.90	.50	
HNF3060CX	11.77	4.92	11.34	11.02	4.31	4.78	.42	
HNF3100CX	11.77	4.92	11.34	11.02	4.31	4.78	.42	

IEC Fuse and Withstand Ratings

Ampere Rating	gG Fuse Size	Short Circuit Rating
30	63A	10k Arms
60	100A	10k Arms
100	100A	10k Arms

Note: Approved conduit entry/exit surfaces 60 and 100A - Top, bottom, back and all sides 30A - Top, bottom and all sides

UL and CUL Short Circuit Withstand Ratings

	Short Circuit Withstand Rating and Fuse Class						
	With Line Si	de Fusing		With Load S	ide Fusing ¹		
Amp Rating	10 kA at 480V Max	18 kA at 480V Max	10 kA at 600V Max	5 kA at 480V Max	18 kA at 480V Max		
30	H, K & RK5 (100A Max)	J, T & CC	H, K & RK5 (100A Max)	H, K & RK5 (30A Max)	Ferraz Shawmut A50P or lower let-through semiconduc- tor fuses (60A Max)		
60	H, K & RK5	(100A Max)	H, K & RK5 (150A Max)	H, K & RK5	Ferraz Shawmut A50Por lower let-through		
100	(150A Max)		_	(60A Max)	semiconduc- tor fuses (100A Max)		

¹ For use as supplemental protection on the load side of the branch circuit over current protective device.

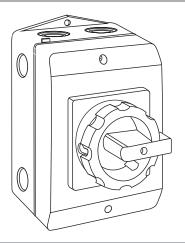
Siemens Energy & Automation, Inc.

3333 Old Milton Parkway Alpharetta, GA 30005

1-800-964-4114 info.sea@siemens.com

www.sea.siemens.com/power

©2008 Siemens Energy & Automation, Inc. All Rights Reserved.



Enclosed Rotary Disconnect Switch Non-Fusible, 16 - 30 Amp, Type 12K Industrial and

4X Non-metallic Enclosures

Standards and Ratings

- UL Listed under file #E47705
- CSA certified under file # 20357C
- Meets UL508 for manual motor controllers
- Enclosure constructed from Makrolon 9425 and UL Listed as Type 1, 4X and 12K for either indoor or outdoor use
- IEC60497-3 rated and CE marked (enclosure IP65 rated)
- Listed and marked suitable as motor disconnect
- Rated 5kA at 600V AC max. when protected by a 3RV motor starter with a FLA rating equal to or less than the switch ampere rating or an RK5 Fuse as follows:

Switch Rating	RK5 Fuse Rating
16A	50A max.
25 & 30A	80A max.

Features

- Compact design saves space while meeting UL wire bending space requirements
- Knockouts provided in top and bottom ends
- Available with factory installed auxiliary contacts
- Factory installed ground bar (except on catalog numbers with 4 NO auxiliary contacts)
- Padlockable in OFF position with up to (3) padlocks with 5/16" max. diameter hasps
- Black or Red and Yellow rotary handles available

General Information and Horsepower Ratings ¹

		Shipping	Horsepower Ratings				
Amp	Catalog	Weight	240V AC		480V AC	600V AC	
Rating	Number	(lbs.)	1 Phase	3 Phase	3 Phase	3 Phase	
3-Pole w	ith Black Rotary Handle ²						
16	3LD2064-0TB51-0US2	1	11/2	3	71/2	10	
25	3LD2164-0TB51-0US2	1	3	71/2	10	15	
30	3LD2264-0TB51-0US2	1	3	10	20	20	
3-Pole w	ith Red & Yellow Rotary Ha	andle ²					
16	3LD2064-0TB53-0US2	1	11/2	3	71/2	10	
25	3LD2164-0TB53-0US2	1	3	71/2	10	15	
30	3LD2264-0TB53-0US2	1	3	10	20	20	
3-Pole w	ith Black Rotary Handle, 1	NO & 1 NC A	Auxiliary Co	ntact ²			
16	3LD2064-1GP51-0US2	1	1½	3	71/2	10	
25	3LD2164-1GP51-0US2	1	3	71/2	10	15	
30	3LD2264-1GP51-0US2	1	3	10	20	20	
3-Pole w	ith Red & Yellow Rotary Ha	andle, 1 NO	& 1 NC Aux	iliary Conta	ct ²		
16	3LD2064-1GP53-0US2	1	11/2	3	71/2	10	
25	3LD2164-1GP53-0US2	1	3	71/2	10	15	
30	3LD2264-1GP53-0US2	1	3	10	20	20	
3-Pole w	ith Black Rotary Handle &	2 NO Auxilia	ry Contacts	2			
30	3LD2264-1TS51-0US2	1	3	10	20	20	
3-Pole w	ith Red & Yellow Rotary Ha	andle & 2 NC	Auxiliary (Contacts ²			
30	3LD2264-1TS53-0US2	1	3	10	20	20	
3-Pole w	ith Black Rotary Handle &	4 NO Auxilia	ry Contacts	3			
30	3LD2264-2TW51-0US2	1	3	10	20	20	
3-Pole w	ith Red & Yellow Rotary Ha	andle & 4 NC	Auxiliary (Contacts ³			
30	3LD2264-2TW53-0US2	1	3	10	20	20	

¹ All switches have screw type covers.

³ Ground bar not available.

Product Specification Sheet #3LD2.1

Answers for industry.

² Factory installed ground bar provided for #14-10 Cu wire.

Product Specification Sheet #3LD2.1 (page 2 of 2)

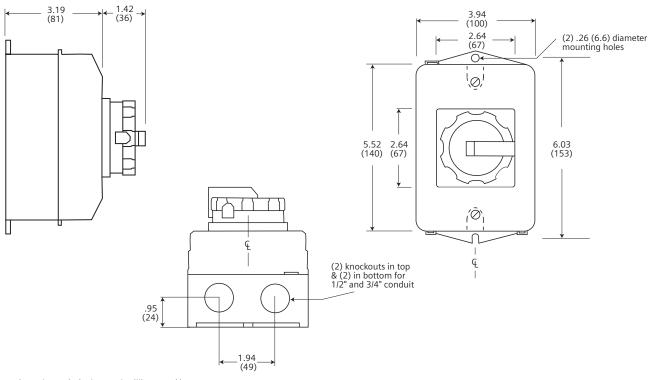
Accessories

Catalog NumberDescription3LD9220-2C16 – 30A Neutral Kit

Line and Load Lug Wire Ranges (60/75°C, Cu only)

Description	Wire Range
16 Amp	#18-10 AWG
25 & 30A	#14-10 AWG

Dimension Drawing



Dimensions shown in inches and millimeters (). Dimension shown accurate to $\pm\, {\it V}_{16}$ inch.

Note: Enclosure Finish – Light Gray

Note: Approved conduit entry/exit surfaces. Top, bottom, back and all sides.

Note: Wire bending space 1 3/4" from inside surface at KO's to line and load lugs (1" from center top & bottom lug to cover mounting post).

IEC Fuse and Withstand Ratings

Ampere Rating	gG Fuse Size	Short Circuit Rating				
3LD2 Screw Cover Switches						
16	20A	5k Arms				
25	25A	10k Arms				
30	50A	10k Arms				

Auxiliary Contact Control Circuit Ratings (wire range #18-12 60/75° C, Cu only)

50 or 60 Hz AC (Contact Rating A600, 10A continuous)							DC (Contact Rating P600, 5A Continuous) Maximum, Make or Break			
120V Make	Break	240V Make	Break	480V Make	Break	600V Make	Break	125V	250V	301-600V
60A	6A	30A	3A	15A	1.5A	12A	1.2A	1.1	.55	0.2

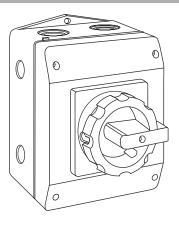
Siemens Energy & Automation, Inc.

3333 Old Milton Parkway Alpharetta, GA 30005

1-800-964-4114 info.sea@siemens.com

www.sea.siemens.com/power

©2008 Siemens Energy & Automation, Inc. All Rights Reserved.



Non-fusible 63 Amp, Type 12K Industrial and 4/4X Non-metallic Enclosures

Standards and Ratings

- UL Listed under file #E47705
- CSA certified under file # 20357C
- Meets UL508 for manual motor controllers
- Enclosure constructed from Makrolon 9425 and UL Listed as Type 1, 4X and 12K for either indoor or outdoor use
- IEC60497-3 rated and CE marked (enclosure IP65 rated)
- Listed and marked suitable as motor disconnect
- Rated 5kA at 600V AC max when protected by a 3RV motor starter with a FLA rating equal to or less than the switch ampere rating or 175A max. RK5 Fuses

Features

- Compact design saves space while meeting UL wire bending space requirements
- Knockouts provided in top and bottom ends
- Available with factory installed auxiliary contacts
- Factory installed ground bar
- Padlockable in OFF position with up to (3) padlocks with 5/16" max. diameter hasps
- Black or Red and Yellow rotary handles available

General Information and Horsepower Ratings ¹

	Shipping	Horsepowe	er Ratings				
Catalog Number	Weight (lbs.)	240V AC 1 Phase	3 Phase	480V AC 3 Phase	600V AC 3 Phase		
th Black Rotary Handle							
3LD2565-0TB51-0US2	3	10	15	40	50		
th Red & Yellow Rotary Ha	ındle						
3LD2565-0TB53-0US2	3	10	15	40	50		
3-Pole with Black Rotary Handle, 1 NO &1 NC Auxiliary Contact							
3LD2565-1GP51-0US2	3	10	15	40	50		
3-Pole with Red & Yellow Rotary Handle, 1 NO &1 NC Auxiliary Contact							
3LD2565-1GP53-0US2	3	10	15	40	50		
	Number th Black Rotary Handle 3LD2565-0TB51-0US2 th Red & Yellow Rotary Ha 3LD2565-0TB53-0US2 th Black Rotary Handle, 1 3LD2565-1GP51-0US2 th Red & Yellow Rotary Ha	Catalog Weight (lbs.) Ith Black Rotary Handle 3LD2565-0TB51-0US2 3 Ith Red & Yellow Rotary Handle 3LD2565-0TB53-0US2 3 Ith Black Rotary Handle, 1 NO &1 NC A 3LD2565-1GP51-0US2 3 Ith Red & Yellow Rotary Handle, 1 NO &1	Catalog Number (lbs.) 240V AC 1 Phase (lbs.) 1 Phase (lbs.) 240V AC	Catalog Number (lbs.) 240V AC 1 Phase 3 Phase th Black Rotary Handle 3LD2565-0TB51-0US2 3 10 15 th Red & Yellow Rotary Handle 3LD2565-0TB53-0US2 3 10 15 th Black Rotary Handle, 1 NO &1 NC Auxiliary Contact 3LD2565-1GP51-0US2 3 10 15 th Red & Yellow Rotary Handle, 1 NO &1 NC Auxiliary Contact 3LD2565-1GP51-0US2 3 10 15 th Red & Yellow Rotary Handle, 1 NO &1 NC Auxiliary Contact	Catalog Number Weight (lbs.) 240V AC 1 Phase 3 Phase 480V AC 3 Phase Ith Black Rotary Handle 3LD2565-0TB51-0US2 3 10 15 40 Ith Red & Yellow Rotary Handle 3LD2565-0TB53-0US2 3 10 15 40 Ith Black Rotary Handle, 1 NO &1 NC Auxiliary Contact 3LD2565-1GP51-0US2 3 10 15 40 Ith Red & Yellow Rotary Handle, 1 NO &1 NC Auxiliary Contact 3 10 15 40		

Accessories

Catalog Number	Description
3LD9250-2CA	63A Neutral Kit

Line and Load Lug Wire Ranges (60/75°C, Cu only)

	 	•		•
Description				Wire Range
63 Amp				#14-6 AWG

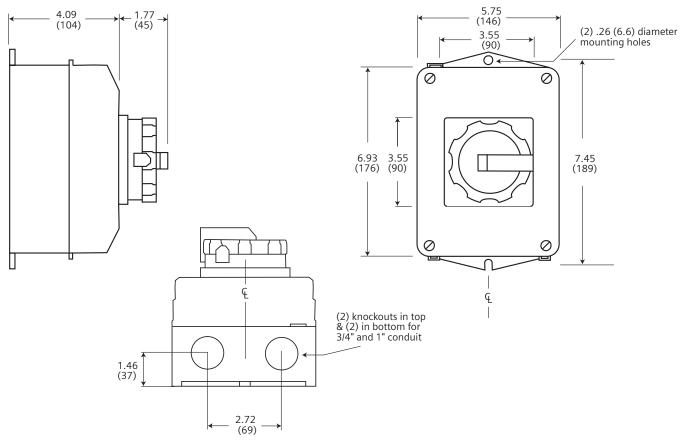
¹ All switches have screw type covers and factory installed ground bars for #14-8 Cu wire.

Product Specification Sheet 3LD2.2

Answers for industry.

Product Specification Sheet #3LD2.2 (page 2 of 2)

Dimension Drawing



Dimensions shown in inches and millimeters (). Dimension shown accurate to $\pm~1/16$ inch.

Note: Approved conduit entry/exit surfaces. Top, bottom, back and all sides. Note: Wire bending space 2 $\frac{1}{2}$ " (top and bottom).

IEC Fuse and Withstand Ratings

Ampere Rating	gG Fuse Size	Short Circuit Rating				
3LD2 Screw Cover Switches						
63	63A	15k Arms				

Auxiliary Contact Control Circuit Ratings (wire range #18-12 60/75° C, Cu only)

50 or 60 Hz AC (Contact Rating A600, 10A continuous)									act Rating P600, , Make or Break	, 5A Continuous
120V Make	Break	240V Make	Break	480V Make	Break	600V Make	Break	125V	250V	301-600V
60A	6A	30A	3A	15A	1.5A	12A	1.2A	1.1	.55	0.2

Siemens Energy & Automation, Inc.

3333 Old Milton Parkway Alpharetta, GA 30005

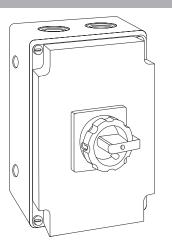
1-800-964-4114 info.sea@siemens.com

www.sea.siemens.com/power

©2008 Siemens Energy & Automation, Inc. All Rights Reserved.

Siemens is a registered trademark of Siemens AG. Product names mentioned may be trademarks or registered trademarks of their respective companies. Specifications are subject to change without notice.

Note: Enclosure Finish - Light Gray



Non-fusible, 100 - 125 Amp, Type 12K Industrial and Type 4X Non-metallic Enclosures

Standards and Ratings

- UL Listed under file #E47705
- CSA certified under file # 20357C
- Meets UL508 for manual motor controllers
- Enclosure constructed from Makrolon 9425 and UL Listed as Type 1, 4X and 12K for either indoor or outdoor use
- IEC60497-3 rated and CE marked (enclosure IP65 rated)
- Listed and marked suitable as motor disconnect
- Rated 10kA at 600V AC max. when protected by a 200A max. amp RK5 Fuse

Features

- Compact design saves space while meeting UL wire bending space requirements
- Knockouts provided in top and bottom ends
- Available with factory installed auxiliary contacts
- Factory installed ground bar
- Padlockable in OFF position with up to (3) padlocks with 5/16" max. diameter hasps
- Black or Red and Yellow rotary handles available

General Information and Horsepower Ratings 1

		Shipping	ing Horsepower Ratings				
Amp Rating	Catalog Number	Weight (lbs.)	240V AC 1 Phase	3 Phase	480V AC 3 Phase	600V AC 3 Phase	
3-Pole, 4	Wire with Black Rotary Ha	ındle					
100	3LD2766-0TB51-0US2	6	_	30	60	75	
125	3LD2866-0TB51-0US2	6	_	40	75	100	
3-Pole, 4	Wire with Red & Yellow Ro	otary Handle					
100	3LD2766-0TB53-0US2	6	_	30	60	75	
125	3LD2866-0TB53-0US2	6	_	40	75	100	
3-Pole, 4	Wire with Black Rotary Ha	ndle, 1 NO 8	1 NC Auxil	iary Contac	t		
100	3LD2766-1GP51-0US2	6	_	30	60	75	
125	3LD2866-1GP51-0US2	6	_	40	75	100	
3-Pole, 4	Wire with Red & Yellow Ro	otary Handle	, 1 NO & 1 N	IC Auxiliary	Contact		
100	3LD2766-1GP53-0US2	6	_	30	60	75	
125	3LD2866-1GP53-0US2	6	_	40	75	100	

Accessories

Description

100-125A Neutral Kit Factory Installed as Standard

Line and Load Lug Wire Ranges (60/75°C, Cu only)

Description	Wire Range	
100-125 Amp	#12-1 AWG	

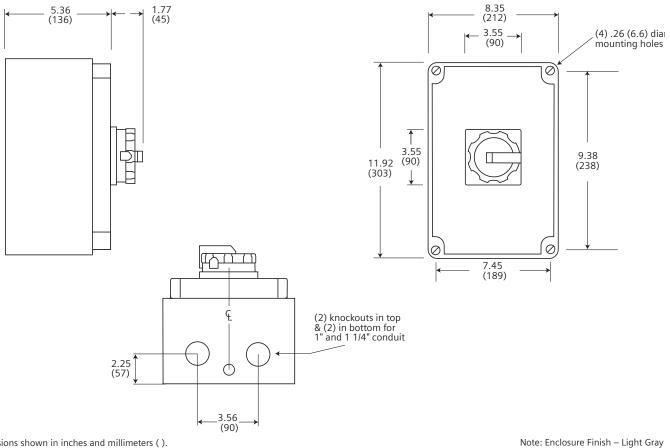
¹ All switches have screw type covers and factory installed ground bars for #12-1 Cu wire and neutral assemblies.

Product Specification Sheet #3LD2.3

Answers for industry.

Product Specification Sheet #3LD2.3 (page 2 of 2)

Dimension Drawing



Dimensions shown in inches and millimeters (). Dimension shown accurate to $\pm~1/16$ inch.

Note: Approved conduit entry/exit surfaces. Top, bottom, back and all sides. Note: Wire bending space $4\,\%''$ (top and bottom).

IEC Fuse and Withstand Ratings

Ampere Rating	gG Fuse Size	Short Circuit Rating				
3LD2 Screw Cover Switches						
100	100A	20k Arms				
125	125A	20k Arms				

Auxiliary Contact Control Circuit Ratings (wire range #18-12 60/75° C, Cu only)

50 or 60 Hz AC (Contact Rating A600, 10A continuous)									DC (Contact Rating P600, 5A Continuous) Maximum, Make or Break		
120V Make	Break	240V Make	Break	480V Make	Break	600V Make	Break	125V	250V	301-600V	
60A	6A	30A	3A	15A	1.5A	12A	1.2A	1.1	.55	0.2	

Siemens Energy & Automation, Inc.

3333 Old Milton Parkway Alpharetta, GA 30005

1-800-964-4114 info.sea@siemens.com

www.sea.siemens.com/power

©2008 Siemens Energy & Automation, Inc. All Rights Reserved.