SIEMENS

Data sheet

5SJ4302-7HG41

CIRCUIT BREAKER 240V 14KA, 3-POLE, C, 2A, D=70MM ACC. TO UL 489

Figure similar

General technical data				
Number of poles		3		
Number of poles / Note		3P		
Tripping characteristic class		С		
Installation environment regarding EMC		Suitable for environment B (immunity to interference not applicable)		
circuit-breaker / Design		5SJ4		
Mechanical service life (switching cycles) / typical		20 000		
Equipment marking / acc. to DIN 40719 extended according to IEC 204-2 / acc. to IEC 750		F		
Overvoltage category		3		
Voltage				
Type of voltage		AC/DC		
Insulation voltage / at AC / Rated value	V	440		
Supply voltage				
Supply voltage / at AC / Rated value	V	400		
Supply voltage frequency / Rated value	Hz	50		
Protection class				

Protection class IP		IP20, with connected conductors, IP 40 in the handle range		
Switching capacity	_	-		
Switching capacity current				
acc. to EN 60898 / Rated value	kA	10		
acc. to IEC 60947-2 / Rated value	kA	15		
	10 (
Dissipation				
Active power loss				
 for rated value of the current / at AC / in hot operating state / per pole 	W	1.8		
Electricity				
rated current In / IEC, DIN/VDE / at 40 Cel	А	2		
Current / at AC / Rated value	А	2		
Main circuit				
Operating voltage				
• minimum	V	24		
• at AC / acc. to UL 489 and CSA C22.2 No. 5-02 / maximum	V	240		
 at DC / 1-channel / acc. to UL 489 and CSA C22.2 No. 5-02 / maximum 	V	60		
 at DC / 2-channel / acc. to UL 489 and CSA C22.2 No. 5-02 / maximum 	V	125		
• at DC / Rated value / maximum	V	60		
Product details				
Product feature / Touch protection		Yes		
Product component				
 Tunnel terminals top 		No		
 Tunnel terminals bottom 		No		
 combined terminal top 		Yes		
 combined terminal bottom 		Yes		
Product property				
 halogen-free 		Yes		
• sealable		Yes		
• silicon-free		Yes		
Product expansion / can be installed / supplementary devices		Yes		
Product function				
Product function				
• Note		Terminal tightening torque for Cu, 60/75°C; 3.5Nm/31lb.in		
 neutral conductor switching 		No		

Short circuit						
Breaking capacity short-circuit current (Icn) / at AC /	kA	14				
acc. to UL 1077 and CSA C22.2 No.235						
umber						
Number of test cycles / for environmental testing /		6				
acc. to IEC 60068-2-30						
connections						
Connectable conductor cross-section / finely						
stranded / with core end processing						
• minimum	mm²	0.75				
• maximum	mm²	25				
Position / of power supply cord		Any				
lechanical Design						
Height	mm	90				
Width	mm	54				
Depth	mm	76				
mounting position		any				
Installation depth	mm	70				
Number of width units		3				
Mounting type		on standard mounting rail				
invironmental conditions						
Degree of pollution		3				
Influence of the surrounding temperature	_	max. 95% humidity				
Vibration resistance		50 m/s² at 25 to 150Hz and 60m/s² at 35Hz (4sec)				
Vibration resistance / acc. to IEC 60068-2-6	_	50 m/s² at 25 to 150Hz and 60m/s² at 35Hz (4sec)				
Ambient temperature						
• minimum	°C	-25				
• maximum	°C	55				
 during storage / minimum 	°C	-40				
 during storage / maximum 	°C	75				
Certificates	_	_	_	_		
Equipment marking						
• acc. to DIN EN 61346-2		F				
• acc. to DIN EN 81346-2		F				
General Product Approval			Declaration of	Test		
Conoral Froduct, approval			Conformity	Certificates		
\frown \frown \land				sonstig		
(\mathbf{U}) (\mathbf{U}) \mathbf{V}_{D}		AL	(

Further information

Information- and Downloadcenter (Catalogs, Brochures,...) http://www.siemens.com/lowvoltage/catalogs

Industry Mall (Online ordering system) https://eb.automation.siemens.com/mall/en/WW/Catalog/Product/5SJ43027HG41

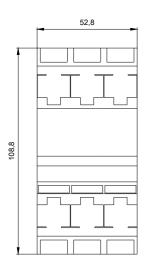
Service&Support (Manuals, Certificates, Characteristics, FAQs,...) http://support.automation.siemens.com/WW/view/en/5SJ43027HG41/all

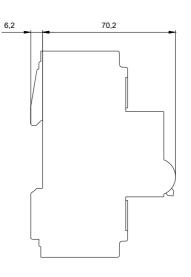
Image database (product images, 2D dimension drawings, 3D models, device circuit diagrams, ...) http://www.automation.siemens.com/bilddb/cax_en.aspx?mlfb=5SJ43027HG41

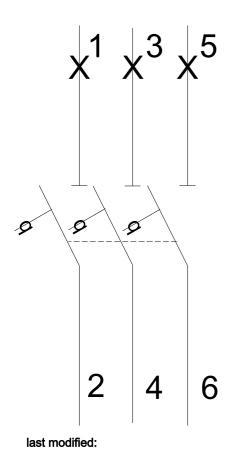
CAx-Online-Generator http://www.siemens.com/cax

Tender specifications

http://ausschreibungstexte.siemens.com/tiplv







21.07.2015