
SIEMENS

Product data sheet



ACTUATOR-/INDICATOR COMPONENT CONTACT BLOCK WITH 1 CONTACT ELEMENT SCREW TERMINAL, 1NO

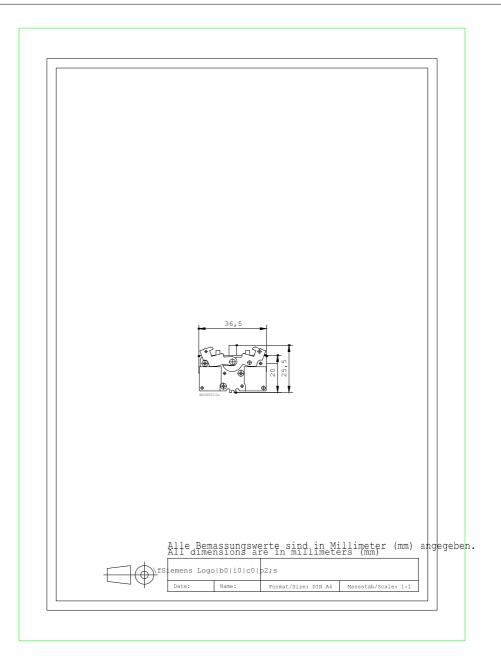
Contact block/ lampholder:				
Product designation		contact block		
Number of NC contacts / for auxiliary contacts		0		
Number of NO contacts / for auxiliary contacts		1		
Number of changeover contacts / for auxiliary contacts		0		
Product function / positive opening		No		
Number of lampholders		0		
Design of the electrical connection		screw-type terminals		
General technical data:				
Degree of pollution		class 3		
Design of the fuse link / for short-circuit protection of the auxiliary switch / with type of assignment 1 / required		gG / Dz 10 A		
Contact reliability		one incorrect switching operation of 100 million switching operations (5 V, 1 mA)		
Thermal current	А	10		
Voltage type / of operating voltage		AC/DC		
Reference code				
according to DIN EN 61346-2		S		
 according to DIN 40719 extended according to IEC 204-2 / according to IEC 750 		S		
Ambient temperature				

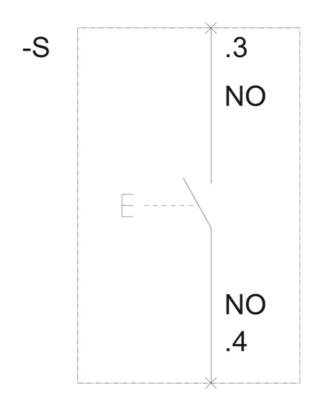
during operating	°C	-25 +70
during storage	°C	-25 +80
protection type IP		
• of the terminal		IP20
• of the enclosure		IP40
Operating voltage / 1 / at 50 Hz / for AC / rated value	V	400
Operating voltage / 1 / at 60 Hz / for AC / rated value	V	300
Operating voltage		
• 1 / for DC / rated value	V	24
• at 50 Hz / at AC / rated value	V	5 400
• at 60 Hz / at AC / rated value	V	5 300
• for DC		
rated value	V	5 230
Operating current		
• at AC-12		
• at 24 V	А	10
• at 48 V	А	10
• at 110 V	А	10
• at 230 V	А	10
• at 400 V	А	10
• at AC-15		
• at 24 V	А	6
• at 48 V	А	6
• at 110 V	А	6
• at 230 V	А	6
• at 400 V	А	3
• at DC-12		
• at 24 V	А	10
• at 48 V	А	5
• at 110 V	А	2.5
• at 230 V	А	1
• at DC-13		
• at 24 V	А	3
• at 48 V	А	1.5
• at 110 V	А	0.7
• at 230 V	А	0.3
Suitability for integration		
pressure selection button		Yes
front element		Yes
suspension switch		Yes

suspension pushbutton		Yes
Insulation voltage / rated value	V	400
Impulse voltage resistance / rated value	kV	4
Tightening torque / for auxiliary contacts / with screw-type terminals	N∙m	0.8
Operating cycles / maximum	1/h	1,000
Electrical operating cycles as operating time / with contactors 3RT1015 to 3RT1026 / typical	_	10,000,000
Mechanical operating cycles as operating time / typical		10,000,000
Product component		
fluorescent materials		No
• diode		No
lamp transformer		No
series resistance		No
Mounting type	_	front mounting
Width	mm	10
Height	mm	36.5
Depth	mm	20
Connections/ terminals:		
Type of the connectable conductor cross-section		
 for auxiliary contacts / solid 		2x (1.0 1.5 mm²)
 for auxiliary contacts / solid / with conductor end processing 		2x (0.5 0.75 mm²)
 for auxiliary contacts / finely stranded / with conductor end processing 		2x (0.5 1.5 mm²)
 for AWG conductors / for auxiliary contacts 		2x (18 14)
Certificates/ approvals:		
General Product Approval	Declaration Conformity	of other
	EG-Konf.	Confirmation Environmental Confirmations
Further information:		
Information- and Downloadcenter (Catalogs, Brochures,) http://www.siemens.com/industrial-controls/catalogs		
Industry Mall (Online ordering system) http://www.siemens.com/industrial-controls/mall		
Cax online generator http://www.siemens.com/cax		

Service&Support (Manuals, Certificates, Characteristics, FAQs,...) http://support.automation.siemens.com/WW/view/en/3SB3400-0B/all







last change:

Apr 21, 2014